









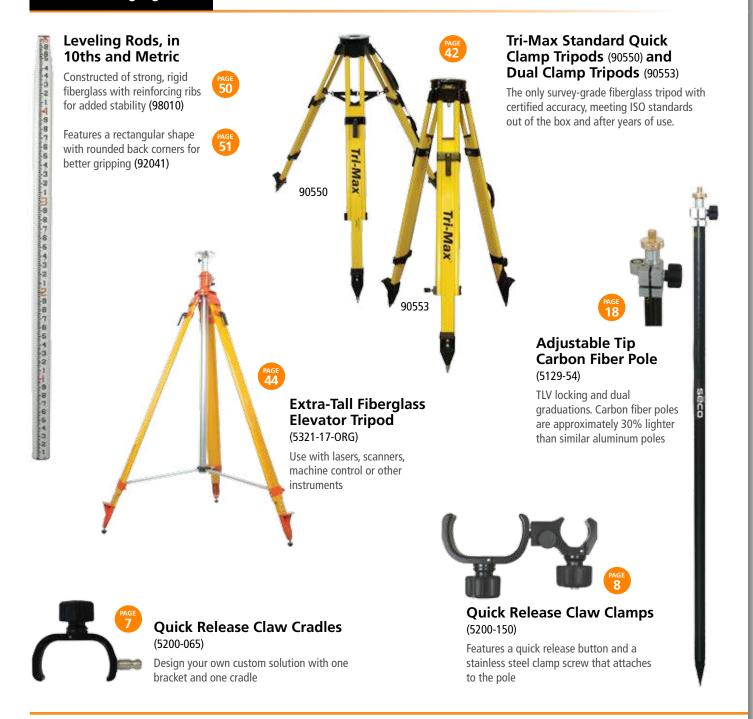








Product Highlights



Note on the Flags: All products are available worldwide. The US flag means that the product is shipped from the US warehouse only. The EU flag means that it can also be shipped from our European warehouse.



Inventory subject to change without notice. Refer to SECO's website at Surveying.com for the latest product information.

EVERYTHING YOU WANTED TO KNOW ABOUT QR CODES, BUT WERE AFRAID TO ASK

Quick Response Codes (QR codes) are a type of two-dimensional, matrix-style barcode. Using a camera and an app installed on a smartphone, iPhone or tablet, QR codes link to a web page designed to provide more information and show pictures or a video. Most smartphones or tablets contain pre-loaded QR code reader apps, and there are free ones available through most device's app stores (examples: Android Market, Apple App Store, etc.).



2019 SECO CATALOG

















Section One	
GNSS Accessories	5-11
Vehicle Accessories	12-13
Vials and Levels	14
Section Two	
Laser Scanner Accessories	15-17
Robotics Accessories	17-18
Specialty Prism Poles	18-19
Prism Poles and Accessories	20-24
Prism Pole Bipods & Tripods	25-26
Section Three	
Prisms and Assemblies	28-33
Sliding Prisms and Surveyors Kits	33-34
Walleye and Mini Prisms	35
Prism Assemblies and Accessories, Adapters	36
Section Four	
GeoDesy Products	37-38
Tribrachs and Adapters	37-36
Traverse Kits	40-41
Tri-Max Tripods	42-43
Instrument Tripod and Accessories	44-47
Costion Five	
Section Five	40.54
Leveling Rods, Accessories and Brackets Magnetic Locators	48-51 51
Measuring Tapes, Rulers, Cases and Gopher Pole	52-53
Stream Gauges and Supplies	54-55
Section Six	
Optical Instruments	56-57
Laser Detectors	58-59
Section Seven	
Bullseye Construction Accessories	60
Column Clamps and Brackets	60-61
ANSI/ISEA Class Safety Utility Vests	62-65
Hydration Backpack, Bags and Cases	66-70
Magnetic Nails	71
Section Eight	
Flagging Dispenser and Marker	71
Miscellaneous Field Accessoriess	72
Brass Survey Marker and Rite in the Rain	73
Makes	7.4.75
Notes	74-75

Index by Part Number

76-78



Why SECO

SECO Manufacturing

For decades, SECO Manufacturing Co., has stayed on the cutting edge of designing and manufacturing tools and accessories for surveying, construction, utilities and other industries that use GPS/GNSS technology.

SECO enjoys a global reputation for innovation and quality because we control each phase of product manufacture. We maintain an on-site manufacturing facility featuring state-of-the-art equipment to make certain that all products are made to meet SECO's strict quality standards. SECO quality is so well recognized worldwide that many key surveying and construction manufacturers ask SECO to produce their own branded accessories. This has developed an important high-end OEM market, respected above the low cost / low quality manufacturers established in Asia. For years, the "Manufacturing by Seco" label has been recognized for quality that has never been surpassed.



The SECO facilities at Redding, CA, were threatened by the 2018 California wildfires. However, we came through and our staff thanks everyone for their support and generosity towards us during our brief shutdown.

SECO product managers are known for coming up with solutions for any kind of field requirement to meet customer needs. SECO products are available through dealers in almost every continent.

Precision manufacturing, quality focus, and skilled workmanship provide consistency to always meet and exceed customers' expectations. SECO's continued goal is to be the best accessories supplier for the surveying and construction markets. This ongoing mission will ensure that investing in SECO brand products will remain the smartest investment for productivity and longevity in the field.

SECO, based in California, USA, with facilities in Redding, Tecate, CA and Mexico, controls all facets of its manufacturing business. SECO's 82,500 square-foot manufacturing plant in Redding houses our company headquarters, customer service team, engineering, research and development, and a complete manufacturing facility. The facilities include anodizing, electrostatic powder-painting, and silk-screening departments, as well as a state-of-the-art machine shop.

In 2013, SECO acquired GeoDesy, a company based in Hungary that is well-known for designing and manufacturing high-end tribrachs to the survey and construction industries.

Rounding out the SECO inventory, we also offer entry-level third-party manufactured products for those customers who do not have the budget or need for long-lasting SECO manufactured products. Contact your SECO representative about all the products found in this catalog, to stock the best combination of products for your accessory needs.







Tripods: GNSS/MC

Standard and Heavy Duty, with telescoping legs









FEATURES & BENEFITS

▶ 5119-00 version offers dual graduations, collapsible center staff with a screw clamp mechanism and includes removable 5/8 x 11 adapter, and an on-board compass

- ▶ Both the 5115-00-XXX series and the 5119 series have a fixed-height, 2-meter center staff that rotates 360° for calibrating the included 8-minute vial
- ► All aluminum hardware is anodized black for long life
- ▶ 5119-10 features large telescoping legs (1.25 to 1.5 inch diameters) feature adjustable handle levers on the leg pivots and a large 6-inch diameter round head which easily holds lasers or robots
- ▶ Both tripods feature extendable electrostatically powder painted legs and include replaceable points

	PART NO.	LOCKING	HEIGHT	COLLAPSES	COLOR	WEIGHS	
ĺ	5115-10-FLY	Screw Clamp	1.5, 1.8, 2 m	55 inches (1.4 m)	Flo Yellow	15.00 lb (6.80 kg)	
	5115-10-YEL	Screw Clamp	1.5, 1.8, 2 m	55 inches (1.4 m)	Yellow	15.00 lb (6.80 kg)	
	5119-10-FLY	Screw Clamp	1.5, 1.8, 2 m	55 inches (1.4 m)	Flo Yellow	20.00 lb (9.07 kg)	
	5119-10-YEL	Screw Clamp	1.5, 1.8, 2 m	55 inches (1.4 m)	Yellow	20.00 lb (9.07 kg)	
	5119-00-FLY	Quick Clamp/Screw Clamp	1.5, 1.8, 2 m	50 inches (1.27 m)	Flo Yellow	15.00 lb (6.80 kg)	
	5119-00-FOR	Quick Clamp/Screw Clamp	1.5, 1.8, 2 m	50 inches (1.27 m)	Flo Orange	15.00 lb (6.80 kg)	
	5119-00-YEL	Quick Clamp/Screw Clamp	1.5, 1.8, 2 m	50 inches (1.27 m)	Yellow	15.00 lb (6.80 kg)	

Network Adapters

Professional Stainless Steel 303 CORS monument adapters







- ▶ Adapters in the 2072-Series have 3.20-in (8.19-cm) diameters and overall heights of 3.036-in (7.71-cm)
- ► Adapters are leveled by three screws with a tilt range +/- 7°
- ▶ Made of 303 SS and brass
- ▶ Includes a removable brass 5/8 x 11 male stud that is adjustable in azimuth and held in location by two set screws
- ▶ The axis height is engraved on the outside of the monuments
- ► Height above the pivot point to stud shoulder is 1.37-in (3.50-cm)
- ► Height below the brass 5/8 stud to shoulder is 0.463-in (1.18-cm



Part No. 2072-30



PART NO.	DESCRIPTION	WEIGHS	
2072-30	1.5-inch pipe with MPT 1-1/2 x 11-1/2 TPI	5.50 lb (2.50 kg)	
2072-31	2-inch pipe with MPT 2 x 11-1/2 TPI	6.60 lb (3.00 kg)	
2072-32	3-inch pipe with MPT 3-1/2 x 8 TPI	6.90 lb (3.10 kg)	
2072-33	Male 5/8 x 11 TPI	6.20 lb (2.80 kg)	
2072-050	40-minute leveling vial	0.30 lb (0.14 kg)	



GNSS ACCESSORIES

Pole Clamp: Ball and Socket Tablet

Virtually unlimited positions on the pole keeps the glare off the collector











5200-35

FEATURES & BENEFITS

- ▶ Pole Clamp locks securely to the pole, no slipping!
- ▶ All ports, connections, and camera are accessible and usable with the bracket attached
- ► Easy "snap in/out" design holds the tablet securely
- ► Compatible with add-on keyboard and extended battery
- ► Made from a single, solid 0.080 inch (2.03 mm) aluminum sheet metal
- ► Features ram ball links which allow many positions



Part No. 5200-35

PART NO.	WORKS WITH	
5200-30	Panasonic FZ-G1/Leica CS35 (Not for Radio Models)	
5200-31	Getac T800	
5200-35	Tesla , Mesa 2, FC 5000, RT3	

Cradles: Claw Ball and Socket

Design your own custom solution with one bracket and one cradle







FEATURES & BENEFITS

- ► These ClawTM clamps are made of durable anodized aluminum
- ► The Claw technology allows maximum tightening without crushing
- ▶ Features a 1-inch ram ball the Ball-and-Socket versions allow the data collector to be in more positions
- ► Use with 5200-201 Ball and Socket Link on page 8



Part No. 5200-16-050



PART NO.	WORKS WITH	ТҮРЕ	
5200-16-050	TSC3, Ranger 3 Series	Claw	
5200-17-050	Mesa/Tesla	Snap in/out	
5200-29-050	Panasonic FZ-M1, B2	Snap in/out	

Pole Clamp: Tablet Quick Release

Secure connection to your survey pole and tablet during field use











5200-33

- ▶ Pole Clamp locks securely to the pole, no slipping!
- ▶ Tilting Feature with three positions, +10, +30 or +50 degrees
- ▶ Quick Release from Pole Clamp for taking photos, etc.
- and also allows Landscape or Portrait orientation of the Display
- ▶ All ports, connections, and camera are accessible and usable with the bracket attached
- ► Easy "snap in/out" design holds the tablet securely
- ► Compatible with add-on keyboard and extended battery
- ► Made from a single, solid 0.080 inch (2.03 mm) aluminum sheet metal, powder-coated black



Part No. 5200-33

PART NO.	MODEL	TABLET SIZE	
5200-32	Panasonic FZ-M1	7 inch (17.78 cm) tablet	
5200-33	Panasonic FZ-G1/Leica CS35	10 inch (25.4 cm) tablet	
5200-42	Panasonic FZ-G1/Leica CS35 with Radio	10 inch (25.4 cm) tablet	



Hands Free Tablet Harnesses

Provide Secure Hands-free Operation During Field Use











5200-95



Note: Tablet not included. Brackets sold separately.



FEATURES & BENEFITS

- When purchased with the correct tablet bracket, each of these harnesses provide reliable hands-free operation
- ▶ Over one shoulder model allows for easy on/off operation (5200-95)
- Two-shoulder model allows for tighter movement and helps reduce fatigue for daylong operation (5200-96)
- ▶ Ball-and-Socket designs allows a tablet to be in

- multiple positions and very easy to adjust
- ▶ Mounts to tablet bracket using standard 1-1/2 inch ram ball connection
- ► Mount is made from a 0.080-inch (2.03-mm) black powder-coated aluminum sheet metal
- ► Weights: 5200-95 1.95 lbs, 5200-96 1.9 lbs
- ▶ Tablet brackets allow all ports, connections, and antenna to be accessible with the bracket attached

APPLICATIONS

- ▶ GNSS/Robotic surveying
- ► Construction Layout
- ▶ Road and highway surveys
- ▶ GIS Surveys



Part No. 5200-95

5200-95 — One Shoulder Tablet Harness 5200-96 — Two Shoulder Tablet Harness 5200-39-052 — Quick Release Bracket Adapter



COMPLETE WITH TABLET BRACKET AND RAM LINK

BRACKET PART NO.	FIT	
5200-29-051	FZ-M1	V.
5200-30-051	FZ-G1/CS35	
5200-31-051	Getac T800	V.S.
5200-35-051	Tesla , Mesa 2/FC 5000/RT3	<u> </u>
5200-37-051	Yuma 2, 7" Rugged Tablet	N.5-
5200-38-051	Kenai, 10" Rugged Tablet	5.5
5200-41-051	FZ-G1 with Radio	% .5-
5200-41	FZ-G1/CS35 with Radio, Ram	

FOR TABLETS THAT HAVE THE QUICK RELEASE BRACKET ATTACHED

BRACKET PART NO.	FIT	
5200-39-051	Yuma 2/Yuma 7	
5200-40-051	Kenai/T-10	
5200-42-051	FZ-G1 With Radio	\

Claw Cradles: Quick Release

Design your own custom solution with one bracket and one cradle





- ▶ The Claw™ is a clamping system featuring an innovative clamping device that keeps your expensive data collecting hardware snug on the pole where it belongs without crushing it
- ▶ The Claw cradles and clamps are made of durable anodized aluminum for years of trouble-free use in the field
- ▶ Quick-Release cradles plug directly in to Quick Release Pole Clamps



Part No. 5200-062



PART NO.	WORKS WITH	
5200-050	TSC2, Ranger 300X, 500X, FC 2500	
5200-058	FC-200, FC-250	
5200-059	Nomad 800-900 Series	
5200-062	Carlson Surveyor, Surveyor +, GIS-1	
5200-064	Geo 6000 Series, Geo 7X	
5200-065	TSC3, Ranger 3 Series	
5200-069	FC236, X7, PS236, PS336	
5200-070	Juno 5 / Juno T41 Series, Slate	
5200-072	Mesa Tesla	
5200-073	Archer 2, Mini2, FC 500	
5200-074	Allegro 2, Surveyor 2	
5200-075	Nautiz X8	
5200-076	Panasonic Toughpads FZ-M1, B2 (Not Claw – "Snap in")	
5200-077	Mesa 2, FC 5000, RT3 (Not Claw – "Snap in")	



GNSS ACCESSORIES

Pole Clamps and Cradles

Design your own custom solution with clamp and cradle







5198-056

FEATURES & BENEFITS

- ▶ Original Open-Style Pole Clamp technology for a complete solution
- ▶ Use a Claw Quick-Release cradle or clamp for a complete solution
- ▶ Made of black anodized aluminum
- ▶ Depressing the quick-release button will allow the Claw Quick-Release cradle or clamp to rotate in to a comfortable position for reading the data collector or controller
- ▶ Features a quick-release button and a stainless steel clamp screw that attaches to the pole
- ▶ Designed for standard poles or rods with a 0.75 to 1.25inch OD



5198-052



5198-153



5200-160



5198-073

PART NO.	OPEN-STYLE CLAMPS	
5198-052	Plain	
5198-054	40-minute Vial	
5198-055	Compass	\
5198-056	Compass and 40-minute Vial	
5198-059	0.15 x 0.92-inch Slot	
5198-152	For 1.5-inch OD Pole	
5198-153	Battery Slot with Quick Release	
PART NO.	BALL-AND-SOCKET CLAMPS (FOR 1.25-INCH OD POLE)	
5200-160	Plain with 1" Ball	
5200-164	With Compass	
5200-165	With 40-minute Vial and Compass	
5200-166	Plain with 1.5" Ball	
PART NO.	CLAW QUICK RELEASE CLAMPS (FOR 1.25-INCH OD POLE)	
5200-150	Plain	
5200-151	With 40-minute Vial	1 .
5200-152	With 20-minute Vial	
5200-154	With Compass	\
5200-155	With 40-minute Vial and Compass	
PART NO.	QUICK RELEASE CRADLES	
5198-073	Nautiz N7, DAP 9800, SDR33, Titan	
5198-081	PDA	
5198-086	Leica RX and Viva CS10/CS15 /CS20	

Ball-and-Socket and Claw Accessories



- ▶ Perfect for creating a custom solution
- ▶ Fits any standard instrument tripod
- ▶ Use with a 5200-201 Ball-and-Socket Link and a Ball-and-Socket Cradle (designed for your data collector) for a complete system



- ▶ Mounts and connects to complete your custom Ball-and-Socket Claw solution
- Includes base and suction cup with 1-inch ball

5199-054 — Suction Cup (temporary mount)



5199-051 — Tripod Mount



- ▶ Use the Ball-and-Socket Link for your custom solution
- ▶ Fits the 1-inch ram ball on cradles and clamps



5200-201 — Ball-and-Socket Link



▶ Mount your data collector or controller to this ball clamp and the handle bars of your ATV



5199-050 — ATV Ball Clamp



- ▶ Pole Clamp with 1-inch (32 mm) Ram Ball
- Fits poles with an outside diameter of 0.75-inches to 1.5-inches



5199-052 — Ram Ball Clamp Mount










Tripod Data Collector Brackets

- ▶ The open clamp attachment allows quick and easy connection to the pole; it connects to 1-to-1.25-inch (25.4 to 31.8-mm) OD poles
- ▶ Brass male 5/8 x 11 captive stud is easily removed for direct attachment of the radio antenna to the bar
- ▶ Includes a non-slip Velcro® cable strap to help manage radio cables
- ▶ Weighs 0.22 lb (0.10 kg)

2133-03 — Antenna Bracket



▶ This bracket rotates for easier access to your collector



5196-13 — Rotating Bracket 5196-13-005 — Adapter





- ▶ Designed to fit precisely on the back of the controller
- ▶ Works with most heavy-duty tripods that feature a connecting bar on the hinge area



Tripod Hook Brackets Designed for

5196-17 — Nomad 5196-18 — TSC3 or Ranger 3

5196-19 — Mesa Tesla

5196-20 — Archer 2

► Holds the Allegro, Archer®, Explorer, Recon® or Jett® •ce





5196-07 — Tilted Bracket



- ▶ Easily holds a laptop computer Measures: 13 x 10.25 in (33 x 26.04 cm)





5196-02 — Laptop Bracket

- ▶ Bracket holds a radio antenna securely to a tripod leg
- ▶ The heavy-duty bracket makes plumbing the antenna easy
- Fits all full-size and heavyduty tripods and uses a 1/2-inch long, 5/8 x 11 male stud to secure the antenna or extension (tripod sold separately)
- ▶ Can be used with the SECO Six Foot Snap-Lock Radio Antenna Pole (5139-02, page 47) or any extension with a male/female 5/8 x 11 connection
- ▶ Weighs 1.55 lb (0.70 kg)



2133-05 — Radio Antenna **Bracket for Tripod**

Two-Piece GNSS Rover Rods

Two-piece is easy to set up and convenient to store and transport



40-minute vial

FEATURES & BENEFITS

- ▶ Lightweight two-piece rover rods come in aluminum or carbon fiber and feature 5/8 x 11 tips (5125-01-YEL features a quick-release adapter) and 40-minute vials
- ▶ Outer graduations options are 10ths/100ths (GT), metric (GM) or Quick Release (QR)
- ▶ 5125-06-YEL and 5128-08 feature a cable management slot measuring 0.625 x 1.6in to hide cables

▶ Order 8162-00-ORG for carrying case



5125-01-YEL

PART NO.	POLE	TIP	CABLE SLOT	OUTER GRADS	LENGTH	WEIGHS	
5125-00-YEL	Aluminum	5/8 x 11	No	10ths/100ths (GT)	2 meters	3.00 lb (1.36 kg)	%
5125-01-YEL	Aluminum	Quick Release	No	None	2 meters	3.00 lb (1.36 kg)	
5125-06-YEL	Aluminum	5/8 x 11	Yes	10ths/100ths (QR)	2 meters	3.00 lb (1.36 kg)	X.
5128-00	Carbon Fiber	5/8 x 11	No	10ths/100ths (GT) or Metric (GM)	2 meters	1.42 lb (0.64 kg)	
5128-08	Carbon Fiber	5/8 x 11	Yes	10ths/100ths (GT, QR)	2 meters	1.42 lb (0.64 kg)	

GNSS ACCESSORIES

Telescopic Carbon Fiber Rover Rods

Carbon fiber rover rods are 30% lighter







▶ Designed so the GNSS surveyor has all the features needed in a single rod

- ▶ The included pin can lock the length of the rod at set points
- ► TLV[™] locking mechanism comes standard
- ► Carbon fiber makes these rods 30% lighter
- ➤ Order 8160-00-ORG for carrying case



5129-50

PART NO.	GRADS	LENGTH	OUTER GRADS	PIN LOCKING	WEIGHS	
5129-50	Dual (10ths/2 mm)	4.48 ft (1.4 m) - 8.14 ft (2.45 m)	10ths/100ths (GT)	1.8 m, 2 m, 2.2 m	2.30 lb (1.05 kg)	
5129-51	Metric/2 mm	4.48 ft (1.4 m) - 8.14 ft (2.45 m)	None	1.8 m, 2 m, 2.2 m	2.30 lb (1.05 kg)	
5129-70	Dual (0.05 ft/cm)	4.69 ft (1.43 m) - 11.7 ft (3.57 m)	None	Every 20 cm	3.30 lb (1.50 kg)	
5129-71	Metric	4.69 ft (1.43 m) - 11.7 ft (3.57 m)	None	Every 20 cm	3.30 lb (1.50 kg)	

Aluminum Pole Series with Locking Pins

5129-70

5129-50







FEATURES & BENEFITS

PN 5512-13-FLY-GM GNSS Model

- Extends to 2.6M
- ▶ 0 Height, graduated in centimeters
- ► Locking pin holes at 1.8M, 2.0M, 2.2M, 2.4M, 2.6M
- ▶ 40' Vial

- ► Weight 3.15lbs (1.43kg) PN 5512-14-FOR-GT Model
- ▶ Extends to 8.5ft
- ▶ 135MM Height, graduated in centimeters and .01ft
- Locking pin holes at 6.5FT, 7.0FT, 7.5FT, 8.0FT, 8.5FT
- ▶ 40′ Vial
- ▶ Weight 3.15lbs (1.43kg)

▶ Both models can easily be converted to different heights by using one of our Quick Change Pole Height Adapters PN 2090-XX — see page 18

5512-13-FLY-GM — GNSS Model 5512-14-FOR-GT — Robotic Model



Snap-Lock Rover Rods

Easy set up









- ▶ Includes a one-piece design and two locking systems for stability
- The snap lock prevents slippage and the compression lock centers
- the telescopic inner pole and maintains straightness
- ► Telescoping rods include standard locking lengths and also have **OPTIONAL** outer graduations in metric (GM), 10ths/100ths (GT) or Quick Release (QR)
- ➤ Your choice of either aluminum or carbon fiber rod includes a 40-minute vial
- ▶ Order 8160-00-ORG for standard case
- ► Order 8151-02-FLY system bag (tripod or bipod)



Part No. 5125-20-FLY

5125-20-FLY Aluminum 10ths/100ths (GT) or Metric (GM) 2 m 2.30 lb (1.05 kg) 5125-20-YEL Aluminum 10ths/100ths (GT) or Metric (GM) 2 m 2.30 lb (1.05 kg) 5125-22-FLY Aluminum 10ths/100ths (GT) 2, 1.8, 1.6 m 2.30 lb (1.05 kg) 5128-20 Carbon Fiber 10ths/100ths (GT), Metric (GM) or (QR) 2 m 1.60 lb (0.73 kg) 5128-22 Carbon Fiber 10ths/100ths (GT) or Metric (GM) 2, 1.8, 1.6 m 1.60 lb (0.73 kg) 5128-24 Carbon Fiber Standard only 1.8, 1.6 m 1.60 lb (0.73 kg)	PART NO.	POLE	OPTIONAL OUTER GRADS	LOCKING LENGTHS	WEIGHS	
5125-22-FLY Aluminum 10ths/100ths (GT) 2, 1.8, 1.6 m 2.30 lb (1.05 kg) 5128-20 Carbon Fiber 10ths/100ths (GT), Metric (GM) or (QR) 2 m 1.60 lb (0.73 kg) 5128-22 Carbon Fiber 10ths/100ths (GT) or Metric (GM) 2, 1.8, 1.6 m 1.60 lb (0.73 kg)	5125-20-FLY	Aluminum	10ths/100ths (GT) or Metric (GM)	2 m	2.30 lb (1.05 kg)	
5128-20 Carbon Fiber 10ths/100ths (GT), Metric (GM) or (QR) 2 m 1.60 lb (0.73 kg) 5128-22 Carbon Fiber 10ths/100ths (GT) or Metric (GM) 2, 1.8, 1.6 m 1.60 lb (0.73 kg)	5125-20-YEL	Aluminum	10ths/100ths (GT) or Metric (GM)	2 m	2.30 lb (1.05 kg)	
5128-22 Carbon Fiber 10ths/100ths (GT) or Metric (GM) 2, 1.8, 1.6 m 1.60 lb (0.73 kg)	5125-22-FLY	Aluminum	10ths/100ths (GT)	2, 1.8, 1.6 m	2.30 lb (1.05 kg)	
	5128-20	Carbon Fiber	10ths/100ths (GT), Metric (GM) or (QR)	2 m	1.60 lb (0.73 kg)	
5128-24 Carbon Fiber Standard only 1.8, 1.6 m 1.60 lb (0.73 kg)	5128-22	Carbon Fiber	10ths/100ths (GT) or Metric (GM)	2, 1.8, 1.6 m	1.60 lb (0.73 kg)	V.,
	5128-24	Carbon Fiber	Standard only	1.8, 1.6 m	1.60 lb (0.73 kg)	



GNSS Accessories and Adapters





- Converts any GNSS receiver or prism with 5/8 x 11 threads to a quick release
- ▶ Anti-rotation quick-release assembly
- ▶ Heavy-duty construction, will hold up to 20 lb (9.00 kg)
- ▶ Short height, only 60 mm (2.5 inches)
- ▶ Constructed of quality stainless steel and aluminum
- ▶ Easy to operate, push button release
- ▶ 5111-04 includes one (1) 5111-04-051. For extras, order separately.
- ▶ Weighs 0.35 lb (0.16 kg)



5111-04 — 60 mm Anti-Rotation Quick Release 5111-04-051 — Male 5/8



- ► Use with GNSS Quick-Release Adapter (5187-00)
- ▶ Made of anodized aluminum or optional Stainless Steel version
- Adapter adds 76.22-mm (.937 inches) to the pole length
- ▶ Weighs 0.14 lb (0.06 kg)



5111-00 — GNSS Quick-Disconnect Adapter 5111-00-SS — GNSS Quick-Disconnect Adapter (Stainless Steel)



- ▶ The 5114-series allows quicker attachment of the GNSS antenna
- ▶ The 5114-10 is an extra-tall mag mount for use when attaching GNSS receivers with downward antennas
- ▶ Both magnets have a 3.5-inch (8.89cm) diameters (5114-050 and 5114-051
- ► Each single has 120 lb. of pull on 1/2" steel plate
- ▶5114-050 or 5114-051 weigh 0.92 lb (0.42 kg)







5114-01 — Quick-Release Triple Mag Mount 5114-02 — 5/8 x 11 Triple Mag Mount 5114-10 — Triple Mag Mount for Trimble R10

5114-050 — 5/8 x 11 Tip 5114-051 — Quick-Release Tip



▶ The Satellite Stick™ XL is composed of six, 1-in (25.4-mm) OD carbon fiber sections

- ► Collapses to 1.23-ft (37.5-cm)
- ▶ Includes carrying bag
- ▶ Weighs 2.40 lb (1.09 kg)



5126-10 — Satellite Stick XL



- ▶ Adapter has male 5/8 x 11 threads
- ▶ Weighs 0.08 lb (0.04 kg)



5113-012 — GNSS Quick-Release Tip



- ▶ Designed to hold on to pipes, flip the switch to release its hold on metal surfaces
- ▶ Holds up to 132.20 lb (60.00 kg)
- ▶ Weighs 2.15 lb (0.98 kg)



5114-052 — Switchable Kelly Magnet Mount

- ▶ Adapter features a female 5/8 x 11 quick release tip
- ▶ Made of anodized aluminum or optional Stainless Steel version
- Adds 23.8-mm (.937 inches) to length of rod
- ▶ Weighs 0.05 lb (0.02 kg)



5187-00 — GNSS Quick-Release Adapter 5187-00-SS — GNSS Quick-Release Adapter (Stainless Steel)



- ▶ All-Terrain Rover Rod "Big Wheel"
- ► Measures 19 x 1-5/8-inch (48.26 cm x 3.81 cm)
- ▶ Rod and Bipod are not included with Wheel
- ▶ Perfect for RTK profiling
- ▶ Weighs 3.80 lb (1.72 kg)



5125-056 — All Terrain Wheel



Add Rover top section: 5125-057-FLY — Aluminum Rod 5128-052 — Carbon Fiber Rod



▶ Constructed from anodized aluminum







2120-00 — Tripod Adapter 3-1/2 x 8 to 5/8 x 11 2130-00 — Tripod Adapter 5/8 x 11 to 3-1/2 x 8 2132-01 — Tripod Adapter 5/8 x 11F to 1/4 x 20M



VEHICLE ACCESSORIES

GNSS Bracket for Truck Door

Expands vertically from 47 to 61 inches











FEATURES & BENEFITS

- ▶ This bracket holds a GNSS pole to the door of your survey truck
- Easy to put on and take off and features a nondamaging mount
- ▶ 5114-20 fits most trucks and SUVs
- ▶ The door opens and closes with the bracket attached to the door
- ▶ Bracket holds all GNSS- and RTK type poles

- Utilizes a safety strap under tension to keep it on the door
- ▶ Brackets are available to hold controller inside the cab
- ▶ Designed for off-road use
- ▶ Both products available in colors FLY, FOR, YEL
- ▶ Weighs 6.20 lb (2.80 kg)



Part No. 5114-20-FOR





В

5114-20-051 3-inch Extension Kit for Dodge and other truck models

5114-20-050 Topo Shoe Adapter

DOOR FIT DIMENSIONS

DIMENSION	5114-20-XXX	5114-20-XXX W/ 5114-20-051 EXTENSION KIT	5114-21-XXX
А	4′-11″ (59″)	5′-3″ (63″)	4′-11″ (59″)
В	3′-10″ (46″)	4′-2″ (50″)	3′-10″ (46″)
C	6-3/8"	8-3/4"	7"
D	4-1/2"	6-1/2"	5″

DIMENSION TOLERANCE +/- 1/4"

5114-20-XXX — GNSS Bracket for Truck 5114-21-XXX — Ford F-150 2015 & 2016 models





UTV Roll Cage Transporter for GNSS Rods

Easy set-up or disassembly in 10 minutes or less







Part No. 5114-40-01

FEATURES & BENEFITS

- ► The RUXWORKS GNSS Rod Transporter[™] fits all popular UTVs
- ➤ Mounts easily to either side and installs in 10 minutes or less
- ▶ The UTV bracket has up to 30° of tilt to set your rover rod plumb
- ▶ The pole clamp section is 63-in (160-cm) long and disassembles quickly from the UTV bracket with two quick release pins or two bolts
- ► The UTV bracket can stay permanently attached to the UTV

▶ Includes a rod clamp that

fits all popular rover rods and poles with points and/ or topo shoes up to a 2-1/2inch (6.35-cm) diameter and has a secure, non-marring quick release design

PART NO.	FITS	WEIGHS	
5114-40-01	Tubular Roll Cage up to 2-inches (5.08 cm)	15.00 lb (6.80 kg)	
5114-40-02	Rectangular Roll Cage up to 2 x 4-inch (5.8 x 10-cm)	15.00 lb (6.80 kg)	

Plan Holder

Conveniently organize and store job site materials in your vehicle











- ▶ Plan holder hangs on the back or front of any vehicle seat
- ► Slots which hold four 6-inch (15.24 cm) diameter plans
- ▶ Front pocket accommodates a note pad, phone, or other small items
- ▶ Organizer strap holds pens, pencils, markers, and other necessary tools
- ▶ Weighs 0.95 lb (0.43 kg)



Part No. 8046-10-BLU



8046-10-BLU — Plan Holder

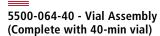




Vials

Vial for TLV™ Locks







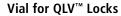
40-Minute Vial D11232 Includes screws



20-Minute Vial D11233 Includes screws



8-Minute Vial Includes screws





5801-052-40 - Vial Assembly (Complete with 40-min vial)



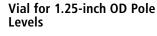
40-Minute Vial D11243 Includes screws



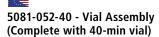
20-Minute Vial D11242 Includes screws



8-Minute Vial D11241 **Includes screws**









40-Minute Vial D11232 Includes screws



20-Minute Vial D11233 Includes screws



8-Minute Vial Includes screws









Vial for 1.50-inch OD Pole Levels





5070-051-40 - Vial Assembly (Complete with 40-min vial)



40-Minute Vial D11232 Includes screws





20-Minute Vial D11233 Includes screws





8-Minute Vial Includes screws



Levels

- ▶ No longer need to look down while traffic is flying by — simply look through the window
- ▶ Features a soft rubber knob on an adjustable clamp that fit most survey poles and most vials
- ▶ The Heads-Up™ level is more comfortable to read; the bubble is direct reading
- ▶ Fits 1- to- 1.25-inch (25.4- to- 31.75-mm) OD poles
- ▶ Weighs 0.40 lb (0.18 kg)






5001-20 — Heads-Up™ Level - 40-minute Vial

adjustable vial

\.__

- ▶ Use with track light, robotic instruments, or conventional leveling
- Fits round or rectangular rods
- ▶ Feature a 40-minute sensitivity



▶ Weighs 0.50 lb (0.22 kg)















- ▶ Features a die-cast aluminum body and adjustable vial
- ▶ Suitable for use with track light, robotic instruments, or conventional leveling
- ▶ Fits round or rectangular rods
- Fits poles with a 1- to- 1.25-inch (25.4- to- 31.75-mm) OD
- ▶ Feature a 40 minute sensitivity vial
- ► Weighs 0.10 lb (0.04 kg)



5001-12 — Snap-On Rod Level





5001-10 — Standard Rod Level







LASER SCANNER ACCESSORIES



Scanner Spheres







FEATURES & BENEFITS

- ▶ 100 mm OD lightweight aluminum sphere
- ▶ Precision design, allowable deviation < 1 mm
- ▶ Female 1/4 x 20 threaded mounting
- ▶ Painted non-glare white
- ▶ Center height is 49 mm for bottom flat

► Weighs 0.60 lb (0.27 kg)



6703-001

6703-001 — 100 mm Scanner Sphere



FEATURES & BENEFITS

- ▶ Lightweight aluminum scanner sphere
- ▶ 230 mm diameter, accuracy < 2 mm
- ▶ Female 5/8 x 11 threaded mounting
- ▶ Painted non-glare white
- ► Center height is 114 mm from bottom flat
- ▶ Weighs 2.70 lb (1.22 kg)

6704-001 — 230 mm Scanner Sphere



230 mm Sphere Adapters, **Accessories and Case**



- ▶ 3-1/2 inch ceramic grade 5 magnet
- ▶ 120 pounds of pull force
- ▶ Stainless steel 5/8 x 11 stud
- ▶ Height is 21 mm
- ▶ Weighs 0.95 lb (0.43 kg)

hard case





- ▶ Male and female 5/8 x 11 threads
- ▶ Height is 21 mm
- Center height is 135 mm with 230 mm Sphere (6704-001)
- ▶ Weighs 0.05 lb (0.02 kg)



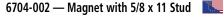
▶ Anodized aluminum body

- ▶ Male and female 5/8 x 11 threads
- ▶ Height is 48 mm
- ▶ Center height is 196 mm with 230 mm Sphere (6704-001) and Tribrach Adapter (2070-00)
- ► Weighs 0.10 lb (0.04 kg)

Female 5/8 x 11 Adapter



6704-004 — 48 mm Male and



Includes cover bag for each sphere for

insulation and scratch protection

▶ Airline approved shipping case ▶ Weighs 17.60 lb (7.98 kg)

Includes three 230 mm scanner spheres in a



6704-003 — 21 mm Male and Female 5/8 x 11 Adapter



- ▶ 3/8 x 16 stainless steel male stud
- ▶ Three prong tribrach interface connection
- ▶ Height is 60.5 mm
- ▶ Height to target with the TX5 / FARO3D achieves 196 mm
- ▶ Weighs 1.35 lb (0.61 kg)



6704-10 — Hard Case and three (3) 230 mm Scanner Spheres



6703-011 — 196 mm HT Tribrach Adapter for TX5/FARO3D



- ▶ "Quick Release Adapter" specifically for Trimble TX5 and Faro Focus 3D scanners
- ▶ Quick and safe connection between the scanner instrument and a Gitzo or any tripod with a male 3/8 x 16 thread
- ▶ Rotates smoothly on Delrin® bearing for orientating the
- Clamp screw is captured and protected from damage
- ▶ Anodized aluminum and stainless steel materials
- ▶ Base has a setscrew to lock base to tripod head
- ▶ Built-in 100-minute level vial on base
- ▶ Weighs 0.70 lb (0.32 kg)



6703-015 — Quick Release Adapter for Trimble TX5 and Faro Focus 3D







LASER SCANNER ACCESSORIES

100 mm Sphere Prisms, Adapters, Magnets and Kits

- ▶ Lightweight aluminum sphere and ceramic grade 8 magnet
- ▶ Steel cup OD 2.03 inches
- ▶ Stainless steel ¼ x 20 stud
- ▶ Magnet is chrome coated steel cup and offers 40 pull pounds
- ▶ 100 mm OD roundness <1 mm
- ▶ 1/4 x 20 threaded mounting
- ▶ Painted non-glare white
- ▶ Weighs 0.80 lb (0.36 kg)

6703-10 — 100 mm Scanner Sphere with Magnet



- ▶ 1/4 x 20 stainless steel male stud
- ▶ 5/8 x 11 female connection
- ▶ Height is 23.5 mm
- ▶ Height to target with 100 mm sphere achieves 72.5 mm
- ▶ Weighs 0.05 lb (0.02 kg)







- ▶ 25 mm silver-coated prism
- ▶ -17.5 mm offset
- ▶ Length is 72.5 mm prism center to connections
- ▶ 5/8 x 11 female and magnetic connection
- ▶ Weighs 0.75 lb (0.34 kg)



6703-012 — 72.5 HT Prism Assembly with Magnet

- ▶ Compatible with the TX5
- ▶ Width is 3.12 in (79.3 mm)
- ▶ Height is 34 mm
- ▶ Weighs 1.75 lb (0.80 kg)



2070-02 — 3/8 x 16 Tribrach Adapter

- ▶ 1.90 in (48.26 mm) in diameter ► Thickness is 0.098 in (2.5 mm)

▶ Zinc-plated steel material

- ▶ 0.24 in (6 mm) countersink hole connection
- ▶ Weighs 0.05 lb (0.02 kg)



6703-007 — Wall Washer Adapter



- ▶ Chrome-plated steel cup
- ▶ 2.03 inch OD steel cup ▶ Grade 8 ceramic magnet
- ▶ 40 pounds (18.14 kg)
- of pull force ▶ Weighs 0.20 lb (0.09 kg)



6703-002 — Magnet with 1/4 x 20 Stud



- ▶ Rubber tips on stainless-steel legs prevent scratching of delicate surfaces
- ▶ Folding legs make tripod very portable
- ▶ Made of anti-corrosive materials
- ▶ Steel-plated washer atop tripod easily attaches to scanner sphere
- ▶ Height is 39 mm
- ▶ Weighs 0.15 lb (0.07 kg)




(Sphere not included)

6703-008 — Scanner Sphere Mini Tripod

▶ Brass washers centers to 6703-002 magnet base connection

▶ 90 pounds of pull force

▶ Connects to pipes and flat surfaces ▶ Weighs 0.90 lb (0.41 kg)



6703-013 — V-Base with Washer Magnet

▶ Pelican® hard shell case features custom foam keeping spheres, prisms, adapters, etc., safe and secure

▶ 6703-11 includes ten 100 mm scanner spheres and ten magnets with 1/4 x 20 studs

▶ Dimensions: 24.5 x 19 x 9 in (62.3 x 48.3 x 22.9 cm)

▶ Weighs 22.00 lb (10.00 kg)



6703-11 — 10 piece 100 mm Sphere Kit includes Hard Case



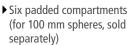
▶ 6703-20 includes six 100 mm scanner spheres and six magnets with 1/4 x 20 studs

▶ Weighs 6.60 lb (3.00 kg)

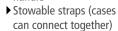


seco

6703-20 — 6 piece 100 mm Sphere Kit includes Soft Case



▶ Made from 1000D Cordura with 2 inch padded foam and includes a carrying handle



▶ Outside Dimensions: 16 x 11 x 8 in (40.64 x 27.94 x 20.32 cm)

▶ Inside Dimensions: 13 x 9.5 x 4 in (33.02 x 24.13.94 x 10.16 cm)

▶ Weighs 2.00 lb (0.91 kg)

8082-01-ORG — Soft Case for 100 mm **Scanner Spheres**

- ▶ Pelican® hard shell case features custom foam keeping spheres, prisms, adapters, etc., safe and secure
- ▶ Same dimensions as 6703-11
- (6.36 kg)



6703-014 — Pelican Case for 100 mm Spheres (spheres sold separately)







LASER SCANNER AND ROBOTICS ACCESSORIES



Scanner Targets











6705-20

FEATURES & BENEFITS

- ▶ Adjustable tilting target, for affixing to pole top and used in multiple survey jobs.
- ► Contrasting 6" (152mm) Black and White pattern
- ▶ Matte non-glare target material
- ▶ Adjustable tilting axis

Anodized aluminum yoke and target plate

- Axis height 135mm
- ▶ 5/8-11 threaded base
- ▶ Weight 0.90 lbs, 0.41kg

6705-10 — Target, Tilting, 6" B/W



FEATURES & BENEFITS

- ▶ Easy-to-use self-adhesive target, which can be fixed to measuring points.
- ▶ Ideal for monitoring work where you have to leave targets in position over long periods.
- ► Contrasting 6" (152mm) Black and White pattern
- ► Matte non-glare target material
- ▶ Material is 3M 3.2-mil vinyl films with a pressuresensitive adhesive and air release channels for easier, bubble-free application.

Easy to remove, leaves no adhesive.

- ▶ Weather resistant and UV stable.
- ▶ Space to mark target ID
- ▶ Adhesive backed
- ▶ Package weight: 0.25 lbs (0.11 kg)

6705-20 — Target, Adhesive, 150X200mm, B/W, 10pk



360° Robotic **Prism Assembly**

Copper-coated 35 mm prisms

FEATURES & BENEFITS

- ► Includes six 35 mm prisms
- ▶ 0 offset
- ▶ 77 mm prism height
- ▶ Copper-coated for moisture prevention
- ▶ Protective urethane bumper in yellow
- ▶ Designed for Topcon®





6401-00-YEL

6401-00-YEL — 360° Robotic Prism Assembly



Accessories for Robotics Gear





▶ 5/8 X 11 aluminum prism height adapters allow the base pole to be used with other manufacturers' 360° prisms



- 2090-01 For Topcon Users w/ 77 mm Prism
- 2090-02 For Leica Users w/86 mm Prism
- 2090-04 Users w/115 mm Prism
- 2090-06 Convert Robotics to GNSS Pole (not shown)
- 2090-07 For Topcon ATP1/2 with 50 mm Prism

- ▶ This lightweight bipod is used to keep a GNSS or robotic pole off the ground when not in use
- ▶ Weighs 0.90 lb (0.41 kg)



5217-15-ABK — 12 inch Open Clamp Bipod





ROBOTICS AND SPECIALITY PRISM POLES

Carbon Fiber **Robotics Poles**

Features carbon fiber and TLV locking mechanism







- ▶ Graduated to read direct for a 135 mm prism height
- ▶ Adapters will achieve other prism heights
- ▶ Carbon fiber pole offers a stainless steel pin which locks the inner pole
- ▶ Features TLV[™] lock mechanism with 40-minute vial built-in
- ▶ Optional outer graduations in metric (GM) or 10ths/100ths
- ▶ Order 8160-00-ORG for carrying case



Part No. 5129-52

PART NO.	GRADS	SECTIONS	PIN LOCKING	OUTER GRADS	LENGTH	WEIGHS	
5129-52	Dual	1	Every 0.5 ft	10ths/100ths (GT)	4.97 ft - 8.53 ft	2.30 lb (1.04 kg)	
5129-53	Metric	1	Every 20 cm	Metric (GM)	1.53 m - 2.6 m	2.30 lb (1.04 kg)	
5129-72	Dual	2	Every 0.5 ft	None	5.18 ft - 11.81 ft	3.30 lb (1.50 kg)	
5129-73	Metric	2	Every 20 cm	None	1.58 m - 3.6 m	3.30 lb (1.50 kg)	

Telescopic Carbon Fiber Prism Pole

Carbon fiber poles are approximately 30% lighter than similar aluminum poles







FEATURES & BENEFITS

Adjustable tip that will adjust to a prism height of 65 mm to 115 mm

- ► TLV locking and dual graduations and OD is 1.27 in (32 mm)
- ► Extends 8.53 ft (2.60 m)
- ► Collapses to 4.97 ft (1.51 m)
- ▶ Weighs 2.30 lb (1.05 kg)



Part No. 5129-54



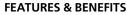


Mini Poles

Compact, easy to set up, and convenient to store and transport







- ▶ Mini poles are easy to use
- ▶ Adjustable or fixed-tip poles
- ▶ Light weight and convenient to transport and store
- ▶ 40-minute bubble vials
- ▶ Powder-coated and silk screened aluminum



Part No. 5500-23

PART NO.	HEIGHT	GRADS	LOCK TYPE	PRISM HEIGHT	WEIGHS	
5500-23	2.70 ft - 5.10 ft (0.82 - 1.55 m)	Dual	TLV	50 mm - 115 mm	2.30 lb (1.04 kg)	
5010-00-RED	1.28 ft (0.39 m)	N/A	N/A	N/A	1.50 lb (0.68 kg)	
5010-00-FLY	1.28 ft (0.39 m)	N/A	N/A	N/A	1.50 lb (0.68 kg)	
5010-01	4.7 inches (120 mm)	N/A	N/A	25 mm	0.40 lb (0.02 kg)	
5700-21	2.26 ft - 4.8 ft (0.7 - 1.5 m)	Dual	Quick-Release	50 mm - 115 mm	2.33 lb (1.80 kg)	

QLV Locking Mechanisms





Swiss-Style QLV Prism Poles

5010-00-RED



- ▶ Swiss-style quick release stud Reads direct for any 86 mm height prisms
- ▶ The small-diameter, 25 mm bottom section fits Leica slide-on controller brackets
- ▶ QLV[™] locking mechanisms
- ▶ Powder-coated and silk screened aluminum
- Lower lock features a 40-minute vial



Part No. 5802-10

PART NO.	LENGTH	TIP	TYPE	GRADS	WEIGHS	
5802-10	8 ft	Swiss-Style	Aluminum	Dual	2.50 lb (1.13 kg)	
5802-20	12 ft	Swiss-Style	Aluminum	Dual	3.55 lb (1.61 kg)	



Swiss-Style TLV and Twist-Lock Prism Poles

Twist Lock with Vial (TLV)







- ➤ Swiss-style tip (for 86 mm prism heights) for GPH1-type prisms
- ▶ 1.25- or 1.50-inch (31.75- or 38.1-mm) outside diameter
- ► Comes in 1 or 3 sections
- ▶ Dual or metric graduations
- ► TLV[™] or Twist-Lock mechanisms
- ► The popular TLV locking system provides simple but secure locking



Part No. 5501-11

PART NO.	SECTIONS	LOCK STYLE	LENGTH	OD	GRADS	WEIGHS	
5501-11	1	TLV	8.53 ft - 4.97 ft (2.60 m - 1.51 m)	1.25 inch (31.75 mm)	Dual	3.30 lb (1.50 kg)	
5521-11	1	TLV	2.60 m - 1.51 m	31.75 mm	Metric	3.30 lb (1.50 kg)	
5503-30	3	Twist-Lock	15.25 ft - 5.41 ft (4.65 m -1.65 m)	1.50 inch (38.1 mm)	Dual	7.60 lb (3.45 kg)	

Quick-Release Telescopic Prism Poles

Vials are on the locks, out of the way of the instruments on the pole





FEATURES & BENEFITS

▶ Quick-Release locking mechanism with 40-minute vial

- Adjustable tension via set screw in the handle and another set screw to assist in keeping the spring in position
- ▶ Quick-Release handle lock allows for a simple and fast setup
- ► Constructed of powdercoated and silk screened aluminum



Part No. 5700 Series



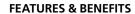
PART NO.	GRADS	SECTIONS	TIP	EXTENDED	COLLAPSED	WEIGHS	
5700-10	Dual	1	Adjustable	8.53 ft (2.60 m)	4.97 ft (1.52 m)	3.30 lb (1.50 kg)	
5720-10	Metric	1	Adjustable	8.53 ft (2.60 m)	4.97 ft (1.52 m)	3.30 lb (1.50 kg)	
5700-20	Dual	2	Adjustable	11.81 ft (3.60 m)	5.18 ft (1.58 m)	5.10 lb (2.30 kg)	

TLV and Twist-Locking Telescopic Prism Poles

The popular TLV™ locking system provides simple but secure locking







- ► The aluminum twisting lock with vial (TLV) pole is wearresistant for long life
- ► The soft rubber knob is easy to tighten or loosen, even when wearing gloves
- ► TLV locks feature a convenient 40-minute vial built into the lock
- ► Made of quality aluminum tubing
- ▶ Powder-coated red and white

► Vials may be switched out — see page 14 for options



Part No. 5500-11



PART NO.	SECTIONS	TIP	EXTENDED	COLLAPSED	GRADS	WEIGHS	
5500-11	1	Adjustable	8.53 ft (2.60 m)	4.97 ft (1.52 m)	Dual	3.30 lb (1.50 kg)	
5512-11	1	Fixed	8.53 ft (2.60 m)	4.97 ft (1.52 m)	Dual	3.30 lb (1.50 kg)	
5520-11	1	Adjustable	8.53 ft (2.60 m)	4.97 ft (1.52 m)	Metric	3.30 lb (1.50 kg)	
5500-21	2	Adjustable	11.81 ft (3.60 m)	5.18 ft (1.58 m)	Dual	5.10 lb (2.32 kg)	
5520-21	2	Adjustable	11.81 ft (3.60 m)	5.18 ft (1.58 m)	Metric	5.10 lb (2.32 kg)	
5500-30	3	Adjustable	15.25 ft (4.65 m)	5.41 ft (1.65 m)	Dual	7.60 lb (3.45 kg)	
5520-30	3	Adjustable	15.25 ft (4.65 m)	5.41 ft (1.65 m)	Metric	7.60 lb (3.45 kg)	

QUICK CHANGE PRISM POLES

Quick Change Prism Poles

Vials are on the locks, out of the way of instruments on the pole



▶ Available with locking pin &

holes (the locking system

guarantees no slipping of

the sections)







5527-11

FEATURES & BENEFITS

- ▶ Compatible with all targets, prisms, and GNSS antennas
- ▶ Using adapters, any of the poles in this series can be used for GNSS, robotics or total station surveys
- ▶ Metric Centimeter Graduations
- ▶ Ouick conversion to another application by changing adapters (sold separately, see below)
- ► TLVTM (Twist-Lock with Vial) locking mechanism includes
- ▶ Carbon fiber and aluminum models offered
- a 40-minute vial

LOCKING PIN ADAPTER INCLUDED PART NO. **GRADUATED LENGTH OUTER POLE** 5527-10 1.33 to 2.20 m Aluminum 2090-12 5527-11 0.50 to 0.70 m Aluminum 2090-12 5527-13 1.33 to 2.20 m Carbon Fiber 2090-12 Yes 5527-15 1.51 to 2.60 m Aluminum 2090-12 5527-16 1.51 to 2.60 m Carbon Fiber Yes 2090-12 5527-17 1.58 to 3.60 m Carbon Fiber 2090-12 Yes 5527-20 1.58 to 3.60 m Aluminum 2090-12

Yes

Quick Change Pole Adapters

Use with SECO Quick Change Prism Poles to achieve desired height

1.58 to 3.60 m

1.65 to 4.65 m

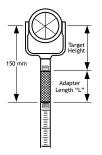


2090-12

2090-12







FEATURES & BENEFITS

5527-22

5527-30

- ▶ Using adapters, any of the poles in the Quick Change series can be used for GNSS,
- robotics or total station surveys ▶ Quick conversions to

Carbon Fiber

Aluminum

- another application by changing adapters
- ▶ Simple adapter determinations: 150 mm minus your target height = length of adapter needed



Part No. 2090-10

PART NO.	TARGET	TARGET HEIGHT	LENGTH "L"	
2090-10	Leica GPH1	60 mm	90 mm	
2090-11	SECO 6400 Series	100 mm	50 mm	
2090-12	SECO 6400 Series	115 mm	35 mm	\circ
2090-13	Trimble RMT	135 mm	15 mm	
2090-14	Adjustable 5/8 x 11	50 mm to 135 mm	N/A	
2090-15	GNSS Antenna	0 mm	150 mm	
2090-17	Leica Adjustable	86 mm to 125 mm	N/A	
2090-19	SECO Mini Prisms	70 mm	80 mm	
2090-21	Topcon 360 Prism	77 mm	73 mm	
2090-26	Topcon APT1/2	50 mm	100 mm	
5079-066	Laser Detector Adapter	0 mm	150 mm	



Compression Lock **Telescopic Prism Poles**

Constructed of brass and aluminum







FEATURES & BENEFITS

- ▶ Compression locking mechanism
- ▶ Constructed of sturdy aluminum tubing and a two-stage adjustable topthreaded tip
- ▶ Adjustable Tip
- ► Single (1) section pole
- ▶ Extends 8.53 ft (2.60 m)
- ► Collapses 4.97 ft (1.516 m)
- ▶ Dual graduations
- ▶ Finished with electrostatic powder paint coating on the outer pole and permanent silkscreened grads on the inner pole
- ▶ Weighs 3.30 lb (1.50 kg)



5600-10

5600-10 — Compression Prism Pole



QLV Locking Prism Poles

Simple to adjust bubble and lever tension











QLV lock body

Fixed Tip Adjustable Tip

FEATURES & BENEFITS

- ► The QLV[™] (Quick Lever with Vial) lock allows fast, simple setups
- ▶ Simple to adjust bubble and lever tension
- Includes a lock with 40-minute level vial, adjustable, or fixed tip and your choice of dual (10ths) or metric graduations (cm)
- ▶ Easy locking
- ▶ Finished with electrostatic powder paint coating on the outer pole and permanent silkscreened grads on the inner pole



Part No. 5801-10

PART NO.	SECTIONS	TIP	EXTENDS	COLLAPSES	GRADS	WEIGHS	
5801-10	1	Adjustable	8.53 ft (2.60 m)	4.97 ft (1.516 m)	Dual	2.95 lb (1.50 kg)	
5813-10	1	Fixed	8.53 ft (2.60 m)	4.97 ft (1.516 m)	Dual	2.95 lb (1.50 kg)	

Ultralite Prism Poles

Non-conductive fiberglass



- ▶ The lightest pole offered by SECO
- ▶ Included in this package is Seco's patented Topo Boot®
- ▶ Reduced weight SECO TLV™ lock
- ▶ Features a 40-minute adjustable vial, a soft touch knob, and an adjustable 5/8 x 11 tip
- ▶ The inner and outer poles are constructed of lightweight nonconductive fiberglass
- ▶ Vials may be switched out see page 14 for options



Part No. 5540-10

PART NO.	SECTIONS	TIP	LENGTH	VIAL	GRADS	WEIGHS	
5540-10	1	Adjustable	8.58 ft (2.62 m)	40-minute	Dual	1.95 lb (0.88 kg)	
5541-10	1	Adjustable	2.62 m (8.58 ft)	40-minute	Metric	1.95 lb (0.88 kg)	
5540-20	2	Adjustable	11.81 ft (3.60 m)	40-minute	Dual	2.50 lb (1.13 kg)	
5541-20	2	Adjustable	3.60 m (11.81 ft)	40-minute	Metric	2.50 lb (1.13 kg)	
5540-30	3	Adjustable	15.27 ft (4.65 m)	40-minute	Dual	3.15 lb (1.43 kg)	
5541-30	3	Adjustable	4.65 m (15.27 ft)	40-minute	Metric	3.15 lb (1.43 kg)	



PRISM POLES AND OFFSET TOOLS

Contractor Series TLV Prism Poles

Import TLV™ prism poles









▶ These 'no-frills' imported poles are designed to give service in the field at a lower

purchase price

- ▶ TLVs and Twist-Locks include 40-minute level vials
- ▶ Aluminum outer and inner pole
- ▶ Hardened steel points
- ▶ Your choice of metric (cm) or dual (cm/10ths) graduations
- ▶ Traditional red and white



5530-10

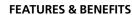
PART NO.	SECTIONS	TIP	LENGTH	POLE TYPE	GRADS	WEIGHS	
5530-10	1	Adjustable	8.53 ft (2.60 m)	Aluminum	Dual	2.67 lb (1.21 kg)	
5531-10	1	Adjustable	2.60 m	Aluminum	Metric	2.67 lb (1.21 kg)	
5530-20	2	Adjustable	11.81 ft (3.60 m)	Aluminum	Dual	3.65 lb (1.66 kg)	
5531-20	2	Adjustable	3.60 m	Aluminum	Metric	3.65 lb (1.66 kg)	
5530-30	3	Adjustable	15.25 ft (4.65 m)	Aluminum	Dual	5.38 lb (2.44 kg)	
5531-30	3	Adjustable	4.65 m	Aluminum	Metric	5.38 lb (2.44 kg)	

Contractor Series Compression Lock Poles

Traditional Compression lock import prism poles







▶ These 'no-frills' imported poles are designed to give service in the field at a lower purchase price

- ▶ Your choice of metric (cm) or dual (cm/10ths) graduations
- ▶ Aluminum outer and inner
- ▶ 40-minute level vials
- ▶ Adjustable tip
- ▶ Hardened steel points
- ▶ Red and white color



Part No. 5631-10

PART NO.	SECTIONS	TIP	LENGTH	POLE TYPE	GRADS	WEIGHS	
5631-10	1	Adjustable	2.60 m (8.53 ft)	Aluminum	Metric	2.65 lb (1.20 kg)	
5631-20	2	Adjustable	3.60 m (11.81 ft)	Aluminum	Metric	3.45 lb (1.56 kg)	
5631-30	3	Adjustable	4.65 m (15.25 ft)	Aluminum	Metric	5.00 lb (2.27 kg)	

Offset Tools



- ▶ Has an adjustable centerline, 1.60 to 1.00-ft (48.76 to 30.48-cm) in 0.20-ft (6.09-cm) increments
- ▶ Constructed of anodized 1/2 inch thick aluminum
- ▶ Includes brass male 5/8 x 11 threaded post and a



- ▶ Perform odd setups and stay away from dangerous situations with the Offset Pole Holder Kit
- ▶ Combine the kit with any 5/8 x 11 threaded pole and a Heads-Up™ Level (PN 5001-20, page 14) for a safe and sturdy setup

A padded case, hex wrench, and an adapter plate for instrument tripods is included

▶ Weighs 1.79 lb (0.81 kg)



5198-157 — Offset Pole Holder Kit



5198-163 — Adjustable Offset Bar

PRISM AND ROD ACCESSORIES



Prism Adapters, Tips and Topo Shoes







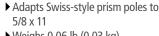
- ▶ Adapts Swiss-style snap-on prisms to 5/8 x 11 tribrach adapter or prism pole
- ▶ Weighs 0.06 lb (0.03 kg)





- ▶5/8 x 11 adapter
- ▶ Weighs 0.06 lb (0.03 kg)





▶ Weighs 0.06 lb (0.03 kg)



5180-00 — Double Male Adapter



2090-00 — Wild Prism Pole Adapter



- ▶ 3.37-inch (85.6-mm) steel body
- ▶ Weighs 0.30 lb (0.14 kg)

5190-00 — Prism Pole Point

▶ 3.37-inch (85.6-mm) length

▶ 64 mm OD with steel body

▶ Weighs 1.26 lb (0.57 kg)



- ▶ 3.37-inch (85.6-mm) aluminum body
- ▶ Weighs 0.34 lb (0.15 kg)

▶ Allows easy conversions

from 'control' to 'topo'



surveys

5191-00 — Prism Pole Topo Shoe

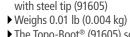
5192-02 — Topo Shoe and Point Combo

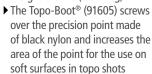
▶ 3.37-inch (85.6-mm) anodized

▶ Weighs 0.16 lb (0.07 kg)

aluminum body, dull or steel point

5194-03 — Lightweight Prism Pole Point with Replaceable Steel Point Tip 5194-07 — Lightweight Prism Pole





91605 — Aluminum Prism Pole Point

▶ Features an 'L-Bracket' to rest the prism pole

▶ Use the adjustable top to center your pole before

point on and the adjustable top piece

▶ Convenient for adjusting and calibrating

▶ 3.37-inch (85.6-mm) aluminum





▶ Weighs 0.05 lb (0.02 kg)


91601 — Topo-Boot

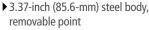
pole vials in the office

adjusting the bubble

▶ Weighs 1.00 lb (0.45 kg)

and Steel Tip







► Weighs 0.30 lb (0.14 kg)



5194-003 — Prism Pole Sharp Point

▶ This point features an anodized aluminum

body and an easy-to-replace steel point

- ▶ Hardened steel replacement point for 5194-series
- ▶ Weighs 0.06 lb (0.03 kg)

▶ Weighs 0.16 lb (0.07 kg)



▶ The point features an aluminum body and an easy-to-replace steel point

▶ 3.37-inch (85.6-mm) aluminum body

Point with Replaceable Dull Point Tip

► Male 5/8 x 11 Thread

▶ Removable point

want to increase the outside diameter (OD)

you have a 1 inch OD pole and want to use

Cradles and Clamps or the Ball-and-Socket

of a pole from 1-inch to 1.25-inches or if

▶ Can be used with Quick-Release Claw

▶ Weighs 0.10 lb (0.05 kg)

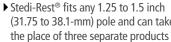
▶ Weighs 0.16 lb (0.07 kg)



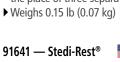
5194-04 — Point Assembly



5195-01 — Pole Peg Adjusting Jig



▶ Weighs 0.15 lb (0.07 kg)







a Claw[™] pole clamp

▶ Weighs 0.03 lb (0.01 kg)

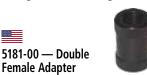
Claw Combo

- all poles or products with male 5/8 x 11 threads
- ▶ The hardened steel point will mark all metal and non-metal surfaces
- ▶ Weighs 0.20 lb (0.09 kg)



5194-10 — Center Punch Point 5194-10-002 Replacement Point

- ▶ 5/8 x 11 Double Female Adapter
- ▶ Weighs 0.08 lb (0.04 kg)



- D11145 Delrin 1-inch Pole Claw Clamp Adapter
- ▶ 5/8 x 11 Female to 1/4 x 20 Female Adapter ▶ 5/8 x 11 Male to ¼ x 20 Male Adapter
- ▶ Weighs 0.20 lb (0.09 kg)



2131-00 — Prism Pole Adapter - Male

2131-01 — Prism Pole Adapter - Female



- - (31.75 to 38.1-mm) pole and can take



- ▶ 2-inch (50.8-mm) diameter chrome-plated steel housing with grade-8 ceramic magnet ring
- ▶ Standard topo shoe length, 3.375-inch (85.7-mm)
- ▶ Magnet has 40 pounds of pull force on 3/8-inch (9.5-mm) clean steel plate
- Female 5/8 x 11 threads are machined
- ▶ Black anodized aluminum alloy 6061 body
- ▶ Tilting pivot allows measurement on sloped or flat pipe surfaces
- ▶ Weighs 0.55 lb (0.25 kg)



5193-04 — Tilting Magnetic Topo Shoe

▶ This prism allows for easy determination of right angle points or perpendicular points between two targets



4900-00 — Double Right-Angle Prism

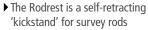






POLE AND ROD ACCESSORIES AND EXTENSIONS


Range Pole Accessories



Activated by simply pushing down a few inches on the handle

▶ Weighs 1.55 lb (0.70 kg)

Pole not included.



▶ Quickly connect this new accessory to your Rover Rod

▶ Holds the Rod upright when you need to "park"

▶ Makes moving from point to point easy, fast and tireless

▶ Six inch diameter solid wheels, travels over hard and rough surfaces

▶ Folds for easy storage when not in use

- Legs made of anodized aluminum bar
- ▶ Weight 3.1 lbs (1.4 kg)

▶ Reduce your daily effort with this new product designed to save energy and effort in the field

Pole and Bipod not included.

5125-058 — Pole Transporter





Pole Extensions

Aluminum, carbon fiber or fiberglass extensions







FEATURES & BENEFITS

▶ The pole extensions have 5/8 x 11 female threads on the bottom and 5/8 x 11 male threads on the top to allow more added sections ▶ Choose powder-painted aluminum, carbon fiber, or fiberglass



Part No. 5182-001

Seco		A
6		

PART NO.	OUTSIDE DIAMETER	LENGTH	POLE TYPE	WEIGHS	
5182-001	1 in (25 mm)	3 in (7.62 cm)	Aluminum	0.40 lb (0.18 kg)	
5132-00-ACL	1 in (25 mm)	6 in (15.2 cm)	Aluminum	0.50 lb (0.23 kg)	
5130-01-FLY	1 in (25 mm)	1 ft (30.5 cm)	Aluminum	1.00 lb (0.45 kg)	
5902-00-FLY	1 in (25 mm)	50 cm (19.69 in)	Aluminum	0.70 lb (0.32 kg)	
5131-01-FLY	1 in (25 mm)	2 ft (61 cm)	Aluminum	1.10 lb (0.50 kg)	
5901-00-FLY	1 in (25 mm)	1 meter (39.37 in)	Aluminum	1.10 lb (0.50 kg)	
5110-01-FLY	1 in (25 mm)	4 ft (1.22 m)	Aluminum	1.30 lb (0.59 kg)	
5145-00-FLY	1.25 in (32 mm)	25 cm (9.84 in)	Aluminum	0.90 lb (0.41 kg)	
5130-00-FLY	1.25 in (32 mm)	1 ft (30.5 cm)	Aluminum	1.00 lb (0.45 kg)	
5144-00-FLY	1.25 in (32 mm)	50 cm (19.69 in)	Aluminum	1.00 lb (0.45 kg)	
5131-00-YEL	1.25 in (32 mm)	2 ft (61 cm)	Aluminum	1.10 lb (0.50 kg)	
5143-00-FLY	1.25 in (32 mm)	1 meter (39.37 in)	Aluminum	1.30 lb (0.59 kg)	
5110-00-FLY	1.25 in (32 mm)	4 ft (1.22 m)	Aluminum	1.30 lb (0.59 kg)	
5145-04	1 in (25 mm)	20 cm (7.87 in)	Carbon Fiber	0.30 lb (0.14 kg)	
5145-03	1 in (25 mm)	25 cm (9.84 in)	Carbon Fiber	0.35 lb (0.16 kg)	
5145-02	1.25 in (32 mm)	25 cm (9.84 in)	Carbon Fiber	0.35 lb (0.16 kg)	
5144-02	1.25 in (32 mm)	50 cm (19.69 in)	Carbon Fiber	0.50 lb (0.23 kg)	
5143-02	1.25 in (32 mm)	1 meter (39.37 in)	Carbon Fiber	0.70 lb (0.32 kg)	
5130-10	1.25 in (32 mm)	0.20 meter (7.87 in)	Fiberglass	0.34 lb (0.15 kg)	

Imported Range Poles

Contractor Series of Extendible Section Poles







- ▶ Single 4-foot (1.22-m) section range pole
- ▶ 1.13-in (29-mm) outside diameter
- ▶ Includes bag (no point included)
- ► Weighs 1.50 lb (0.68 kg)

5160-02-WOR — Contractor Series 4-ft Range Pole

- ▶ Two 4-ft (1.22 m) sections creating 8-ft (2.44-m) range pole
- ▶ 1.13-in (29-mm) outside diameter
- ▶ Includes point and bag
- ▶ Weighs 3.40 lb (1.54 kg)

5140-02-WOR — Contractor Series 8-ft Range Pole



- ▶ Three 4-foot (1.22-m) sections creating 12-ft (3.66-m) range pole
- ▶ 1.13-in (29-mm) outside diameter
- Includes point and bag
- ► Weighs 5.00 lb (2.27 kg)

5150-02-WOR — Contractor Series 12-ft Range Pole



PRISM POLE BIPODS AND TRIPODS



Bipods & Tripods







SECO Bipods with No-Crush Head Design

- ▶ New contoured head design prevents crushing of carbon fiber range or prism poles even when excess force is used
- ▶ All metal design is "form fitting" for all popular pole sizes.
- ▶ Extend to 6 feet (1.8 m) and collapse to 43 inches (109 cm)
- ▶ Weighs 4.25 lb (1.93 kg)
- ▶ Available in FLY, YEL, ORG and RED
- ▶ Available on ★ 5217-04-XXX, 5219-03, 5217-50-XXX and 5217-05-XXX (page 26)



5217-072 — Upgrade kit, for any existing SECO bipod to the new head design



- ▶ Carbon Fiber Thumb Release Bipod uses the same design concepts as the SECO aluminum Thumb Release Bipod, but weighs less
- ▶ 1- to 1.25-inch (25.6- to 32-mm) diameter poles attach easily through the open clamp
- ▶ 1.5-inch (38.1-mm) OD poles can be loaded through the top
- ▶ Collapses to 43-inches (109-cm)

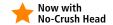
Now with

No-Crush Head

- ▶ Legs (independently) extend to 6-feet (1.8-m)
- ▶ Weighs 4.10 lb (1.86 kg)



- ▶ This open-clamp head bipod features a Quick Lever™ locking mechanism that makes attaching or detaching the pole lightning fast — the lever cam action is mechanically simple and holds tight
- Locking mechanism is made of non-marring Delrin® with an EPDM 80-durometer rubber plug for positive grip
- ▶ Works with 1.25-inch (32-mm) OD poles
- ▶ Pole sold separately
- ▶ Weighs 4.20 lb (1.90 kg)





5219-03 — Carbon Fiber Thumb Release Bipod



5217-50-RED — Quick Lever Bipod with Thumb Release Legs



- A surveyor can set up a free-standing GNSS antenna pole or prism pole
- ▶ Poles 1- to 1.25-inch (25.6- to 32-mm) OD attach through the open clamp
- ▶ 1.5-inch (38.1 mm) OD poles can be loaded through the top
- ▶ Legs (independently) extend to 6 feet (1.8 m)
- ► Collapses to 43 inches (109 cm)
- ▶ Order 8180-20-ORG for carrying case
- ▶ Weighs 4.25 lb (1.93 kg)



No-Crush Head

Now with

5217-04-FOR — Original Thumb Release Bipod 5217-04-FLY — Original Thumb Release Bipod 5217-04-RED — Original Thumb Release Bipod

5217-04-YEL — Original Thumb Release Bipod 5217-40-FLY — Thumb Release Bipod 5217-40-RED — Thumb Release Bipod

5217-40-YEL — Thumb Release Bipod



▶ The Carbon Fiber Thumb Release Tripod features a large 5-lobe soft touch rubber clamping knob, and legs of super strong, lightweight carbon fiber

▶ Legs collapses to 43-inches (109-cm)



5219-05 — Carbon Fiber Thumb Release Tripod



PRISM POLE BIPODS AND TRIPODS

Bipods & Tripods





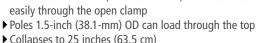


- ▶ This tripod is ideal for use with poles under 24-inches (61-cm) long 1- to 1.5inch (25.4- to 38.1-mm) diameter poles thread easily through the open clamp on top
- Legs are fixed at 12-inches (30.5-cm) each
- ▶ Includes stainless steel clamp screw and rubber tips

not included



5218-15-ABK — Mini Tripod with 12 inch Legs



popular 5217-04 bipod, just shorter (see below)

▶ The Mini Bipod utilizes the same design concepts as the

- ▶ Collapses to 25 inches (63.5 cm)
- Extends to 35 inches (88.9 cm)
- ▶ Leg clip is included (5217-30)
- ▶ Order 8180-20-ORG for carrying case
- ► Weighs 3.50 lb (1.60 kg)



5217-05-FOR — Thumb Release Mini Bipod 5217-05-FLY — Thumb Release Mini Bipod 5217-05-RED — Thumb Release Mini Bipod 5217-05-YEL — Thumb Release Mini Bipod



▶ The tripod features a ball-and-socket head, which makes leveling a bubble easy

▶ Legs extend from 2.62- to 4.17-ft (80-cm to 1.3-m) ▶ The rubberized jaws hold a pole (up to 2-inch (51-mm) OD) firmly in place

▶ Weighs 2.65 lb (1.20 kg)



5214-00 — Alligator Clamp Prism Pole Tripod



- ▶ The bipod leg clip easily attaches to the base of any 1.25-inch (32-mm) OD prism or antenna pole
- ▶ The bipod legs snap into the clip making the system convenient for transport or storage
- ▶ Weighs 0.04 lb (0.02 kg)



5217-30 — Bipod Leg Clip



- ▶ Thumb-Release™ Tripods creates free-standing GNSS antenna poles or prism poles
- ▶ The thumb lock design allows adjustment of tension without disassembly of the leg
- ▶ Universal head accommodates poles from 1- to 1.5-inch (25.6- to 38.1-mm) OD
- ▶ Legs extend (independently) to 6-ft (1.8-m)
- ▶ Feature large, smooth, thumb release buttons
- ▶ Constructed of powder-coated aluminum
- ▶ Weighs 6.00 lb (2.60 kg)









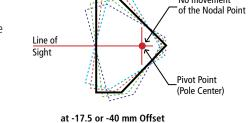
PRISM basics

Prism Offsets

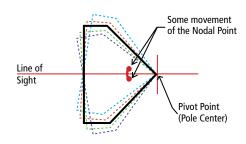
▶ Corner cube prisms (or retroreflectors) used with electronic distance measuring (EDM) instruments have an offset due to the fact that the transmitted light beam from the EDM takes longer to enter and exit the prism. This longer time translates to a longer distance measured. This distance is corrected by using an 'offset' and/ or positioning the prism in relationship to the plumb line of the prism holder. The offset is determined by multiplying the height of the prism by the refractive index of the glass used. Common offsets are 0, -17.5 mm, -30 mm, -34 mm, and -40 mm.

Nodal Offsets

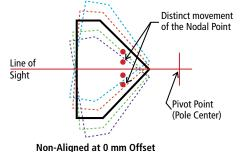
- A nodal offset is defined by the relationship of the prism holder and prism that places the optical center of the prism on the plumb line of the holder. This offset is the most advantageous at close range work when the apex or center of the prism is used as a pointing target for vertical and horizontal angle measurement. Every prism has a nodal offset. Prisms and holders that are not in the nodal position however, can cause angular errors when using the prism apex as a target if it is not perfectly pointed toward the measuring instrument.
- ▶ To reduce pointing errors, several SECO prism assemblies are designed with a nodal point alignment at -17.5 (for 25 mm prisms) or -40 mm offset (for 62 mm prisms). See illustration at right.
- ▶ Commonly, the best reading of the beam is achieved when the prism face is perpendicular to the incoming beam for a parallel return. Unfortunately, ideal alignment is not always achieved in the field.



▶ To compensate for pointing errors, nodal point alignment minimizes the error associated with misalignments (two illustrations below).



Non-Aligned at -30 mm Offset





Prism Range

▶ Corner cube prisms redirect the measuring beam back to the EDM for signal processing. There are two main factors for good range measurement: prism diameter and beam deviation.

If the beam deviation is not accurate enough, the returned beam will miss the EDM entirely. This occurs mainly near the maximum range of the EDM (check with your manufacturer). SECO standard prisms are <5 seconds. Higher accuracy prisms are also available.

Prism Holder Accuracy

- ▶ Prism accuracy is determined by the physical location of the prism in its canister and then to its holder. SECO prism accuracy is 1 mm or less.
- ▶ SECO uses a **ZYGO GPI-XP/D interferometer** to test and confirm the beam deviation of prisms to ensure that they meet specifications. Certificates of compliance are available upon request. Come see us for more details.



PRISMS AND ASSEMBLIES

Premier Prism Assemblies Copper

62 mm Rear Screw Lock









FEATURES & BENEFITS

- ▶ Tilting holder is anodized aluminum and features a 62 mm copper-coated canister prism
- ▶ Features an improved brass locking thumb screw design and a light but durable metal holder
- ▶ Tilting axis height is 115 mm

▶ Mounted in either 0 or -30 mm offset positions



Part No. 6402-02-FLB

PART NO.	TARGET COLOR	TARGET SIZE	WEIGHS	
6402-02-FLB	Flo Yellow with Black	6 x 9 in	1.75 lb (0.79 kg)	
6402-02-FOB	Flo Orange with Black	6 x 9 in	1.75 lb (0.79 kg)	
6402-02-YLB	Yellow with Black	6 x 9 in	1.75 lb (0.79 kg)	
6422-02-FOB	Flo Orange with Black	5.5 x 7 in	1.59 lb (0.72 kg)	
6422-02-YLB	Yellow with Black	5.5 x 7 in	1.59 lb (0.72 kg)	

Premier Prism Assemblies Silver

62 mm Rear Lever Lock









FEATURES & BENEFITS

▶ The heavy-duty 62 mm silvercoated prism is sealed in a strong canister with an o-ring to prevent water and dust from getting inside

- Incorporates a simple rearlocking stainless steel lever mechanism that is easy to set while adjusting the prism and target tilt
- ▶ Prism can be mounted in either 0 or -30 mm offset positions
- ▶ 115 mm tilting axis height
- ▶ Two target sizes and three color combinations are available



Part No. 6402-20-FLB

PART NO.	TARGET COLOR	TARGET SIZE	WEIGHS	
6402-20-FLB	Flo Yellow with Black	6 x 9 in	1.75 lb (0.79 kg)	
6402-20-FOB	Flo Orange with Black	6 x 9 in	1.75 lb (0.79 kg)	
6402-20-YLB	Yellow with Black	6 x 9 in	1.75 lb (0.79 kg)	
6422-20-YLB	Yellow with Black	5.5 x 7 in	1.59 lb (0.72 kg)	

Prism Premier Assemblies Strobe

62 mm blinking strobe prism assembly









FEATURES & BENEFITS

- ▶ Combines the premier target and holder with a strobe prism
- ▶ Features a blinking strobe prism with an LED light that flashes every 0.5-second
- ▶ This prism can be purchased separately (6416-00, page 36)
- ▶ Perfect for low light conditions
- ▶ Tilting axis height is 115 mm
- ► Weighs 1.35 lb (0.62 kg)



Part No. 6402-03-FLB

PART NO.	TARGET COLOR	TARGET SIZE	
6402-03-FLB	Flo Yellow with Black	6 x 9 in	
6402-03-FOB	Flo Orange with Black	6 x 9 in	
6402-03-YLB	Yellow with Black	6 x 9 in	

28



Premier Prism Assemblies

-35 mm to work with Trimble and Zeiss Total Stations









- ▶ Features a -35 mm offset and a prism accuracy of <5 seconds
- ► Mounting base features standard female 5/8 x 11 threads
- ► Tilting holder is constructed of anodized aluminum
- ► Height of the prism in the holder is 100 mm
- ▶ 62 mm silver-coated prism is encased in a heavy-duty canister with M20 threads
- ▶ Weighs 1.75 lb (0.80 kg)
- ▶ Nodal



Part No. 6402-05-FOB

PART NO.	TARGET COLOR	TARGET SIZE	
6402-05-FOB	Flo Orange with Black	6 x 9 in	
6402-05-YLB (shown)	Yellow with Black	6 x 9 in	

Premier Prism Assemblies

-30 and 0 mm to work with Nikon, Topcon & Sokkia Total Stations









FEATURES & BENEFITS

- ▶ 62 mm copper-coated prism is encased in a heavy-duty canister with M20 threads
- ► Features a -30 and 0 mm offset
- ► Height of the prism in the holder is 100 mm
- ▶ Tilting holder is constructed of anodized aluminum
- ▶ Prism accuracy of <5 seconds
- ► Mounting base features standard female 5/8 x 11 threads
- ▶ Weighs 1.75 lb (0.80 kg)



Part No. 6402-06-YLB

PART NO.	TARGET COLOR	TARGET SIZE	
6402-06-FLB	Flo Yellow with Black	6 x 9 in	
6402-06-FOB	Flo Orange with Black	6 x 9 in	
6402-06-YLB (shown)	Yellow with Black	6 x 9 in	

Standard Prism Assembly

Contractor Series 62 mm prism assembly









FEATURES & BENEFITS

- ► Features a 62 mm coppercoated canister type prism
- ➤ Water-resistant and has a M20 universal mounting thread
- ▶ Tilting holder is powderpainted die cast aluminum
- ► Uses a simple but proven locking system
- ► Mounted in either 0 or -30 mm offset positions
- ▶ Tilting axis height is 115 mm
- ▶ Weighs 1.35 lb (0.62 kg)



Part No. 6402-10-FOB

6402-10-FOB — Prism Assembly in Flo Orange with Black 6402-10-FLB — Prism Assembly in Flo Yellow with Black 6402-10-YLB — Prism Assembly in Yellow with Black





PRISMS AND ASSEMBLIES

GEOPRISM: Surveying Prism

Swiss Style Prism Assembly









FEATURES & BENEFITS

- ▶ This high-quality GPH1 Swiss-style prism assembly features a copper coated prism for consistent results and a removable target
- ▶ Metal prism holder
- ▶ Reversible target (long and short range, long range shown)
- ► Coating: Copper High Reflex coating and anti-reflex on front
- ▶ Offset: -34 mm, Nodal
- Diameter: 64.9 mm
- ▶ Centring accuracy: 1 mm
- ▶ Carrying case included
- ▶ Height: 86 mm
- ▶ Weighs 1.32 lb (0.60 kg)

GEOPRISM — Surveying Prism with Metal Housing



Prism Assembly: Tilting Single

Swiss Style Prism Assembly









- ▶ Includes copper-coated 62
- ▶ -30 mm offset aluminum prism holder, sealed with a rugged corrosion-proof

mm prism (6411-02)

- electrostatic powder paint coating
- ▶ Target Size: 4.75" x 4.75"
- ▶ Weighs 1.50 lb (0.68 kg)

6440-00-FOR — Single Prism Tilting Assembly



Prism Assembly: Nodal Point

-34 Swiss Style Prism Assembly









FEATURES & BENEFITS▶ -34 mm offset prism

- ▶ 62 mm diameter copper coated prism
- ▶ Quick Release
- ▶86 mm Height
- ► Weighs 0.92 lb (0.42 kg)



6406-00 — Nodal Point 62 mm Prism Assembly





30

PRISMS AND ASSEMBLIES



Prism: Sliding, Tilt Reflector

Use with Prism Pole or Site Rod









FEATURES & BENEFITS

- ▶ Attaches to the bottom of the graduated section of a pole so heights can be taken close to the ground
- Includes a, large, 2.5 inch (63.5 mm) silver-coated
- prism with protective rubber
- ▶ 0 offset and 40-min leveling vial
- ▶ Tilts in 15° increments, spring locked
- Large easy-to-use clamping knob
- ▶ Targets made of fluorescentyellow translucent polycarbonate
- ▶ Use with prism pole or site
- ▶ Weighs 0.81 lb (0.37 kg)



Part No. 6455-00

6455-00 — Sliding Prism with Tilting Reflector



Prism Assembly: Tilting Triple

Complete system is perfect for longer distances









FEATURES & BENEFITS

- ▶ Made from orange polycarbonate with metal inserts and an aluminum voke
- ▶ Holds one to three prisms, is compatible with most screwin prisms
- ▶ Has a peep sight for pointing the holder, perfect for longer distances
- Includes three sealed coppercoated 62 mm prisms in black canisters (6411-02-BLK)
- ▶ 0 and -30 mm prism offset
- ▶ Weighs 2.70 lb (1.23 kg)



Part No. 6341-00

6341-00 — Tilting Triple Prism Assembly 6341-11 — Tilting Triple Prism Target



Prism Assembly: Nodal Point

62 mm can be offset to -40 mm







FEATURES & BENEFITS

- ▶ The import assembly features a polycarbonite holder, three prism offset positions, 0, -30 and -40 (nodal)
- ▶ The 62 mm prism is silvercoated and has a <5-second accuracy
- ▶ The height to center of glass: 0.33 ft (100 mm)
- ▶ The reversible non-tilting metal target comes in orange & white and black & white
- ▶ Weighs 1.45 lb (0.66 kg)



Part No. 6400-10

6400-10 — Nodal Point 62 mm Prism Assembly



Prism Assembly: Nodal Point

Eclipse 62 mm can be offset to -40 mm or -30 mm









6400-00

6410-00

6410-018

FEATURES & BENEFITS

- ▶ The Eclipse[™] prism assembly features a water-resistant, nitrogen-charged, 62 mm prism canister and reversible
- ► Can be set at a -40 mm, which offers optimal angle measurements, even when tilting in either the horizontal or the vertical axis
- ▶ Height to center of glass: 0.38 ft (115 mm)
- ▶ -30 mm adapter is included ► Weighs 1.15 lb (0.52 kg)



6400-00 — Eclipse 62 mm Nodal Point Prism Assembly 6410-00 — -30, -40 Offset Eclipse Prism Holder 6410-018 — 0 Offset Adapter for Eclipse Prism Assembly





Prisms: Mini and Stakeout







- ▶ Here's a versatile prism system in a small package
- Assembly features a 25 mm copper-coated prism, for fog prevention, a tilting holder, with friction axis, 0 or -30 mm offset Can be mounted on a prism pole or tribrach at three heights: 70 mm, 100 mm, 115 mm, or can be hand-held using the plumb bob bracket or with S-hook for guick attachment to plumb bob
- ▶ Includes a 40-minute adjustable circular center or side mounted vial
- ▶ Also included a point for stake-out work, and a system bag with belt loop
- ▶ Powder painted flo orange
- ▶ Weighs 0.34 lb (0.15 kg)



6200-10-FOR — Mini Prism System with Center Vial 6200-11-FOR — Mini Prism System with Side Vial (shown)



- ▶ The 25 mm Stakeout Prism Assembly features 'site cones' that improve vertical angle pointing — the site cones double as tilting-axis lock knobs
- ▶ Adjustable 40-min vial is mounted on the front side and is easy to see and simple to adjust
- Includes carrying case
- ▶ Weighs 0.30 lb (0.14 kg)



PART NO.	OFFSET	COLOR	
6405-10-FOR	0 / -30 offset	Flo Orange	
6405-12-FOR	-17.5 offset (Nodal)	Flo Orange	
6405-13-FLY	-17.5 offset (Nodal)	Flo Yellow	

6405-10-FOR

just one person

Add a standard

5/8 x 11 extension

▶ Weighs 2.25 lb (1.02 kg)

▶ The Mini Prism Mono Pod Kit forms a stable

base with your 6000-Series Mini Prism

▶ Kit is easy to set up and can be used by

as builts, and many other applications

to the kit to achieve heights to four feet

▶ Ideal for: construction surveys, inspections,

▶ Prism not included – sold separately,

- ▶ The Mini Stakeout Prism with Site Cones features a 25 mm, copper-coated prism, aluminum double yoke construction with tilting coaxial target
- ▶ Two on-board 130-minute vials top and bottom
- Includes replaceable plumb bob point
- ▶ 0 and -30 mm offset
- Includes carrying case
- ► Weighs 0.62 lb (0.28 kg)

- ▶ The white site cones on X and Y axis of the assembly help improve centering of your instrument's crosshairs for vertical and horizontal pointing
- ▶ Used in four height configurations: 50 mm, 100 mm, 115 mm and 150 mm, top or bottom of the pole, handheld, or tribrach mounted
- ▶ Choose between 0/-30 mm or -17.5 mm (nodal) offsets
- ▶ Weighs 0.80 lb (0.36 kg), 1.30 lb (0.59 kg) with heavy-duty point



6405-11-FOR — Stakeout Mini Prism Kit - 0 / -30 mm offset - Flo Orange 6405-11-FLY — Stakeout Mini Prism Kit - 0 / -30 mm offset - Flo Yellow 6405-13-FLY — Stakeout Mini Prism Kit - Nodal -17.5 mm offset









6405-01-FOR — 25 mm Stakeout





PRISMS, SLIDING AND PIN POLE KITS



Prism System: Tilting Mini









FEATURES & BENEFITS

► The EclipseTM mini system includes: a Mini Tilting Prism; plumb bob attachment;

Mini Bob Prism Mount; Point, and Belt Case

- ▶ 0 and -30 offsets
- ▶ Black hardware
- ▶ Case included
- ▶ Weighs 0.30 lb (0.14 kg)

6450-00-BLK — Tilting Mini Prism System



Prisms: Sliding and Pin Pole Kits

Site cones double as locks







- ▶ This Euro-Style Pole System features a 40-minute adjustable vial, white sight cones and a 5/8 x 11 adapter for standard prism poles (for height of 115 mm)
- ▶ All 30 cm sections are anodized aluminum
- ▶ A carrying case is also included
- ▶ Weighs 1.60 lb (0.73 kg)





OFFSET

The sliding 360° Prism Kit allows for quick shots in confined line-of-sight situations and allows for more precise height measurements. Easily find the right shot at the right height!

The included adapter allows for easy connection to controllers, making it great for handheld use. Use one or all four pin pole sections for the height/portability you need.

- ▶ The prism assembly slides on 9-mm-diameter solid steel pin poles, graduated in cm
- The four solid yellow pole sections have cm grooves that the ball-detent in the prism assembly will automatically center on
- ▶ Replaceable stainless steel point
- ▶ The assembly is composed of seven 12.7- mm diameter silver-coated mini-prisms in a 360° configuration
- ▶ Prism offset is +2mm
- ▶ Adjustable circular vial is 40-minute
- ▶ Clamp screw locks the prism assembly anywhere on the pole
- ▶ Data collector adapter and carrying case are included
- ▶ Weighs 1.70 lbs (0.77 kg)

5910-24 — Sliding 360° Prism Kit





PART NO.

5910-01-ARD

5910-02-ARD

0 / -30 offset

-17.5 offset (Nodal)



PRISMS, SLIDING AND PIN POLE KITS

Prisms: Sliding and Pin Pole Kits

Site cones double as locks







- ▶ Prism assembly slides up and down the pin pole
- Features a 25 mm, 0 offset silvercoated prism and a high quality aluminum holder
- ► Kit includes four 1-foot (30.5-cm) pole sections each with a 0.50-ft (15.24-cm) mark
- ▶ Site cones double as locks
- ▶ 40-minute adjustable vial on prism
- ▶ Prism includes an adapter so it can be used on any pole or tribrach adapter with 5/8 x 11 threads
- ▶ A system bag is also included
- ▶ Weighs 1.40 lb (0.63 kg)







5910-05 — Feet, 0 Offset (shown) 5910-06 — Metric, 0 offset



- ▶ This Reflector Pin Pole kit is ideal for use with reflectorless total station instruments
- ▶ The target holder is machined anodized aluminum and allows the target to tilt 360°
- ▶ 40-minute vial is built in
- ▶ Comes with four aluminum 30-cm pole sections, prism and system case
- ▶ 5 cm point is a special three-piece nonconductive design
- ▶ Weighs 1.45 lb (0.66 kg)



5910-10 — Reflector Pin Pole Kit



- ▶ The 12.2 mm OD pin pole features three sections each 60 cm in length to achieve 5.91 ft (1.8 m); each color section (red or white) is 10 cm in length
- ▶ An adjustable 40-minute circular vial is built in to the prism holder
- ▶ 25 mm sliding prism system features a silver-coated prism with a 0 offset
- ▶ The holder easily slides up and down the pole, the knobs lock in height and tilt they also double as vertical angle targets
- ▶ Other features include a replaceable stainless steel point on the pole, accessory kit with plumb bob hook and cone for attachment to the prism for handheld applications
- ▶ System Bag included
- ► Weighs 1.95 lb (0.90 kg)



6600-10 — Pin Pole with Sliding 25 mm Prism System



WALLEYE AND MINI PRISMS



Walleye Prism System

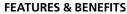
Lightweight and inexpensive, made to be set up and left for extended periods











- ▶ The Walleye™ Prism System accommodates a full size 62 mm prism (6411-03-BLK) for long range applications or when a larger prism is needed
- ▶ Rain hood helps keep the prism clean to ensure continual measurements over a long measuring cycle
- ▶ The flat bottom of the L-Bracket is a large 2.3 x 3.4 inch (58.24 x 86.36 mm) with five holes for mounting to a variety of surfaces
- ▶ Components available individually so you can configure your specific needs
- ▶ The system is compatible with all M20 screw-in type prism canisters
- Center pivot hole is 3/8 inch (9.5 mm), the four screw holes are 4.5 mm OD
- ▶ Features include a -40 mm offset, \pm 2 mm, ability to pivot in two axes, stainlesssteel locking
- ▶ System weighs 1.55 lb (0.70 kg)



6603-00



PART NO.	DESCRIPTION	
6603-00	Complete Walleye Prism System with Prism and 5/8 x 11 Adapter	
6603-01	Complete Walleye Prism System with Prism and M8 Adapter	
6603-00-050	L-Bracket Assembly Only	
6603-00-005-TMB	Rain Hood Only	
6603-01-051	M8 Adapter with Screws and Washer	.

Mini Prisms

Lightweight and inexpensive, made to be set up and left for extended periods







- ▶ Features a 60 mm diamond pattern sheeting and a 2 mm offset
- ▶ Use for distances up to 492 ft (150 m)
- ▶ Feature an 86 mm height
- ▶ Fits Swiss-style male tips or Quick Release adapters
- ▶ Weighs 0.17 lb (0.08 kg)

- ▶ Features a 60 mm diamond pattern with Crosshairs sheeting and a 2 mm offset
- ▶ Use for distances up to 492 ft (150 m)
- ▶ Features an 86 mm height
- ▶ Fits Swiss-style male tips or **Quick Release adapters**
- ▶ Weighs 0.15 lb (0.07 kg)

with Crosshairs



▶ Use for distances up to 492 ft (150 m)

- ▶ Features a 25 mm mini prism for longer distances up to 2,000 ft (609.6 m)
- ▶ Features an 86 mm height
- ▶ Fits Swiss-style male tips or Quick Release adapters
- Offset 17.5 mm
- ► Weighs 0.23 lb (0.10 kg)



6600-04 — Small Tilting 25 mm Mini Prism

6600-01 — Small Tilting Mini Prism - Diamond Pattern

- ▶ This Mini Prism series is ideal for deformation and mining surveys or wherever permanent mounting is needed
- ▶ This design makes mounting and pointing easy on uneven surfaces
- ▶ Mounting Arm allows tilt up to 240 degrees and Prism mount allows 360 degrees rotation
- ▶ Rechargeable battery
- ▶ The two Mounting holes are spaced 1.75" (44.4mm) apart
- ▶ Mounting holes are 0.328" (8.3mm) diameter
- ▶ Two Prism mounting holes, spaced 1.75" (44.4mm) apart
- ▶ Pivot and Prism mounting bolts are 8MM stainless steel with lock washers
- ▶6mm Hex wrench included
- ▶ Rain Hood included with 6603-05



PART NO.	PRISM SIZE	COATED	WEIGHT	
6603-05	62 mm	Silver	1.15 lbs (0.52 kg)	
6603-06	25 mm	Copper	0.50 lbs (0.23 kg)	

- ▶ The 25 mm copper-coated prism is permanently bonded to the holder making it water and dust proof
 - ▶ Features a black anodized aluminum holder
 - ▶ Tilting screw uses an 8 mm hex wrench to loosen and tighten it
 - ▶ Mounting hole is 10.3 mm (0.406 inch) in diameter
 - ▶ Design makes mounting and pointing simple
 - ▶ -25 mm offset
 - ▶ Weighs 0.45 lb (0.20 kg)



6600-02 — 25 mm 'L-Bar' Copper-Coated Mini Prism



- ▶ The 25 mm silver-coated prism is permanently bonded to the holder making it water and dust proof
- ▶ Features a black anodized aluminum holder
- ▶ Tilting screw uses an 8 mm hex wrench to loosen and tighten it
- ▶ Mounting hole is 10.3 mm (0.406 inch) in diameter
- ▶ Design makes mounting and pointing simple
- ▶ -25 mm offset
- ▶ Weighs 0.45 lb (0.20 kg)



6600-05 - 25 mm 'L-Bar' Silver-Coated Mini Prism







PRISM ASSEMBLIES AND ACCESSORIES, ADAPTERS

Prism: Dual Adjustable

Allows accurate measurements from two or more directions or stations









FEATURES & BENEFITS

- For mining, tunneling, monitoring and rail
- Minimal horizontal angle is 84° (Hex tool included)
- ▶ Compatible with standard surveying 5/8 x 11 accessories

6603-03 — Adjustable Dual Prism

▶ Holders can be stacked for more than two prisms or an GNSS Receiver can be connected on the top 5/8 x 11 stud so an GNSS measurement can also be made

- Includes two 62 mm silver coated, water-resistant prisms, accuracy < 2 arc seconds
- ▶ Prism holder is machined from 303 stainless-steel
- ► Zero (0) prism offset, ±1 mm
- ▶ Weighs 2.60 lb (1.18 kg)



6603-03

Prism Assembly

▶ 62 mm Nitrogen filled prism with hermetically sealed canister

Components

► Features <5-second accuracy



Customize your own prism solution

▶ 62 mm copper-coated prism with sealed canister

► Features <5-second accuracy

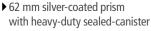




▶ 62 mm silver-coated prism with heavy-duty sealed canister ▶ Features <5-second

accuracy





▶ Features <2-second accuracy



6411-04-BLK



- ▶ 62 mm silver-coated strobe prism
- ▶ Features 0.5-second flash
- ► Sanyo CR 1/3N Battery

6416-00

6411-00







▶ Weighs 0.06 lb (0.03 kg)

6020-01





- ▶ 25 mm silver-coated prism in a canister
- ▶ Weighs 0.06 lb (0.03 kg)





Monitoring Accessories

Aluminum plates for anchoring

- ▶ Wedge-shaped aluminum plate features a 12.5 mm prism
- ▶ Plate can be fixed with special adhesive on to the pavement
- ▶ Dimensions: 10 x 10 x 2 cm (3.94 x 3.94 x 0.79 inches)

▶ Weighs 0.62 lb (0.28 kg)





4 520 800 — 12.5 mm Street-Mountable **Building Monitoring Prism System**



- ▶ Anodized aluminum plate
- ▶ Three key holes for screws to mount the plate
- ▶ With 5/8 x 11 threaded stud for Tribrach adapter centered on the plate
- ▶ Weighs 1.81 lb (0.82 kg)

See website for Installation Data



2072-51 — Screw Mounting Column Plate

▶ Anodized aluminum plate

- ▶ The three bottom anchor bolts are embedded in concrete during installation
- ▶ With 5/8 x 11 threaded stud for Tribrach adapter centered on the plate
- ▶ Weighs 2.29 lb (1.04 kg)

See website for

Installation Data

2072-52 — Column Plate



Quick Release Adapters and Rebar Bolts

▶ 6601-Series Quick Release Adapters

with machined threads that attach

are made of T-303 stainless steel

to corresponding Anchor Bolts

or the 6602-Series rebar bolts

Lightweight and inexpensive, made to be set up and left for extended periods



- ► Measures ³/₄ x 9.9 inches (19.05 x 251.46 mm) long
- Includes a hex bolt used to hammer the bolt in to the surface
- ▶ Once installed, remove the hex bolt and install the 6601-Series adapter of your choice
- ▶ Choose between 3/8 x 16, M8 or M12 thread patterns
- ▶ Weighs 1.25 lb (0.57 kg)

6602-01 — Rebar Bolt 3/8 x 16 Threads 6602-02 — Rebar Bolt M12 Threads 6602-03 — Rebar Bolt M8 Threads





6601-01 — 1/4 x 20 Threads

6601-02 — 3/8 x 16 Threads

▶ Weighs 0.10 lb (0.05 kg)

6601-03 — M8 Threads 6601-04 — M12 Threads

TRIBRACH ADAPTERS AND PRISM HOLDERS





GeoDesy: premier technology









Tribrach Adapter

- ▶ Height: 136.2 mm
- ▶ Weighs 0.88 lb (0.40 kg)



FPT144-BLK — Traverse **Tribrach Adapter & GPS Carrier** w/ Swiss-Style Locking Pin



Fixed Tribrach Adapter

- ▶ Height: 145.5 mm
- ▶ Weighs 1.10 lb (0.50 kg)

Adapter with 5/8 x 11 Stud





Tribrach Adapter

- ▶ Height: 40 mm
- ▶ Weighs 0.62 lb (0.28 kg)



FPT247-BLK — Fixed **Tribrach Adapter & GPS** Carrier with 5/8 Stud

Tribrach Adapter

- ▶ Includes rotating lock screw
- ▶ Height: 32 mm
- ▶ Weighs 1.10 lb (0.50 kg)



A455 — Tribrach Adapter with Rotating Lock Screw



Tribrach Adapter

Non-Rotatable

▶ Height: 22.5 mm

► Weighs 0.66 lb (0.30 kg)



A452 — Non-Rotatable 5/8 x 11 Tribrach Adapter



- ▶ Height: 23 mm (slim)
- ▶ Rotating, Friction
- ▶ Weighs 0.79 lb (0.36 kg)



A458 — Rotatable Tribrach Adapter

Tribrach Adapter

- ▶ Height: 32 mm
- ▶ Rotating, Friction, Rotatable
- ▶ Weighs 1.06 lb (0.48 kg)



A456 — Tribrach Adapter



GeoDesv

Concentric Circle Reticule instead of Cross Reticule – IP65 Rated

▶ Operating Temperature: -20°C to +50°C

▶ Shortest focal distance: 0.35 mm

▶ Magnification: 2x

Accuracy: 0.5 mm/1.5 m

▶ Vial Sensitivity: 45"/2 mm

▶ Weighs 1.41 lb (0.64 kg)

▶ Image: Erect

▶ Height 100 mm

▶ Bayonet style tip









▶ Shortest focal distance: 0.35 mm

- ▶ Operating Temperature: -20°C to +50°C
- ▶ Magnification: 2x
- ▶ Image: Erect
- ▶ Height: 136.2 mm
- Accuracy: 0.5 mm/1.5 m ► Vial Sensitivity: 45"/2 mm
- ► Swiss-Style quick lock pin
- ▶ Weighs 1.41 lb (0.64 kg)



RT481WON-BLK — Rotatable Prism **Holder with Optical Plummet and** Swiss-Style Locking Pin



RT482WON-BLK — Rotatable Prism **Holder with Optical Plummet and Bayonet Tip**



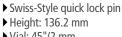
- ▶ Shortest focal distance: 0.35 mm
- ▶ Operating Temperature: -20°C to +50°C
- ▶ Vial Sensitivity: 45"/2 mm
- ▶ Magnification: 2x
- ▶ Image: Erect
- ▶ Height 70 mm
- Accuracy:
- 0.5 mm/1.5 m
- ▶ 5/8 x 11 threaded stud
- ▶ Weighs 1.23 lb (0.56 kg)

RT484WON-BLK — Rotatable Prism **Holder with Optical Plummet and** 5/8 x 11 Threaded Stud



GeoDesy

Prism Holders



► Weighs 1.21 lb (0.55 kg)



Plummet with Swiss-Style Locking Pin



- ▶ Height: 100 mm
- ▶ Vial: 45"/2 mm
- ▶ Weighs 1.21 lb (0.55 kg)



RT482W-BLK — Rotatable Prism Holder without Optical Plummet with Bayonet Tip



▶ Height: 70 mm

▶ Weighs 1.06 lb

(0.48 kg)











RT484W-BLK — Rotatable Prism Holder without Optical Plummet with 5/8 x 11 Threaded Stud





NEW Tribrach Technology: High Precision Laser Tribrachs








Part No. 2152-06-BLK



This tribrach is green in more ways than one — it includes a rechargeable, replaceable battery. Most laser tribrachs' batteries have to be replaced in less than an hour, but this one can be used continuously for 6-7 hours.

This new High Precision tribrach is available with either a red or green laser. The green laser is easily visible in extremely dark conditions and also in extremely bright, sunny conditions, making it ideal for surveyors doing work from tunnels to bridges.

SECO offers Geodesy by SECO tribrachs in two different models; High-Precision and Standard-Precision.



FEATURES & BENEFITS

- ▶ One rechargeable, replacable battery pack is included
- Other battery packs available (sold separately)
- ▶ Up to 7 hours of continuous operation without battery charge or replacement
- ▶ Battery level indication
- ▶ Green and Red laser version
- ▶ High contrast laser dot

- ► Laser dot size: 1.5mm over 1.5 meters or equivalent in imperial
- ▶ 1mm at 1.5m centering accuracy
- ► Micro USB charging, cable included
- ▶ 3cc (1 arc sec) Geodesy by Seco MOM Tribrach
- ▶8' vial
- ► Operating teperature -10C -+50C (14F - 122F)

- Laser class: Class 1M laser
- ▶ Battery: 500mAh Li-Po battery
- ► Charge temp: 0°C 45°C
- ➤ Operating teperature -10C -+50C (14F -122F)
- ▶ Operating height: 0.3m-5m operation
- ▶ Vial: 8' circular
- Connection: 5/8 x 11
- ▶ IP 65 ruggedness rating

2154-04-BLK — High-Precision Green Laser Tribrach 2154-02-BLK — High Precision Red Laser Tribrach 2154-BATT — Replaceable, Rechargeable Battery Pack





Quality European-made tribrachs allows your equipment to stay steady



FEATURES & BENEFITS

- ▶ SECO now offers Geodesy-MOM tribrachs in two different models; our High-Precision tribrach and now the Standard-Precision tribrach
- ▶ European-made with a precise and repeatable locking mechanism for fast and solid accessory connection
- ▶ A center line on each of the leveling screws allows the user to balance the lengths of the leveling screws
- ► All tribrachs feature 5/8 x 11 threaded base plates and 8-minute circular vials
- ▶ High-precision tribrachs feature an error in angle measurement (hysteresis) is under 3 cc (60 Ncm torsion moment and 12 kg vertical load), standard tribrach is 5 cc
- ➤ The 2152-06-BLK has a shortest focus distance of 0.35 m and an accuracy of 0.5 mm / 1.5 m
- ▶ Features 2X magnification and an erect image
- ► Operating temperature is -20°C to +50°C (-4°F to +122°F)
- ▶ IP 65 ruggedness rating



Part No. 2152-06-BLK



2152-06-BLK — High-Precision Tribrach with Optical Plummet 2153-06-BLK — High-Precision Non-Optical Plummet Tribrach

2152-07-BLK — Standard Precision Tribrach with Optical Plummet 2153-07-BLK — Standard Precision Non-Optical Plummet Tribrach



TRIBRACHS AND ADAPTERS



Tribrachs & Adapters

Contractor-series tribrachs and adapters









- ▶ Bright 650-nm focused red laser dot
- ▶ Circular vial w/ 8-minute sensitivity
- ▶ Standard three-prong forced centering with center lines
- ▶ Included is a standard 3 volt CR2 lithium battery
- ▶ Weighs 1.65 lb (0.75 kg)
- Laser class 2
- ▶ These tribrachs do not fit Trimble "S6" Series Instruments

- ▶ The Optical Plummet Twist Focus Tribrach features twist focus (2.5X mag) and leveling screws with center line
- Features an 8-min vial, three-prong forced centering and a 5/8 x 11 base
- ▶ Tribrach has a focusing range of 1.5 to 50 ft (0.5 to 15 m)
- ▶ These tribrachs do not fit Trimble "S" Series Instruments
- ▶ Weighs 1.85 lb (0.84 kg)



▶ Allows adjusting of prism height by moving the threaded brass insert in the adapter

Fits all tribrachs

▶ Weighs 1.91 lb (0.87 kg)

▶ 50-75 mm



2153-02-BLK — Laser Tribrach



2152-04-BLK — Tribrach with Optical Plummet 2153-04-BLK — Tribrach w/o Optical Plummet



2071-00 — Prism H.T. Adapter



- ▶ This adapts retro prisms to Swiss style tribrachs and has a removable Zeiss plug and locking screw
- ▶ Fits all tribrachs
- ▶ Weighs 1.75 lb (0.80 kg)
- ▶ Height 34.5 mm



- ▶ This rotating friction top tribrach adapter allows the prism to be pointed after installation in the tribrach
- Fits all tribrachs
- ▶ Weighs 0.90 lb (0.41 kg)
- ▶ Height 32 mm



▶ Use adapter for mounting retro prisms and tripod mounted target systems

- ▶ Fits all tribrachs
- ▶ Weighs 0.50 lb (0.23 kg)
- ▶ Height 24.5 mm



2070-00 — Rotating Tribrach Adapter



2020-00 — Rotating Tribrach Adjuster



2010-00 — Fixed Tribrach Adapter



- ▶ Use for adjusting optical plummet tribrachs and tribrach bubbles
- ▶ Machined black anodized aluminum features a 2-minute bubble
- ▶ Weighs 1.30 lb (0.59 kg)



2002-00 — Tribrach Adjuster



- ▶ Check and adjusting optical plummet tribrachs in the office
- ▶ Precision-machined, black anodized aluminum
- ▶ Weighs 0.70 lb (0.32 kg)



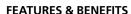
2001-00 — Tribrach Adjusting Cylinder



European Style Tribrach

Choose with or without Optical Plummet





- ▶ This tribrach features 2X magnification and a twist focus
- ▶ Its reticule is composed of two small concentric circles
- ▶ With a sighting distance of 0.3 m to 15 m, the tribrach has an accuracy of 0.5 mm per 1.5 m
- ▶ Locking forced-centering knob and a 5/8 x 11 base and an 8-minute circular vial
- ▶ Choose with or without an optical plummet
- ▶ Weighs 1.55 lb (0.70 kg)



Part No. 2152-05-BLK

2152-05-BLK — European-Style Tribrach with Optical Plummet 2153-05-BLK — European-Style Tribrach Non-Optical Plummet Tribrach



Traverse Tribrach Adapter

Compatible with all 24.9 mm bayonet base prisms



FEATURES & BENEFITS

- ▶ The optical plummet is twistfocus with 2.5X magnification
- ▶ 60-second adjustable plate vial
- ▶ Precision-machined axis rotates 360°
- ▶ Compatible with all prisms with a 24.9 mm bayonet base
- ▶ The adjustable height is 100 to 120 mm — fits all standard three-prong tribrachs
- ▶ Over point accuracy is 0.5 mm at 1.5 m
- ▶ Weighs 1.70 lb (0.77 kg)



Part No. 2153-10-BLK

2153-10-BLK — Traverse Tribrach Adapter



TRAVERSE TRIBRACH KITS

Single Prism Traverse Kit

Target, glass and plummet all in one hard-shell case











FEATURES & BENEFITS

- ▶ Includes a 62 mm prism with silver-coated canister (6400-10, see page 31)
- ▶ The adjustable (and reversible) tilt target has a sighting collimator for precise pointing and has 0, -30, and -40 offsets
- ▶ The kit comes with a rotating tribrach adapter (2153-10, see page 39) that is compatible with all prisms with a 24.9 mm bayonet base
- ▶ Features a 2.5X twist focus optical plummet and a 60-second adjustable plate vial

- ▶ Prism has <5 arc seconds angle deviation
- ▶ The adapter has a precision machined axis that rotates 360°
- ▶ The height is 180 to 200 mm and over the point accuracy is 0.5 mm at 1.5 m
- ▶ Also included is a tribrach (2153-04, see page 39) which features three screwleveling with center line, an 8-minute circular vial, and 5/8 x 11 base thread
- ▶ Includes hard shell case
- ► Weighs 9.95 lb (4.51 kg)



2159-01-BLK

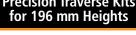
2159-01-BLK — Single Prism Traverse Kit 2159-050 — Hard Shell Traverse Carrying Case (included in kit or sold separately)



Precision Traverse Kits for 196 mm Heights

Perfect companion for Trimble Total Stations

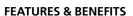


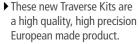


2159-06

Precise

Traverse Kit





- ▶ Prism holder is all metal with a standard Swiss type push button quick release that will also work with all Swiss type poles.
- ▶ Target is reversible for short or long range applications
- ▶ Rotating Adapter has a 2X magnification optical plummet with a plumbing accuracy of 0.5mm/1.5M with a 45" sensitivity adjustable plate vial.
- ▶ Tribrach is a high precision model with torsional rigidity <1". Circular vial is 8 minutes per 2 mm of movement.
- ▶ Height of the assembly is 196mm, +,-0.5mm from tribrach dish to prism center.
- ▶ Carrying case is a bright orange hard shell with high density foam inserts and backpack straps.
- ▶ Weight 9.95 Lbs



2159-06



2159-07 Precise Traverse Kit

Compatible with Trimble and Leica Total Stations

PART NO.	PRISM SIZE	COATED	OFFSET	
2159-06	62 mm	Copper	-34	
2159-07	62 mm	Silver	-35	



Traverse Kit for 196 mm Heights

For Trimble S6 or Spectra Focus 30/35 series total stations





FEATURES & BENEFITS

- ▶ Preset to a 196 mm height
- Adjustable for taller instruments ranging from 196 mm to 216 mm heights
- ▶ Works with all Trimble® S6 and the Spectra Focus 30/35 instruments
- ➤ Traverse or precise back sight kit includes a 62 mm prism assembly
- ▶ Prism has <5 arc seconds angle deviation and a silvercoated canister to resist fogging
- ▶ Kit comes with a rotating tribrach adapter (2153-10, see page 39) with a 2.5X twist focus optical plummet and a 60-second adjustable plate vial
- ▶ Also included is Europeanmade tribrach (2153-06, see page 38) which features three-screw-leveling with center line, an 8-minute circular vial, and 5/8 x 11 base thread
- ▶ Tilt target has 0 or -30 offsets
- ➤ Over the point accuracy is 0.5 mm at 1.5 m

- ► Adapter has precision machined axis that rotates 360°
- ▶ Kit comes with a bright orange, hard shell carrying case (2159-050, see page 40) with high density foam inserts, nickel plated latches and backpack straps





Part No. 2159-03-BLK



2159-03-BLK — Traverse Kit for 196 mm Heights



Precision Traverse Kit for 155 mm Heights

For Nikon Nivo™ XF, XS and Trimble C3, C5 M3 Total Stations





FEATURES & BENEFITS

- ▶ Preset to a 155 mm height making it compatible with Nikon NIVO™ Series Total Stations
- ► Kit includes a 62 mm prism assembly
- ▶ Prism has <5 arc seconds angle deviation and a silvercoated prism to resist fogging
- ▶ Includes rotating tribrach adapter with a 2.5X pull focus optical plummet and a 45-second adjustable plate vial
- ▶ Adapter has a precision machined axis that rotates 360°

- ▶ Tilt target has 0 or -30 offsets
- ➤ Over the point accuracy is 0.5 mm at 1.5 meters
- ▶ Also included is a (2153-04, see page 39) tribrach which features three-screw-leveling with center line, an 8-minute circular vial, and 5/8 x 11 base thread
- ▶ Kit comes in a bright orange, hard shell carrying case (2159-050, see page 40) which features high density foam inserts, nickel plated latches and backpack straps
- ▶ Weighs 9.95 lb (4.51 kg)



Part No. 2159-04-BLK

2159-04-BLK — Precision Traverse Kit for 155 mm Heights





TRI-MAX® TRIPODS

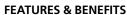
The Tri-Max[®] is the only surveying-grade tripod with certified accuracy – highly recommended for all servo-driven and robotic total stations, 3-D laser scanners or construction lasers.

Tri-Max Tripods

Features positive locking systems







- ▶ The revolutionary design of this tripod series means this tripod will meet ISO standard (12858-2-H) right out of the box, and after years of field use
- ➤ The shape and size of the foot are designed to allow for a solid placement on any terrain
- ▶ Features a round head with large center hole to facilitate an easy set-up over a point
- ▶ The large 'footbed' is there to facilitate solid planting for stability
- ▶ Long lasting fiberglass

- ▶ A retaining system—which prevents leg kick out and accidental falls on slick surfaces—is stored on the inside of the leg and can be left in place when the tripod is not in use
- ▶ The foot is equipped with a replaceable point and a retention loop for use with a safety strap
- ▶ Tri-Max tripods can handle equipment up to 30 kg (65 lb)
- ► Collapsed: 113 cm (44.5 in) except 90560: 54 in (1.37 m)

APPLICATIONS

- **▶** Robotics
- **▶** Scanning
- ▶ Leveling



Part No. 90550

PART NO.	LOCK TYPE	LEGS	WEIGHS	EXTENSION	HEAD	HARDWARE	
90550	Quick Clamp	Fiberglass	17.00 lb (7.70 kg)	71 in (1.8 m)	Flat	Black	
90551	Screw Clamp	Fiberglass	17.00 lb (7.70 kg)	71 in (1.8 m)	Flat	Black	
90553	Dual Clamp	Fiberglass	17.00 lb (7.70 kg)	71 in (1.8 m)	Flat	Black	
90560	Dual Clamp	Fiberglass	20.00 lb (9.00 kg)	91 in (2.3 m)	Flat	Black	

Universal Tri-Max Elevator Tripod

A gear box controls the lift and descent so the center column cannot free fall



90557-050

FEATURES & BENEFITS

- ▶ SECO's Universal Tri-Max® Elevator Tripod features a working height range of 4.10 ft (1.20 m) collapsed to 8.60 ft (2.62 m) extended with the center column at full height
- ► Center column independently lifts 1 meter (90558-050)
- ▶ A gear box controls lift and descent so the center column cannot free fall
- ➤ The 5/8 x 11 mounting head is removable and adjustable in azimuth direction
- ▶ Fiberglass Legs

- ▶ Additional 1 meter section may be added for a total recommended height of 10 ft (3 m) for instruments under 15 lb (6.80 kg)
- Sections can move up or down
- Machined-aluminum elevator column and fiberglass legs makes for a robust and easyto-use laser instrument tripod
- ▶ Stable for instruments up to 25 lb (11.33 kg) under most conditions
- ▶ Weighs 29.00 lb (13.20 kg)
- Collapsed length 53 in

APPLICATIONS

- ▶ Robotics
- **▶** Scanning
- **▶** Leveling



Part No. 90558

90558 — Universal Tri-Max Elevator Tripod 90558-050 — 1 Meter Extension for Universal Tri-Max Elevator Tripod 90557-050 — Tri-Max Wheel Kit 90558-052 — Adaptor Plate, 3/8-16





Short Tri-Max

Standard Tri-Max quality in a smaller size









▶ Leveling




Part No. 90550-S

FEATURES & BENEFITS

- ► The Tri-Max® Short Quick Clamp Tripod features the exact same design and construction as the full-size (90550) Tri-Max but it is more portable
- ▶ Extends to 5.67 ft (1.73 m)
- ➤ Collapses to 3.44 ft (1.05 m)
 ➤ Highly recommended for all servo-driven and robotic total stations and 3-D laser scanners
- ▶ Fiberglass legs
- ▶ Weighs 15.40 lb (7.00 kg)

90550-S — Short Tri-Max





INSTRUMENT TRIPODS

Premier Fiberglass Tripods

Improved quality and stability for more accurate measurements









FEATURES & BENEFITS

- ▶ 6-5/8 inch (16.83 cm) flat head with large center hole (2-5/8 inch, 6.67 cm) to facilitate an easy set-up over a point
- ➤ Foot is equipped with a replaceable point made of hardened steel
- ► Standard 5/8 x 11 threaded brass instrument stud
- ► Snap cap to protect tripod head
- ► Extends to 70.75 inches (179 cm)
- ► Collapses to 43.75 inches (111 cm)
- ▶ Made in North America under strict quality controls
- ▶ Includes a comfortable shoulder strap for carrying over longer distances

APPLICATIONS

▶ Ideal for mounting theodolites, lasers, auto levels, or total stations

PART NO.	LOCKING	LEGS	EXTENDS	COLLAPSES	WEIGHS	COLOR
90582	Dual Lock	Fiberglass	70.75 in (179 cm)	43.75 in (111 cm)	13.60 lb (6.16 kg)	Orange (shown

Extra-Tall Fiberglass Elevator Tripod

Locking leg stabilizers provide greater stability

FEATURES & BENEFITS

- ▶ Tripod has a fully-extended leg and center column height of 12.40 ft (3.80 m) and a collapsed height of 5.97 ft (1.82 m)
- ➤ Features an adjustable center column that gives you 3.7 ft (1.12 m) of lift
- ▶ Lockable leg stabilizer struts, dual clamps, screw clamp and quick clamp, along with dual metal and rubber leg points and handy leg strap create greater stability
- ▶ Detachable round head plate, with a 5/8 x 11 stud, gives your instrument a sturdy platform
- ► Column can hold 66 lb (30 kg) when collapsed, and 15.4 lb (7 kg) when elevating
- Legs and dowels are constructed of fiberglass for durability, strength and resistance to weathering
- ▶ Includes leg straps
- ▶ Weighs 33.10 lb (15.00 kg)

APPLICATIONS

► Use with lasers, scanners, machine control or other instruments



Part No. 5321-17-ORG

5321-17-ORG — Extra-Tall Fiberglass Elevator Tripod

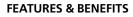


Birch Wood / Fiberglass Hybrid Tripod

Improved kiln dried birch wood / fiberglass hybrid tripod models







- ▶ Combination of hardwood legs with fiberglass dowels provides stability and weather resistance
- ▶ Large aluminum head and leg hinges provide stable mounting base
- ▶ Double banded extension legs and large positive locking quick clamp for extra stability
- ▶ Powder coated wear-resistant metal hardware
- ▶ Aluminum shoe with hardened steel replaceable shoe points
- ▶ Includes: plastic head cap for protection, heavy-duty polywebbing shoulder strap for ease of carrying to the job site (not shown)

Y

Disclaimer: the full-view tripod is a composite photograph for illustrative purposes

PART NO.	MATERIAL	EXTENDED	COLLAPSES	CLAMPING	HEAD	WEIGHT	COLOR	
5302-13-BLK	Wood / Fiberglass	69" (175.26 cm)	43" (109 cm)	Quick Clamp	Triangle	16.5 lb (7.48 kg)	Black	
5302-13-ORG	Wood / Fiberglass	69" (175.26 cm)	43" (109 cm)	Quick Clamp	Triangle	16.5 lb (7.48 kg)	Orange	
5402-13-BLK	Wood / Fiberglass	72" (183 cm)	43" (109 cm)	Twist Locks	Triangle	15.7 lb (7.14 kg)	Black	
5402-13-ORG	Wood / Fiberglass	72" (183 cm)	43" (109 cm)	Twist Locks	Triangle	15.7 lb (7.14 kg)	Orange	



Heavy-Duty Birch Wood Tripods

Improved kiln dried birch wood tripod models







FEATURES & BENEFITS

- ▶ Made of high quality birch hardwood with wide-frame extension legs and 123mm (0.91") dowels
- Large 6.5" (165mm) aluminum head
- ► Twist locks with die cast leg bands for maximum locking
- ▶ Quick clamps, adjustable, for quick sets ups
- ▶ Powder Coated metal ttings
- Aluminum shoe with hardened steel replaceable shoe points
- ► Instrument Fastener brass 5/8-11
- ▶ Includes heavy-duty polywebbing shoulder strap for ease of carrying to the job site (not shown)

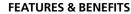
PART NO.	MATERIAL	EXTENDED	COLLAPSES	CLAMPING	HEAD	WEIGHT	COLOR	
5220-13-BLK	Wood	68" (173 cm)	43" (109 cm)	Dual Locks	Round	16.5 lb (7.48 kg)	Black	
5220-13-ORG	Wood	68" (173 cm)	43" (109 cm)	Dual Locks	Round	16.5 lb (7.48 kg)	Orange	
5420-13-BLK	Wood	72" (183 cm)	43" (109 cm)	Twist Locks	Round	15.0 lb (6.82 kg)	Black	
5420-13-ORG	Wood	72" (183 cm)	43" (109 cm)	Twist Locks	Round	15.0 lb (6.82 kg)	Orange	

Aluminum Elevator Tripods

Locking leg stabilizers provide greater stability







- ▶ Aluminum elevator tripods have smooth operating adjustable center columns
- ▶ Black hardware
- ▶ Tough kick-in cleats and points
- ▶ Features a built-in circular vial in the instrument head and safety chains on the legs to prevent slipping on hard surfaces

APPLICATIONS

▶ Ideal for lasers, scanners, machine control or other instruments



Part No. 5321-16-BLK

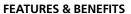
7	1	PART NO.	LOCK TYPE	HEAD	EXTENDS	COLLAPSES	WEIGHS	
		5321-16-BLK	Quick Clamp	Elevator / Round	7.60 ft (2.3 m)	4.26 ft (1.26 m)	16.30 lb (7.39 kg)	

Square Leg Aluminum Tripods

Heavy-duty aluminum square leg tripods offer stability and accuracy







- ▶ Equipped with square outer dowels for a more secure lock
- ▶ These tripods are equipped with a 5/8 x 11 threaded adapter for convenient mounting of instruments
- ➤ They're built to last with heavy construction throughout— and are designed to withstand rigorous field conditions

APPLICATIONS

▶ Ideal for mounting theodolites, lasers, auto levels, or total stations



Part No. 5301-31-BLK



PART NO.	LOCK TYPE	LEGS	WEIGHS	EXTENSION	HEAD	HARDWARE	
5301-31-BLK	Quick Clamp	Aluminum (Square)	9.70 lb (4.40 kg)	64 in (1.60 m)	Triangle / Flat	Black	
5301-31-ORG	Quick Clamp	Aluminum (Square)	9.70 lb (4.40 kg)	64 in (1.60 m)	Triangle / Flat	Orange	

INSTRUMENT TRIPODS AND ACCESSORIES

Round Leg Aluminum Tripods

Sturdy and lightweight tripods for many applications







▶ These tripods accommodate 5/8 x 11 instruments and are

- designed for all types of jobs ▶ Choices include: Flat or dome head, standard, elevator or
- mini tripod size
- ▶ The telescopic legs allow for setup at various heights and are available with orange or black hardware (on some models)

APPLICATIONS

▶ Ideal for mounting theodolites, lasers, auto levels, or total stations



Part No. 5301-21-ORG

PART NO.	LOCK TYPE	LEGS	WEIGHS	EXTENSION	HEAD	HARDWARE	
5301-21-ORG	Quick Clamp	Aluminum (Round)	9.35 lb (4.24 kg)	65 in (1.65 m)	Triangle / Flat	Orange	
5301-21-BLK	Quick Clamp	Aluminum (Round)	9.35 lb (4.24 kg)	65 in (1.65 m)	Triangle / Flat	Black	
5301-25-BLK	Quick Clamp	Aluminum (Round)	7.45 lb (3.38 kg)	63.5 in (1.60 m)	Triangle / Flat	Black	
5301-24-BLK	Quick Clamp	Aluminum (Round)	6.75 lb (3.06 kg)	27 in (68.65 cm)	Triangle / Flat	Black	
5311-21-ORG	Quick Clamp	Aluminum (Round)	7.60 lb (3.45 kg)	63.5 in (1.60 m)	Dome	Orange	
5401-21-BLK	Screw Clamp	Aluminum (Round)	8.13 lb (4 kg)	67 in (1.68 m)	Triangle / Flat	Black	

Tripod Dolly

Moves a tripod quickly to the next shot without breaking down the instrument







FEATURES & BENEFITS

- ▶ Tripod Dolly for all surveying tripods
- ▶ Easily maneuvered through doorways
- ▶ Folds for portability, 25.5"
- ▶ Convenient carrying handle
- ▶ Locking 5" diameter, hard rubber wheels; ball bearing casters with cable guards
- ▶ Adjustable Velcro straps to keep tripod secure
- ▶ Load capacity 132 lbs
- ▶ Weight 17 lbs



Note: Tripod not included with dolly.





Cross Reference Table

Bags and Cases For Instrument Tripods





BAGS	PAGE NUMBER	TRIPODS WILL FIT	
8150-20-ORG	Pg. 67	Every Tripod Except for; 90558, 90560, 5321-17-ORG	
8153-10-ORG	Pg. 67	5321-17-ORG and 5115-00	
8154-00-ORG	Pg. 67	5119-00	
8154-10-ORG	Pg. 67	5300-11 and 5300-12	
8154-11-ORG	Pg. 67	Every Tripod Except for; 90558, 90560, 5321-17-ORG	
8154-12-ORG	Pg. 67	5119-10	

INSTRUMENT TRIPOD ACCESSORIES



Instrument Tripod Accessories

- ▶ Radio antenna tripod with antenna mast gets your radio antenna to the desired heiaht
- ▶ Telescoped to 7.5-ft (2.3-m) and the tripod can be set to 5.5-ft (1.7-m) for a total elevation of 13-ft (4-m)
- ▶ Aluminum with a male 5/8 x 11 tip
- ▶ Hardwood/Fiberglass tripod is SECO's 5302-13-ORG
- ▶ Aluminum tripod is SECO's 5301-21-ORG
- ▶ The antenna mast can be purchased separately to convert your own heavyduty tripod as well
- ► Weighs 19.00 lb (8.62 kg)



5561-20 — Radio Antenna Mast Assembly

5300-11 — Hardwood/Fiberglass

5300-12 — Aluminum (shown)



- ▶ Designed to provide the extra stability required when working indoors on concrete and other hard surfaces
- ▶ Made of heavy-duty aluminum
- ▶ Measures 35 x 35 x 35 inches
- ► (889 x 889 x 889 mm)
- ▶ Collapses for compact storage
- ▶ Rubber o-ring fits over the foot of the tripod for extra stability
- ▶ Weighs 3.00 lb (1.36 kg)





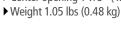
5610-00 — Tripod Stabilizer

- ▶ This Stabilizer helps prevent tripod legs from slipping when used on hard, slick surfaces.
- ▶ Lightweight and portable
- ▶ Collapses to 26 3/8" (67 cm)
- ▶ Opens to a three point star with 26 ½" (67 cm) legs

▶ Two 0.315" (8 mm) hole in each leg, one at 35 cm from center and one at 65 cm.



- ▶ O-rings to hold tripod foot in place
- ► Center opening 1 7/8" (45 mm)



5610-01 — Tripod Stabilizer

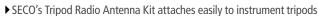




- ▶ Snap locks into a fixed length of 6-feet (1.8-m)
- ► Collapses to 41.5-inches (1-meter)
- Includes a 3.5-inch (8.89 cm) OD plate adapter (5182-002) to attach to any 5/8 x 11 tripod heads
- ▶ Available in standard yellow of fluorescent yellow
- ► Weighs 1.40 lb (0.62 kg)



5139-02-FLY — 6 Foot Snap-Lock Radio Antenna Pole



- ▶ Tripod leg clamp will attach to any tripod leg and ram ball and socket section of clamp quickly. Sets the antenna pole up vertically
- A large washer is included to allow a straight connection to a tripod for a separate setup

▶ Kit consists of three antenna sections that set up the radio antenna pole height to 3.1 ft (0.95 m) above the tripod

▶ Kit bag measures 16 x 6 x 2-inches (40.6 x 15.2 x 5.8-cm)

▶ Weighs 1.90 lb (0.86 kg)



2133-06 — Tripod Radio Antenna Kit



- ▶ Lightweight and portable, keep your tripod level in all surface conditions
- ▶ Simple to use
- ▶ Features cleats to minimize slipping
- ▶ Attached bungee cables enable easy carrying, hanging or placement
- ▶ Sold in packs of three
- ▶ Each weighs 0.29 lb (0.12 kg)



5610-11 — Sta-Level Feet Tripod Stabilizer (w/ Rubber Pads)



- ▶ Works on all ferrous metal surfaces
- ▶ Includes three 5-inch round ceramic magnets
- ▶ Each magnet has a tripod point connection with a bungee strap
- ▶ Handle to remove magnet from surface included
- ▶ Each magnet has 210 pull pounds
- ▶ Kit bag is included



5610-12 — Tripod Anchor Kit





LEVELING ROD ACCESSORIES

Leveling Rod Accessories









- ▶ Use with aluminum leveling rods
- ▶ Weighs 0.50 lb (0.23 kg)



► These replacement rod button kits fit on SECO aluminum leveling rods



7321-050 — Leveling Rod Vial



70014-6 — Round 17 mm Button 70014-7 — Round 13 mm Button w/ Ring



▶ 6-inch long caliper for SVR/Oval rods and CMR ruler



 Adapt the thread size to 5/8 x 11 for mounting prisms on the LR's female adapter
 Weighs 0.20 lb (0.09 kg)



91014 — 6-inch Caliper for SVR/Oval Rods and CMR Ruler



91133 — 5/8 x 11 Double Male Prism Adapter



USL/SVR Hook



▶ Swiss-Style Prism Adapter



91275 — USL/SVR Hook



91259 — Swiss-Style Prism Adapter

91535 — Snap-Tite CR Rod Level



► Snap-Tite® SVR Rod Level



▶ Snap-Tite CR Rod Level



91255 — Snap-Tite SVR Rod Level







- The Leveling Plates (or Turtles as they are commonly known) are cast heavy steel and red powder painted for durability
 Other quality features include chrome plating on the dome, carrying
- handle and ground points

 Use to improve the accuracy of level runs in soft terrain
- ▶ Diameter 5.51 in (14 cm)
- ▶ Diameter of half ball 1.81 in (3 cm)
- ▶ Height of half ball 0.79 in (2 cm)
- ▶ Height of foot to top half ball 2.60 in (6.6 cm)
- ▶ Weighs 4.41 lb (2.00 kg)



▶ 5/8 x 11 Prism Mounting Adapter Kit



91258 — 5/8 x 11 Prism Mounting Adapter Kit



7304-01 — Leveling Plate (Turtle)



- ▶ This bipod features a special head that will hold a rectangular rod
- ▶ The head will fit rods with widths between 1.57 and 2.56 inches



- ► This bipod features a special head that will hold a rectangular rod
- ► The head will fit rods with widths between 2.95 and 3.8 inches
- Depth: 1.75 inches



5217-21-FOR — Leveling Rod Thumb Release Bipod



5217-20-FLY — Invar Rod Thumb Release Bipod



BRACKETS AND LEVELING RODS



SVR Brackets for Laser Receivers

Easily attaches to SVR rods











FEATURES & BENEFITS

▶ Brackets are needed to attach laser sensors to the SVR rod

▶ Top or side brackets are available for all popular laser receiver models

APPLICATIONS

▶ Use with an SVR rod to mount your laser receiver



Part No.

PART NO.	MOUNT TYPE	DESIGNED FOR	
91100	Тор	Universal	
91162	Тор	Storm® HL700/750/450	
91163	Side	Storm HL700/750/450	

'E' Pattern Builder's Rods

Dual-sided lightweight rod











FEATURES & BENEFITS

- ▶ Features a standard 'E' pattern
- ▶ Lightweight aluminum sections are in contrasting white, red and black colors and have round spring-loaded locking buttons
- ▶ Graduations are cm on the front
- ▶ Height scale is in millimeters on the back
- ▶ 7341-45 and -55 models have a standard scale on the back
- Includes a level vial and case

APPLICATIONS

- ▶ Grading **▶** Landscaping
- ▶ Masonry ▶ Site work

Forms

- **▶** Foundations
- **▶** Sewers ▶ Slab work



7341-31

No.	
THE STATE OF	
San Stranger Flash	- n:
(Special)	-11-
E STREET	

PART NO.	LENGTH	GRADS	WEIGHS	
7341-41	4 m	cm	3.10 lb (1.40 kg)	
7341-45	4 m	mm	3.10 lb (1.40 kg)	
7341-51	5 m	cm/mm	3.80 lb (1.73 kg)	
7341-52	5 m	cm / inches	3.80 lb (1.73 kg)	
7341-55	5 m	cm/mm	3.80 lb (1.73 kg)	
7341-56	5 m	UK cm / mm	3.80 lb (1.73 kg)	

Aluminum Builder's Rods

Light and durable anodized leveling rods











FEATURES & BENEFITS

- ▶ These aluminum leveling rods are made of a light and durable alloy
- ▶ The telescopic sections are anodized and silk-screened with moisture-resistant ink
- ▶ Each rod section uses sturdy polycarbonate buttons that lock each section when extended; the height gauge is on the back side
- ▶ Each rod includes a special level and protective bag

APPLICATIONS

- ▶ Grading
- ▶ Masonry
- ▶ Site work
- **▶** Forms
- **▶** Landscaping
- **▶** Foundations
- **▶** Sewers
- ▶ Slab work



Part No. 7321-30

*Replacement buttons	PN: 70014-6 or 70014	1-7 (see nage 48)
replacement buttons	1 N. 7001 T 0 01 7001	f / (See page 40)

PART NO.	SECTIONS	LENGTH	GRADS	WEIGHS	
7321-30	3	9 ft, 9.5 in	8ths	2.40 lb (1.10 kg)	
7301-30	3	9.8 ft	10ths	2.40 lb (1.10 kg)	
7321-40	4	13 ft, 1.38 in	8ths	3.10 lb (1.40 kg)	
7301-40	4	13.12 ft	10ths	3.10 lb (1.40 kg)	
7341-40	4	4 m	5 mm	3.10 lb (1.40 kg)	
7321-50	5	16 ft, 4.75 in	8ths	3.50 lb (1.60 kg)	
7301-50	5	16.4 ft	10ths	3.50 lb (1.60 kg)	

Rectangular-oval shape allows for wide, glare resistant and wear-resistant scales.

LEVELING RODS

Surveyor's Series (SVR) Leveling Rods

Waterproof and wear-resistant











- ► Features a new shorter collapsed length (58.5 inches on 25 ft versions) and a lighter weight
- ► Constructed of strong, rigid fiberglass with reinforcing ribs for added stability
- ► Water-resistant and nonconductive
- ▶ A tight locking mechanism features round buttons that resist jamming from sand and dirt
- ► Includes a ¼ x 20 female adapter in top section

APPLICATIONS

- ▶ Grading
- ▶ Masonry
- ▶ Site work
- **▶** Forms
- **▶** Landscaping
- **▶** Foundations
- **▶** Sewers
- ▶ Slab work



Part No. 98010

Includes carrying case. Order 91411 for replacement carrying case – see page 68

PART NO.	HEIGHT SCALE	LENGTH	GRADS	WEIGHS	
98010	Height Scale	25 ft (7.6 m)	10ths	6.00 lb (2.72 kg)	
98011	Height Scale	25 ft (7.6 m)	8ths	6.00 lb (2.72 kg)	
98012	Height Scale	25 ft (7.6 m)	0.5 cm metric	6.00 lb (2.72 kg)	
98013	Height Scale	25 ft (7.6 m)	'E' metric	6.00 lb (2.72 kg)	
98014	Height Scale	25 ft (7.6 m)	Philly metric	6.00 lb (2.72 kg)	
98015	Dual Scale	25 ft (7.6 m)	8ths / 10ths	6.00 lb (2.72 kg)	
98016	Dual Scale	25 ft (7.6 m)	10ths / Philly Metric	6.00 lb (2.72 kg)	
98017	Dual Scale	25 ft (7.6 m)	10ths / 10ths	6.00 lb (2.72 kg)	
98020	Height Scale	17 ft (5.18 m)	10ths	5.00 lb (2.27 kg)	
98021	Height Scale	17 ft (5.18 m)	8ths	5.00 lb (2.27 kg)	
98023	Height Scale	17 ft (5.18 m)	'E' metric	5.00 lb (2.27 kg)	
98024	Height Scale	17 ft (5.18 m)	Philly metric	5.00 lb (2.27 kg)	
98025	Dual Scale	17 ft (5.18 m)	8ths / 10ths	5.00 lb (2.27 kg)	
98026	Dual Scale	17 ft (5.18 m)	10ths / Philly metric	5.00 lb (2.27 kg)	

Standard/Pro Series (LR) Leveling Rods

Round rod is wind resistant









FEATURES & BENEFITS

- ▶ The LR Series leveling rods are round and easy to handle
- ➤ The LR-STD is available in a 25 ft model in 10ths, inches, and 0.5 cm metric scales
- ► The LR-PRO is larger in diameter so sturdier and easier to read
- ► The LR-PRO is available in 25 ft, 35 ft and 45 ft lengths in feet/10ths/100ths

APPLICATIONS

- ▶ Grading
- Masonry
- ▶ Site work
- **▶** Forms
- **▶** Landscaping
- ▶ Foundations
- **▶** Sewers
- ▶ Slab work



Part No. 90004

Includes carrying case. Order 91402 for replacement carrying case – see page 68

PART NO.	LENGTH	OUTSIDE DIAMETER	GRADS	WEIGHS	
90004	LR-STD 25 ft	1-5/8 inch	10ths	5.00 lb (2.26 kg)	
90009	LR-STD 25 ft	1-5/8 inch	8ths	5.00 lb (2.26 kg)	
90014	LR-STD 7.6 m	1-5/8 inch	Metric	5.00 lb (2.26 kg)	
90022	LR-PRO 25 ft	2 inch	10ths	7.00 lb (3.17 kg)	
90024	LR-PRO 35 ft	2-3/16 inch	10ths	9.00 lb (4.08 kg)	
90026	LR-PRO 45 ft	2-3/16 inch	10ths	10.00 lb (4.53 kg)	

Round design makes the LR

LEVELING RODS AND MAGNETIC LOCATORS



Rectangular Series (CR) **Leveling Rods**

Rounded back corners for better gripping



















Rectangular shape allows for laser detectors to be mounted directly to the rod - no bracket required!

FEATURES & BENEFITS

- ▶ Features a rectangular shape with rounded back corners for better gripping
- ▶ Scale width is graduated to fill the entire face of the rod and measuring scale on the back side that allows for overall height readings
- ▶ For laser detector mounting with no special brackets required
- ▶ Made with strong fiberglass which is waterproof, corrosion-resistant and nonconductive
- ▶ Features 1/4 x 20 female adapter in the top section

APPLICATIONS

- ▶ Grading
- ▶ Masonry
- ▶ Site work
- Forms
- ▶ Landscaping
- **▶** Foundations
- **▶** Sewers
- ▶ Slab work



92001

Includes carrying case. Order 91410 for 8 ft or 91411 for 13 - 20 ft replacement carrying case - see page 68

PART NO.	LENGTH	GRADS	WEIGHS	
92001	8 ft	10ths	3.00 lb (1.36 kg)	
92002	8 ft	8ths	3.00 lb (1.36 kg)	
92021	13 ft	10ths	5.00 lb (2.26 kg)	
92022	13 ft	8ths	5.00 lb (2.26 kg)	
92041	16 ft	10ths	6.00 lb (2.72 kg)	
92042	16 ft	8ths	6.00 lb (2.72 kg)	
92031	20 ft	10ths	7.00 lb (3.17 kg)	
92032	20 ft	8ths	7.00 lb (3.17 kg)	
92026	4.0 m	'E' metric	5.00 lb (2.26 kg)	
92027	4.0 m	0.5 cm metric	5.00 lb (2.26 kg)	
92046	5.0 m	'E' metric	6.00 lb (2.72 kg)	
92047	5.0 m	0.5 cm metric	6.00 lb (2.72 kg)	
92048	5.0 m	British 'E' metric	6.00 lb (2.72 kg)	
92043	5.0 m	Philly metric	6.00 lb (2.72 kg)	

SubSurface® Handheld Magnetic Locators

Built by the team with the most experience in the industry





FEATURES & BENEFITS

- ▶ Both models come with an industry exclusive 7 year warrantv
- ▶ Choose the standard model or the LCD meter model
- ▶ Tube-through construction ensures strength and durability from the bottom tip to the handle
- Overall length: 38.75 in (98.4 cm)
- ▶ The system comes with a padded carrying bag and four alkaline 9-volt batteries two to use and two spares
- ▶ Waterproof from bottom tip to LCD box
- ▶ Weighs 2.00 lb (0.91 kg)

APPLICATIONS

▶ Perfect for locating survey corner markers, PK and Mag Nails, valve and covers, steel and iron pipes, well casings, steel tanks, lost tools or even downed and buried fence lines



ML-1



Hard-shell case is impact resistant ABS plastic construction (ML-1-050, sold separately)

ML-1 — SubSurface Handheld Magnetic Locators Standard Model ML-1M — SubSurface Handheld Magnetic Locators With LCD Meter ML-1-050 — Hard Shell Case for Locators



MEASURING TAPES

Heavy-Duty Pocket Tape

Light weight measuring tools for all situations







- ▶ Rubberized black and high visibility yellow case
- ▶ Positive thumb lock and release action
- ► Lengths vary from 12 ft to 33 ft
- ► Tape made from epoxy paint coated steel

APPLICATIONS

▶ General construction



Part No. 4769-00



PART NO.	LENGTH	WIDTH	GRADS	
4769-00	25 ft	1 inch (32 mm)	10ths	
4769-01	25 ft	1 inch (32 mm)	10ths / Metric	
4769-02	25 ft	1 inch (32 mm)	10ths / 8ths	
4769-03	33 ft	1 inch (32 mm)	10ths	
4769-04	33 ft	1 inch (32 mm)	10ths / 8ths	
4769-06	33 ft (10 m)	1 inch (32 mm)	10ths / Metric	
4769-14	5 m	3/4 inch (19 mm)	m/cm/mm	

Triangular Scale Tapes

Light weight measuring tools for all situations







FEATURES & BENEFITS

- ▶ The Engineer and Architect Scale Tapes are the new standard for scaling plans in the field or office
- ➤ One of the main problems with triangular rules is they cannot easily be taken out on a job site or carried in your pocket
- ▶ The Engineer Scale Tape has all of the 10, 20, 30, 40, 50, 60 scales you would find on a standard Engineer rule
- ▶ Included in the Architect Scale Tape you'll find the following scales: 16, 3, 1 ½, 1, ½, ¼, 1/8, ¾, 3/8, 3/16, 3/32, and 1/16

APPLICATIONS

► Engineering and Architectural construction



Part No. 9006-00

9006-00 — Triangular Engineer Scale Tape 9006-01 — Triangular Architect Scale Tape



Coated Fiberglass and Steel Measuring Tapes

Great in all kinds of weather conditions





FEATURES & BENEFITS

- ► These coated tapes are designed to be used in the field for many years
- ▶ Single sided tape
- ► Choose between PVC-coated fiberglass or nylon-coated steel tape
- ► Features a hook end and fastwinding crank

APPLICATIONS

▶ General construction



Part No. 3003-06



PART NO.	ТҮРЕ	LENGTH	GRADS	
3003-06	PVC-Coated Fiberglass	100 ft	10ths	
3003-07	PVC-Coated Fiberglass	200 ft	10ths	
3003-10	PVC-Coated Fiberglass	30 m	m/cm/mm	
3003-14	PVC-Coated Fiberglass	90 m	m/cm/mm	
3006-06	Nylon-Coated Steel	100 ft	10ths	
3006-07	Nylon-Coated Steel	200 ft	10ths	
3006-10	Nylon-Coated Steel	30 m	m/cm/mm	
3006-11	Nylon-Coated Steel	60 m	m/cm/mm	
3006-17	Nylon-Coated Steel	200 ft	8ths / 10ths (Dual Grad)	
3006-18	Nylon-Coated Steel	200 ft/60 m	10ths / Metric (Dual Grad)	
3006-08	Nylon-Coated Steel	300 ft	10ths	
3003-08	PVC-Coated Fiberglass	300 ft	10ths	

RULERS, CMR RULERS, CASES AND GOPHER POLE



Rhino Ruler® **Engineer's Folding Ruler**

Waterproof fiberglass outlasts wood rulers







FEATURES & BENEFITS

- ▶ Waterproof fiberglass construction prevents common problems that occur with wood rulers such as fading, splintering, and chipping
- ▶ Engraved graduations resist

weather and scratches ▶ Easy-to-fold locking joints are tighter than traditional

folding rulers made of wood allowing for a more accurate measurement along the ruler's length

APPLICATIONS

▶ General construction



4770-00

4770-00 — Rhino Ruler Waterproof Fiberglass Engineer's Folding Ruler - 10ths / 8ths 4770-01 — Rhino Ruler Waterproof Fiberglass Engineer's Folding Ruler - 10ths / Metric



CMR Series Measuring

Designed for one-person measuring

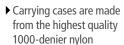


Rulers and Cases

FEATURES & BENEFITS

A versatile tool for fast, accurate, one-person measuring, the CMR Series is the tool for measuring heights, clearances and horizontal distances up to fifty feet

- ▶ The rod is equipped with a female 1/4 x 20 adapter in the top section
- ▶ Made of rugged, nonconductive fiberglass and includes a carrying case and calliper tip





Part No. 90180



PART NO.	LENGTH	WEIGHT	OD	REPLACEMENT CARRY CASE	OD CASE MEASUREMENTS	
90180	25 ft (7.6 m)	5.00 lb (2.27 kg)	1-13/16 inch	91415	3.5 x 65 in (8.89 x 165.1 cm)	
90181	36 ft (11 m)	9.00 lb (4.08 kg)	2-7/32 inch	91416	4.5 x 68 in (11.43 x 172.72 cm)	
90182	50 ft (15.2 m)	12.00 lb (5.44 kg)	2-13/32 inch	91417	4.5 x 76 in (11.43 x 193.04 cm)	

Gopher Pole Wire Installation Tool

Installing wires across ceiling spans is a lot easier with this unique fiberglass pole





FEATURES & BENEFITS

- ▶ With its long, adjustable span of up to 22 feet, the Gopher Pole makes wiring easy in hard-to-reach areas such as suspended ceilings, sub-oors, crawl spaces and attics
- ▶ Ideal for pushing/pulling wire over long spans and acoustic ceiling tiles
- ▶ Telescopes from 4 to 22 feet (1.22 to 6.70 meters) in seconds
- ▶ Features a positivelocking system that won't accidentally collapse
- Features a strong but malleable metal tip that allows for easy shaping of the hook
- ▶ Sturdy and lightweight with no loose parts; constructed of durable non-conductive berglass
- Includes a carrying case

APPLICATIONS

- ▶ Utility Companies
- ▶ Electrical Contractors
- ▶ Electrical Supply Distributors
- **▶** Communications
- ▶ Data Network Solutions
- ▶ Commercial And Industrial Lighting
- ▶ Security Equipment Firms
- ▶ General Interior Construction



Part No. 90520





90520 — Gopher Pole Wire Installation Tool 91415 — Carrying Case





STREAM GAUGE NUMBER PLATES AND HAND LEVELS

Stream Gauges **Plate Numbers**

Sturdy fiberglass assures a long life, will not rust or corrode















FEATURES & BENEFITS

▶ Number plates may be used to customize elevations for a particular application

▶ All stream gauges are 1/8-inch thick and the pre-drilled holes for mounting have a diameter of 1/4-inch

APPLICATIONS

▶ Monitoring the water level of rivers, creeks, streams, bays etc.

PART NO.	NUMBER PLATE	MEASURES	
99060	0 (zero)	2-1/4 x 4 inches	
99061	1 (one)	2-1/4 x 4 inches	
99062	2 (two)	2-1/4 x 4 inches	
99063	3 (three)	2-1/4 x 4 inches	
99064	4 (four)	2-1/4 x 4 inches	
99065	5 (five)	2-1/4 x 4 inches	
99066	6 (six)	2-1/4 x 4 inches	
99067	7 (seven)	2-1/4 x 4 inches	
99068	8 (eight)	2-1/4 x 4 inches	
99069	9 (nine)	2-1/4 x 4 inches	
99070	- (Minus)	2-1/4 x 4 inches	

Hand Levels

1X and 2X Magnification









4040-60





4200-00

determination of slope, angle and percentage is required

▶ Measures 5.25 inches (133 mm) in length



FEATURES & BENEFITS

- ▶ Features brass bodies, a non-glare internal finish, highvisibility neon yellow vials, and three-line mirrors
- ▶ The 1X model (4040-05), 5 inch (127 mm) hand level extends to 7 inches (178 mm) and has an external vial that is easily replaced in the field
- ▶ The 1X model, (4040-60) is an economically priced 5 inch (127 mm) hand level and has an external vial that is easily replaced in the field
- ▶ The 2X model (4040-30) is a heavy-duty 5 inch (127 mm) hand level that extends to 7 inches (178 mm) and has an external vial that is easily replaced in the field
- ▶ 2X model (4300-00) is a heavy-duty, 5 inch (127 mm) hand level that extends to 7 inches (178 mm) and features an enclosed vial
- ▶ The 2X model (4200-00) is the industry standard 6 inch (152 mm) hand level that extends to 7 inches (178 mm) and has an enclosed vial

- ▶ Case included
- ▶ 4040-05 and 4040-60 weigh 0.30 lb (0.14 kg)
- ▶ 4040-30 weighs 0.35 lb (0.16
- ▶ 4200-00 and 4300-00 weigh 0.40 lb (0.18 kg)

4040-05 — 5 to 7 inch, 1X External Vial 4040-60 — 5 inch, 1X External Vial

4040-30 — 5 to 7 inch, 2X External Vial

4200-00 — 6 to 7 inch, 2X Internal Vial

4300-00 — 5 to 7 inch, 2X External Vial



- ▶ Made from padded Nylon Cordura is perfect for your level
- ▶ Measures 6.5 x 2.62 inches (16.5 x 6.66 cm)
- ► Weighs 0.05 lb (0.02 kg)

Replacement case for all hand levels



8030-00-CABLU — Hand Level Case



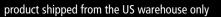
4050-01 — Abney Hand Level



▶ The Abney level is ideal for preliminary survey or landscaping, where the



▶ Weighs 0.15 lb (0.07 kg)



STREAM GAUGES AND HARDWARE



Stream Gauges

Allows you to instantly see water levels











► Stream Gauges allow you to instantly see water levels

- ▶ Fiberglass stream gauges are the best permanent marker in a variety of applications and environments
- ➤ Sturdy fiberglass assures a long life, it does not rot, rust or corrode
- ➤ Stream gauges are provided in separate units that can be used separately or combined for convenient measuring
- ▶ Easy to read at long distances, gauges are protected with a non-glare coating and are easy to mount

- ➤ Stainless steel fasteners are provided which will attach to most surfaces including metal, masonry, wood, and many other surface types
- ▶ 1/8 inch thick and the predrilled holes for mounting have a diameter of 1/4 inch
- ► Gauges may be ordered in successive increments to form ranges and elevations
- Number plates (sold separately) may be used to customize elevations for a particular application

APPLICATIONS

Monitoring the water level of rivers, creeks, streams, bays etc.




Part No 99000

7-inch-wide

Un-Numbered

4-inch-wide Un-Numbered

7-inch-wide



4-inch-wide Feet/10ths/100ths



7-inch Stream Gauges feature 2-1/4 inch (5.72 cm) tall numbers 4-inch Stream Gauges features 1-1/4-inch (3.175 cm) tall numbers Use unnumbered gauges for height beyond 15.5 ft, 16 ft, or 3.66 m as needed

PART NO.	DESCRIPTION	LENGTH	WIDTH	GRADS	WEIGHS	
99000	Un-Numbered	4 ft	4 inch (10.2 cm)	feet / 10ths / 100ths	2.00 lb (0.91 kg)	
99001	4 ft	0 - 4 ft	4 inch (10.2 cm)	feet / 10ths / 100ths	2.00 lb (0.91 kg)	
99002	4 ft	4 - 8 ft	4 inch (10.2 cm)	feet / 10ths / 100ths	2.00 lb (0.91 kg)	
99003	4 ft	8 - 12 ft	4 inch (10.2 cm)	feet / 10ths / 100ths	2.00 lb (0.91 kg)	
99004	4 ft	12 - 16 ft	4 inch (10.2 cm)	feet / 10ths / 100ths	2.00 lb (0.91 kg)	
99023	Un-Numbered	4 ft	4 inch (10.2 cm)	feet / 10ths	2.00 lb (0.91 kg)	
99051	1.22 m	0 - 1.22 m	10.2 cm (4 inch)	m / dm / cm	2.00 lb (0.91 kg)	
99052	1.22 m	1.22 - 2.44 m	10.2 cm (4 inch)	m / dm / cm	2.00 lb (0.91 kg)	
99053	1.22 m	2.44 - 3.66 m	10.2 cm (4 inch)	m / dm / cm	2.00 lb (0.91 kg)	
99071	Un-Numbered	5 ft	7 inch (17.78 cm)	feet / 10ths / 100ths	4.00 lb (1.81 kg)	
99072	Un-Numbered	5 ft	7 inch (17.78 cm)	feet / 10ths	4.00 lb (1.81 kg)	
99079	5 ft	0.5 - 5.5 ft	7 inch (17.78 cm)	feet / 10ths	4.00 lb (1.81 kg)	
99080	5 ft	5.5 ft - 10.5 ft	7 inch (17.78 cm)	feet / 10ths	4.00 lb (1.81 kg)	
99081	5 ft	10.5 - 15.5 ft	7 inch (17.78 cm)	feet / 10ths	4.00 lb (1.81 kg)	

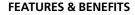
Mounting Hardware For Stream Gauges

Included with purchase of any Stream Gauge









► Includes 7 sets of stainless steel screws and anchors

► Contains 14 each of screws and anchors packaged in packs of four

APPLICATIONS

Monitoring the water level of rivers, creeks, streams, bays etc.



Part No. 99043

99043 — Mounting Hardware for Stream Gauges





OPTICAL INSTRUMENTS

Magnetic Dampened Auto Level and Packages

Easy-to-use 24X and 32X auto-levels

















FEATURES & BENEFITS

- ▶ The 32X auto level features a sturdy metal Japanesestyle body with a magnetic dampened compensator
- Fits 5/8 x 11 flat or domed tripods
- ▶ The top cover plate is easily removed for adjustment
- ▶ Accurate to 1/16 inch per 100 feet (with good weather conditions)
- ▶ Includes carrying case
- ▶ Air dampened auto compensator

- ▶ Double-sided, continuous horizontal tangent drives
- ▶ Stadia lines for simple distance measurement
- ▶ Water resistant construction
- ► Convenient horizontal angle measurement
- ▶ Built in bubble mirror and optical sighting alignment
- ▶ Metal housing for increased durability
- ▶ Kit comes with 5301-25-BLK tripod; rod in kit may be inches or mm

APPLICATIONS

- ► Two-person leveling across the job site
- ▶ Leveling forms and footers
- ▶ Checking elevation
- ▶ Measuring cut and fill



4811-24

PART NO.	POWER/DAMPENING		TRIPOD	ROD	
4811-24	24X / Magnetic Dampened		No	None	
4811-24P1	24X / Magnetic Dampened		Yes	9 ft, 8ths / feet	
4811-24P2	24X / Magnetic Dampened		Yes	9 ft, 10ths / feet	
4811-24P3	24X / Magnetic Dampened		Yes	3 m, Metric	
4811-24P4	24X / Magnetic Dampened		Yes	13 ft, 8ths / feet	
4811-24P5	24X / Magnetic Dampened		Yes	13 ft, 10ths / feet	
4811-24P6	24X / Magnetic Dampened		Yes	4 m, Metric	
4811-24P7	24X / Magnetic Dampened		Yes	16 ft, 8ths / feet	
4811-24P8	24X / Magnetic Dampened		Yes	16 ft, 10ths / feet	
4811-32	32X / Magnetic Dampened		No	None	
4811-32P1	32X / Magnetic Dampened		Yes	9 ft, 8ths / feet	
4811-32P2	32X / Magnetic Dampened		Yes	9 ft, 10ths / feet	
4811-32P3	32X / Magnetic Dampened		Yes	3 m, Metric	
4811-32P6	32X / Magnetic Dampened		Yes	4 m, Metric	
SPECIFICATIONS	4811-24	4811-32	AL24A	AL24M	AL32A
Magnification	24X	32X	24X	24X	32X
Objective Diameter	36 mm	42 mm	30 mm	30 mm	36 mm
Field of View Angle	1° 20'	1° 20'	1° 20′	1° 20′	1° 20′
Shortest Focusing Distance	0.3 m	0.3 m	0.6 m	0.6 m	0.6 m
Stadia Constant	100	100	100	100	100
Additive Constant	0	0	0	0	0
Compensator Dampening	Magnetic	Magnetic	Air	Magnetic	Air
Compensator Range	±15′	±15′	±15′	±15′	±15′
Compensator Setting Accuracy	<0.5"	<0.5"	<0.5"	<0.5"	<0.3"

PART NO.	POWER/DAMPENING	TRIPOD	ROD	
AL24A	24X / Air Dampened	No	None	
AL24M	24X / Magnetic Dampened	No	None	
AL24M-2	24X / Magnetic Dampened	Yes	16 ft, inches	
AL32A	32X / Air Dampened	No	None	

1 mm

8/2 mm

1°

5/8 x 11

Red

3.97 lb (1.80 kg)

2 mm

8/2 mm

1°

5/8 x 11

Yellow

3.50 lb (1.60 kg)

2 mm

8/2 mm

1°

5/8 x 11

Yellow

3.50 lb (1.60 kg)

1 mm

8/2 mm

1°

5/8 x 11

Yellow

3.50 lb (1.60 kg)

Double Run Leveling per 1 km

Circular Vial Accuracy

Horizontal Circle

Base Plate

Color

Weight

2 mm

8/2 mm

1°

5/8 x 11

Red

3.97 lb (1.80 kg)



Construction Theodolite

Full-featured digital theodolite for construction

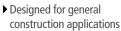




Part No.

DFT-2



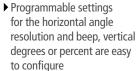




- ▶ Offers dual displays and controls for easy accessibility and operation, very large backlit LCD characters for easy reading (also, reduces eye strain and chance for errors), and a host of features and parameters normally found on much higher priced instruments
- ► Fast investment payback is the goal of the Spectra Precision DET-2
- ▶ With its 2-second accuracy (1or 5-second selectable display readings) and vertical axis compensation, it can handle any construction job
- Operating costs are kept low with the included rechargeable battery pack and charger

- Able to be fully customized for your preferred operating style or job, with programmable settings for the horizontal angle resolution and beep, vertical degrees or %, automatic shutoff (to save battery life), and zenith angle
- ► A backup alkaline pack holding four standard AA batteries is also included
- ▶ Includes a built-in reticle illuminator that allows you to work inside buildings and other environments with little or no light, such as near dawn or dusk
- ➤ You can count on working in difficult conditions with an environmental rating of IP-54 making it water and dust-proof
- ▶ Comes equipped with a plumb bob, NiMH rechargeable battery pack and charger, alkaline battery pack, adjustment tools, rain hood, multi-language user guide, and hard-shell carrying case

- ▶ Accurate enough for any job, yet the display resolution can be tailored to any operator's preferences for fast readings
- ➤ Vertical axis compensation can be turned on or off depending on the operator or job



- ► The recharge kit reduces operating costs and downtime
- ▶ For Specifications see website

APPLICATIONS

- ► Establishing 90 degree reference lines
- ► Checking angles, alignment, and plumb
- ▶ Anchor bolt alignment
- ▶ Gravity flow pipe laser setup
- ► Steel column placement
- ▶ Alignment of forms, tilt-up walls, and curtain walls
- ▶ Basic grade work
- ▶ Short range leveling



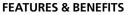
DE-50 Optional eye piece sold separately

DET-2 — Construction Theodolite DE-50 — Diagonal Eye Piece



Batter Board Clamp

Accessories and components for rotating lasers



- ► Attaches to boards with thicknesses up to 2.17 in (55 mm)
- ➤ Mounting plate with its 5/8 x 11 screw can easily be removed when connecting it to a laser or theodolite
- ▶ Nail hole ensures that a theodolite's axis is positioned exactly over the reference point
- ▶ Soft-touch locking knobs prove comfortable when using in cold and wet weather
- ▶ 3-point contact for secure, sturdy grip
- ▶ Quick release clamp for quick instrument attachment
- ▶ Weighs 2.43 lb (1.10 kg)

APPLICATIONS

▶ Perfect for a laser for vertical applications or Theodolites



Part No. 4852-14



4852-14 — Batter Board Clamp







APACHE® CONSTRUCTION LASERS AND DETECTORS

Storm Laserometer Receiver

Highly-visible LED lights show red for off-grade and green for on-grade





FEATURES & BENEFITS

- ▶ Features a digital readout of elevation which provides a numeric display of ± 2 inches $(\pm 5 \text{ cm})$
- ▶ Accurate measurements can be made without moving the rod clamp, saving time and increasing productivity
- ▶ Waterproofed to IP67 standards
- ▶ The protective over-molding allows it to withstand a drop of 10 feet (3 meters) onto concrete

▶ The patented universal reversible clamp fits square and oval rods

- ▶ 5 inch (12.7 cm) reception height, allows quick acquisition of the laser beam
- ▶ A patented anti-strobe sensor prevents construction lights from giving faulty signals
- ▶ The high visible LEDs on the front show red for high and low and green for on-grade
- ▶ Fiberglass rod sold separately
- ▶ Weighs (with batteries) 0.85 lb (0.38 kg)

▶ Weighs (without batteries and rod clamp) 1.20 lb (0.54 kg)

APPLICATIONS

▶ Highly accurate distance measurement



ATI994000-02

ATI994000-02 — Storm Laserometer Receiver - Red ATI994000-09 — Storm Laserometer Receiver - Yellow



Lightning 2 **Laser Detector**

Lets you get to grade faster on a wide variety of job sites







FEATURES & BENEFITS

- ▶ The Lightning[™] 2 has an easy-to-read dual LCD and LED displays
- ▶ Comes equipped with a snap-in rod clamp allowing for fast switching from rod-mounted to hand-held applications
- ▶ Tough IP67 waterproof housing protects the unit

from dust, moisture, and accidental drops

- ▶ Loud 100 db speaker can be heard on noisy job sites
- ▶ With two on-grade sensitivities (fine and medium), the Lightning 2 lets you get to grade faster on a wide variety of job sites
- ▶ Weighs (with batteries) 0.65 lb (0.29 kg)

▶ Weighs (without batteries and rod clamp) 1.00 lb (0.45 kg)



▶ Highly accurate distance measurement



Part No. ATI993600-02

ATI993600-02 — Lightning 2 Laser Detector – Red ATI993600-09 — Lightning 2 Laser Detector – Yellow



Twister Laser Receiver

Specifically designed for harsh, loud construction environments





FEATURES & BENEFITS

- ▶ Designed to receive reference elevation information from rotating laser levels
- ▶ Detector receives invisible laser beams as well as visible red beams
- ▶ Detector includes a Liquid Crystal Display (LCD) on the front and rear for easy indication of detector status and grade information
- ▶ Beeper emits an audible tone that indicates on-grade, high

- ▶ Specifically designed for use in harsh, loud construction environments
- ▶ Battery life is 70+ hours
- ▶ Beam window height is 2 inches
- ► Accuracy levels are user selectable to meet various job requirements
- ▶ Impact resistant housings, recessed windows, waterproof design, durable battery contacts, and a high volume beeper are incorporated into every detector
- ▶ General purpose clamp is designed to mount the detector on various grade rods and staffs
- ▶ Weighs 1.00 lb (0.45 kg) with batteries

APPLICATIONS

▶ Highly accurate distance measurement



Part No. ATI993640-09

ATI993640-09 — Twister Laser Receiver - Yellow



BULLSEYE® CONSTRUCTION LASERS AND DETECTORS



Bullseye 6 Laser Receiver

Four selectable accuracies for each on-grade location







FEATURES & BENEFITS

- ▶ Angle compensation automatically calculates and corrects grade display for the angle of the dipper arm
- ► Check grade with the dipper arm extended or retracted up to 30°
- ▶ Plumb indication built in for quick and accurate grade

checking for excavators and backhoes

- ▶ Offset on-grade for productive excavation
- ► Center On-grade for grading operations – use on dozers, graders, scrapers, box blades
- ▶ Up to 8 channels of grade information plus directional out of beam indicators

APPLICATIONS

▶ Highly accurate distance measurement



Part No. ATI991320-02

PART NO.	POWER SOURCE	COLOR	
ATI991320-02	Alkaline	Red	
ATI991320-09	Alkaline	Yellow	
ATI991326-02	Rechargeable NIMH	Red	
ATI991326-09	Rechargeable NIMH	Yellow	

Bullseye 5+ Laser Receiver

Up to six channels of grade information





FEATURES & BENEFITS

- ▶ Built-in blade tilt indication helps the operator keep the blade level or the stick plumb for increased production and accuracy
- ➤ Can be programmed to match an existing or known grade for slope matching operations
- ▶ Center on-grade provides an equal amount of grade information above and below on-grade
- ► For grading and excavating machinery
- ▶ Plumb indication is built in for quick and accurate grade checking
- ▶ Offset on-grade provides more information above grade utilizing the entire receiver for productive excavation
- Three selectable accuracies for each on grade location and up to six channels of grade information plus directional out of beam indicators

APPLICATIONS

► Highly accurate distance measurement



Part No. ATI991370-02

PART NO.	POWER SOURCE	COLOR	
ATI991370-02	Alkaline	Red	
ATI991370-09	Alkaline	Yellow	
ATI991376-02	Rechargeable NIMH	Red	
ATI991376-09	Rechargeable NIMH	Yellow	

Bullseye 3+ Laser Receiver

Use on dozers, graders, scrapers, and box blades





FEATURES & BENEFITS

- ► Adapts to grading and excavating machinery
- ▶ Easy to move from one machine to another
- ▶ 3 selectable accuracies work from rough grading to final finishing
- ▶ Bright LED's with green on-grade
- ▶ 5 channels of grade information plus directional out of beam indicators

APPLICATIONS

► Highly accurate distance measurement



Part No. ATI991340-02

PART NO.	POWER SOURCE	COLOR	
ATI991340-02	Alkaline	Red	
ATI991340-09	Alkaline	Yellow	
ATI991346-02	Rechargeable NIMH	Red	
ATI991346-09	Rechargeable NIMH	Yellow	



BULLSEYE® CONSTRUCTION ACCESSORIES

Bullseye Magnetic Mounts

Use with Bullseye Receivers





FEATURES & BENEFITS

- ▶ Both magnetic mount models can be used with all Bullseye receivers
- ➤ Two magnet banks combine for 900 pounds of holding force
- Easy to slide receiver up and down
- ► Easy removal is accomplished using a release lever
- ▶ Features a large vertical adjustment range for quicker laser set-ups

APPLICATIONS

▶ Highly accurate distance measurement



Part No. ATI991360-02

ATI991360-02 — Bullseye Magnetic Mount - For Backhoe and Excavator ATI991364-02 — Bullseye Magnetic Mount - For Flat Back Dozer Blades



Bullseye Receiver Accessories

PART NO.	BULLSEYE RECEIVER ACCESSORIES	
ATI010972-50	Receiver cable, straight, 50 ft	
ATI010983	Machine power cable, lighter adapter, 2-8 ft	
ATI010987-25	Machine power cable, ring terminals, 25 ft	
ATI991604	Universal battery charger with wall plugs	

Wall/Column Bracket for Lasers and Total Stations

Dual mounting options enable flexibility on the construction job site







FEATURES & BENEFITS

- ➤ SECO's 4852-17 is a dual-use bracket for lasers and total stations
- ► Mounts easily to columns (or corners) and flat walls
- ► The unique design allows quick and easy separation for dual usage
- ► 5/8 x 11 platform holds the instrument 5 inches from the wall/column surface
- ▶ A ratchet and strap secures the bracket to columns up to 20 inches (use Extension Strap #D12328 for larger columns, offering 37 to 69 inches of extra length)
- ► Multiple nail/screw holes enable wall mounting
- ▶ Features a powder coated steel frame
- ▶ Weighs 5.00 lb (2.30 kg)

APPLICATIONS

► For use with Lasers and Total Stations on large construction sites



Part No. 4852-17

4852-17 — Wall/Column Bracket for Lasers and Total Stations



60

COLUMN CLAMPS AND BRACKETS



Heavy Duty Instrument Column Clamp

Mounts to structural columns for stability and support for heavy instruments

4852-18 — Heavy Duty Instrument Column Clamp





FEATURES & BENEFITS

- ▶ SECO's Heavy Duty Column Clamp has a solid stable design and works with all 5/8 x 11 instruments
- ▶ The adjustable column rotates and moves vertically to orient the instrument when needed and features 12 inches (30.48 cm) of height adjustment
- Centerline of the 5.8 x 11 stud to column measures 15 inches (38.1 cm)
- ▶ Includes 20 inch standard ¾ inch NPT Pipe with Heavy **Duty sliding clamp**
- ▶ Constructed of structural aluminum for industrial applications and stainless steel hardware
- ▶ Weight is 15 lbs (6.8 kg)

APPLICATIONS

- ▶ For use with Robotic Total Stations and scanners
- ▶ Ideal for mounting theodolites, lasers, etc.





Mounts to structural columns for stability and support for heavy instruments



Heavy-Duty Instrument Ćolumn Clamp



15-inches

FEATURES & BENEFITS

- ▶ SECO's Heavy-Duty Column Clamp has a solid stable design and works with all 5/8 x 11 instruments
- ▶ The adjustable column rotates and moves vertically to orient the instrument when needed and features 12-inches (30.48 cm) of height adjustment
- ▶ Centerline of the 5/8 x 11 stud to column measures 15-inches (38.1-cm)
- ► Includes a 2-inch (5.08 cm) by 10-ft (3.05-m) strap rated for a 2200 pound load and a heavy-duty ratchet to create a strong connection to both round and square columns
- ▶ Constructed of structural aluminum for industrial
- applications and stainless steel hardware

Order 2"X10 ft ratchet strap kit 4852-18-050

as needed for different mounting options

▶ Weighs 13.75 lb (6.24 kg)



- ▶ For use with Robotic Total Stations and scanners
- ▶ Ideal for mounting theodolites, lasers, etc.



Part No. 4852-16

4852-16 — Heavy-Duty Column Clamp



Rotating Laser Column Clamp

Accessories and components for rotating lasers





FEATURES & BENEFITS

- ▶ Works with all 5/8 x 11 instruments
- ▶ Column rotates to orientate the instrument when needed and features 1 ft (30 cm) of height adjustment
- ▶ Center-line of the 5/8 x 11 stud to column measures 6.5 in (16.5 cm)
- Designed to fit both round and square columns
- A ratchet strap quickly tightens the column clamp into place to create a strong connection to columns with diameters up to 20 inches (0.5 m)
- ▶ Made of aluminum and stainless steel
- ▶ An Extension Strap is also available (D12328, sold separately) which adds 37 to 69 in (94 to 175.2 cm) to the existing strap for big columns
- ▶ Weighs 5.10 lb (2.32 kg)



Part No. 4852-15

APPLICATIONS

▶ Perfect for lasers or Theodolites



4852-15 — Column Clamp



Wall Mount Bracket

Simple and secure set-up for any ferrous metal surfaces







FEATURES & BENEFITS

- ▶ Strong one-piece construction
- ▶ Designed to hold U-Bolts for 2- or 3-inch (50.8- or 7.62-cm) diameter pipe
- ▶ 4 x 0.69-inch (10.16 x 1.75cm) wall mounting holes on 6-inch (15.24 cm) centers*
- ▶ 8-inch (203-mm) stand off from flat wall surface
- ► Welded /-inch (6.35-mm) steel
- ▶ Powder painted wrinkle black
- ▶ Weighs 9.15 lb (4.20 kg)

2072-60 — Wall Mount Bracket



*Installation hardware not included

ANSI/ISEA CLASS 3 & 2 SAFETY UTILITY VESTS

Safety Utility Vest 8365-Series

Designed to meet ANSI/ISEA Class 3 Standards















FEATURES & BENEFITS

- ▶ Made from durable ANSI/ ISEA compliant polyester and polyester mesh
- ► Features include YKK[™] zippers, 4 inch (10.16 cm) wide reflective tape with 2 inch (50.8 mm) wide silver stripes made with 3M Scotchlite® reflective material
- ▶ Adaptive Comfort® material by Outlast®, a Certified Space Technology™, designed to balance body temperature
- ▶ Developed in conjunction with surveyors from the California Department of Transportation
- Includes many quality features; multiple pockets for cell phone, tapes, radio, pencils, maps,

spray cans and etc ▶ Plus, two inside pockets and

comes with dual mic clips **APPLICATIONS**

- ▶ Workplace safety
- ▶ Perfect for construction crews or surveyors near busy roads or other possibly hazardous locations where worker visibility is desired



Part No. 8365



PART NO.	COLOR	SIZE
8365-42-FLY	Fluorescent Yellow	42 (S)
8365-42-FOR	Fluorescent Orange	42 (S)
8365-46-FLY	Fluorescent Yellow	46 (M)
8365-46-FOR	Fluorescent Orange	46 (M)
8365-50-FLY	Fluorescent Yellow	50 (L)
8365-50-FOR	Fluorescent Orange	50 (L)
8365-54-FLY	Fluorescent Yellow	54 (XL)
8365-54-FOR	Fluorescent Orange	54 (XL)
8365-58-FLY	Fluorescent Yellow	58 (XXL)
8365-58-FOR	Fluorescent Orange	58 (XXL)
8365-62-FLY	Fluorescent Yellow	62 (XXXL)
8365-62-FOR	Fluorescent Orange	62 (XXXL)
8365-66-FLY	Fluorescent Yellow	66 (J)
8365-66-FOR	Fluorescent Orange	66 (J)

Safety Utility Vest 8265-Series

Designed to meet ANSI/ISEA Class 2 Standards















- ▶ Developed in conjunction with surveyors from the California DOT
- ▶ Features include bright fluorescent material, 4 inch (101.6 mm) wide contrasting reflective material with 2 inch (50.8 mm) wide silver stripes made of 3M[™] Scotchlite[™] reflective material
- ▶ Made of durable polyester, brass grommets, heavy-duty webbing and trim, and a genuine YKK[™] zipper
- ▶ Adaptive Comfort® material by Outlast®, a Certified Space Technology™, designed to balance body temperature
- ▶ Features four large pockets on the outside and two generous pockets on the inside – great

for field books, tapes, pencils, flagging, cell phones, etc

Includes two spray can holders

APPLICATIONS

- ▶ Workplace Safety
- ▶ Perfect for construction crews or surveyors near busy roads or other possibly hazardous locations where worker visibility is desired



Part No. 8265



PART NO.	COLOR	SIZE	
8265-42-FLY	Fluorescent Yellow	42 (S)	
8265-42-FOR	Fluorescent Orange	42 (S)	
8265-46-FLY	Fluorescent Yellow	46 (M)	
8265-46-FOR	Fluorescent Orange	46 (M)	
8265-50-FLY	Fluorescent Yellow	50 (L)	
8265-50-FOR	Fluorescent Orange	50 (L)	
8265-54-FLY	Fluorescent Yellow	54 (XL)	
8265-54-FOR	Fluorescent Orange	54 (XL)	
8265-58-FLY	Fluorescent Yellow	58 (XXL)	
8265-58-FOR	Fluorescent Orange	58 (XXL)	
8265-62-FLY	Fluorescent Yellow	62 (XXXL)	
8265-62-FOR	Fluorescent Orange	62 (XXXL)	
8265-66-FLY	Fluorescent Yellow	66 (J)	
8265-66-FOR	Fluorescent Orange	66 (J)	

62

ANSI/ISEA CLASS 2 SAFETY UTILITY VESTS



Dual Safety Utility Vest 8260-Series U.S./Canada

Designed to meet ANSI/ISEA Class 2 and Canadian CSA-Z96 Standards















FEATURES & BENEFITS

- ► Manufactured to meet ANSI/ ISEA 107-2010 Class 2 and CSA-Z96 standards
- ▶ Vest compartments include a field notebook pocket, pencil slots, flagging tape pocket with grommets, and an internal cell phone pocket
- ► Includes a special padded collar made of Outlast®

material for added comfort

- ▶ Four-inch-wide reflective tape that includes a two-inch-wide silver stripe and high-vis material makes this vest highly visible in any weather condition — day or night
- ▶ Also including two exterior radio mic clips and a front closing zipper
- ▶ Made of 100% polyester

APPLICATIONS

- ▶ Workplace Safety
- ▶ Perfect for construction crews or surveyors near busy roads or other possibly hazardous locations where worker visibility is desired



Part No. 8260



PART NO.	COLOR	SIZE	
8260-46-FLY	Fluorescent Yellow	46 (M)	
8260-46-FOR	Fluorescent Orange	46 (M)	
8260-50-FLY	Fluorescent Yellow	50 (L)	
8260-50-FOR	Fluorescent Orange	50 (L)	
8260-54-FLY	Fluorescent Yellow	54 (XL)	
8260-54-FOR	Fluorescent Orange	54 (XL)	
8260-58-FLY	Fluorescent Yellow	58 (XXL)	
8260-58-FOR	Fluorescent Orange	58 (XXL)	
8260-62-FLY	Fluorescent Yellow	62 (XXXL)	
8260-62-FOR	Fluorescent Orange	62 (XXXL)	
8260-66-FLY	Fluorescent Yellow	66 (J)	
8260-66-FOR	Fluorescent Orange	66 (J)	

Safety Utility Vest 8261-Series

Designed to meet EN 20471:2014 Class 2 Standards











FEATURES & BENEFITS

- ▶ Features durable ISO 20471 compliant polyester and polyester mesh. This vest has heavy-duty YKK® zippers
- ► Features zipper openings on the side to allow for ventilation
- ▶ The padded collar is made with Outlast® fabric on the inside to help regulate body temperature
- ▶ 10.16 cm wide reflective tape with 5.08 cm

wide silver stripes

- ▶ Vest is third-party CE certified
- ▶ Comes with an easy-to-access mic clip
- ▶ This vest has multiple pockets that are secure and easily accessible
- ▶ Chest sizes range from 96.52-167.64 cm (46" 66")
- ▶ Sizes available: M, L, XL, 2X, 3X, J
- ► Available in fluorescent orange or fluorescent yellow



Part No. 8261

PART NO.	COLOR	SIZE
8261-M-FLY	Fluorescent Yellow	116.84 cm (M)
8261-M-FOR	Fluorescent Orange	116.84 cm (M)
8261-L-FLY	Fluorescent Yellow	127 cm (L)
8261-L-FOR	Fluorescent Orange	127 cm (L)
8261-XL-FLY	Fluorescent Yellow	137.16 cm (XL)
8261-XL-FOR	Fluorescent Orange	137.16 cm (XL)
8261-XXL-FLY	Fluorescent Yellow	147.32 cm (XXL)
8261-XXL-FOR	Fluorescent Orange	147.32 cm (XXL)
8261-XXXL-FLY	Fluorescent Yellow	157.48 cm (XXXL)
8261-XXXL-FOR	Fluorescent Orange	157.48 cm (XXXL)
8261-J-FLY	Fluorescent Yellow	167.64 cm (J)
8261-J-FOR	Fluorescent Orange	167.64 cm (J)

ANSI/ISEA CLASS 2 SAFETY UTILITY VESTS

Economy Safety Vest 8290-Series

Designed to meet ANSI/ISEA Class 2 Standards















FEATURES & BENEFITS

- ▶ Manufactured to meet ANSI/ ISEA Class 2 standards
- ▶ Manufactured with tricot and texturized polyester mesh for durability and comfort
- ► Made with 3M[™] Scotchlite[™] Reflective Material and a zipper on chest for frontal closure
- ▶ Stays cool in the summer heat and is visible in low-light conditions
- ▶ Features a wide variety of pockets including: radio pocket; pencil pocket; two front outside pockets; two front inside pockets and a rear map pocket
- ▶ Weighs 0.71 lb (0.32 kg)

APPLICATIONS

- ▶ Workplace Safety
- ▶ Perfect for construction crews or surveyors near busy roads or other possibly hazardous locations where worker visibility is desired



8290



PART NO.	COLOR	SIZE	
8290-50-FLY	Fluorescent Yellow	50 (L)	
8290-50-FOR	Fluorescent Orange	50 (L)	
8290-54-FLY	Fluorescent Yellow	54 (XL)	
8290-54-FOR	Fluorescent Orange	54 (XL)	
8290-58-FLY	Fluorescent Yellow	58 (XXL)	
8290-58-FOR	Fluorescent Orange	58 (XXL)	
8290-62-FLY	Fluorescent Yellow	62 (XXXL)	
8290-62-FOR	Fluorescent Orange	62 (XXXL)	

Safety Utility Vest 8068-Series

Designed to meet ANSI/ISEA Class 2 Standards















FEATURES & BENEFITS

- ▶ Durable fluorescent fabric is constructed of 100% polyester for softness, comfort, superior strength and abrasion resistance
- ▶ Features convenient pockets with sturdy fasteners, map pocket and mic clip
- ▶ Complies with ANSI/ISEA Class 2 standards for highvisibility safety apparel with two-inch-wide stripes of retroreflective tape
- ▶ Snaps on chest allow vest to close

APPLICATIONS

- ▶ Workplace Safety
- ▶ Perfect for construction crews or surveyors near busy roads or other possibly hazardous locations where worker visibility is desired



Part No. 8068



PART NO.	COLOR	SIZE	
8068-42-FLY	Fluorescent Yellow	42 (S)	
8068-42-FOR	Fluorescent Orange	42 (S)	
8068-46-FLY	Fluorescent Yellow	46 (M)	
8068-46-FOR	Fluorescent Orange	46 (M)	
8068-50-FLY	Fluorescent Yellow	50 (L)	
8068-50-FOR	Fluorescent Orange	50 (L)	
8068-54-FLY	Fluorescent Yellow	54 (XL)	
8068-54-FOR	Fluorescent Orange	54 (XL)	
8068-58-FLY	Fluorescent Yellow	58 (XXL)	
8068-58-FOR	Fluorescent Orange	58 (XXL)	
8068-62-FLY	Fluorescent Yellow	62 (XXXL)	
8068-62-FOR	Fluorescent Orange	62 (XXXL)	
8068-66-FLY	Fluorescent Yellow	66 (J)	
8068-66-FOR	Fluorescent Orange	66 (J)	

ANSI/ISEA CLASS 2 AND LIGHT-DUTY SAFETY VESTS



Surveyors Utility Vest 8063-Series

Designed to meet ANSI/ISEA Class 2 Standards















FEATURES & BENEFITS

- ▶ Vests are manufactured to meet ANSI/ISEA Class 2 standards
- ► Features a comfortable hitech liner made of Adaptive Comfort® material by Outlast®, a Certified Space Technology™, designed to

balance body temperature

- ▶ 100% polyester
- ► Snap closure
- Includes pockets for notebooks, maps, pencils, compasses, flagging tape, etc
- ► Also features exterior radio mic clip
- ▶ Weighs 1.94 lb (0.89 kg)

APPLICATIONS

- ▶ Workplace Safety
- Perfect for construction crews or surveyors near busy roads or other possibly hazardous locations where worker visibility is desired



PART NO.	COLOR	SIZE	
8063-42-FLY	Fluorescent Yellow	42 (S)	
8063-42-FOR	Fluorescent Orange	42 (S)	
8063-46-FLY	Fluorescent Yellow	46 (M)	
8063-46-FOR	Fluorescent Orange	46 (M)	
8063-50-FLY	Fluorescent Yellow	50 (L)	
8063-50-FOR	Fluorescent Orange	50 (L)	
8063-54-FLY	Fluorescent Yellow	54 (XL)	
8063-54-FOR	Fluorescent Orange	54 (XL)	
8063-58-FLY	Fluorescent Yellow	58 (XXL)	
8063-58-FOR	Fluorescent Orange	58 (XXL)	
8063-62-FLY	Fluorescent Yellow	62 (XXXL)	
8063-62-FOR	Fluorescent Orange	62 (XXXL)	
8063-66-FLY	Fluorescent Yellow	66 (J)	
8063-66-FOR	Fluorescent Orange	66 (J)	

Safety Utility Vest 8069-Series

Designed to meet ANSI/ISEA Class 2 Standards



















FEATURES & BENEFITS

- ▶ Vests are manufactured to meet ANSI/ISEA Class 2 standards
- ▶ Features a cool, comfortable mesh back and snaps in front to close vest
- ▶ 100% polyester
- Includes special compartments for notebooks, pencils, compass, flagging tape, etc
- ▶ Features exterior radio mic clip

APPLICATIONS

- ▶ Workplace Safety
- Perfect for construction crews or surveyors near busy roads or other possibly hazardous locations where worker visibility is desired



Part No. 8069

PART NO.	COLOR	SIZE	
8069-42-FLY	Fluorescent Yellow	42 (S)	
8069-42-FOR	Fluorescent Orange	42 (S)	
8069-46-FLY	Fluorescent Yellow	46 (M)	
8069-46-FOR	Fluorescent Orange	46 (M)	
8069-50-FLY	Fluorescent Yellow	50 (L)	
8069-50-FOR	Fluorescent Orange	50 (L)	
8069-54-FLY	Fluorescent Yellow	54 (XL)	
8069-54-FOR	Fluorescent Orange	54 (XL)	
8069-58-FLY	Fluorescent Yellow	58 (XXL)	
8069-58-FOR	Fluorescent Orange	58 (XXL)	
8069-62-FLY	Fluorescent Yellow	62 (XXXL)	
8069-62-FOR	Fluorescent Orange	62 (XXXL)	
8069-66-FLY	Fluorescent Yellow	66 (J)	
8069-66-FOR	Fluorescent Orange	66 (J)	



HYDRATION PACK, BAGS AND CASES

Hydration Backpack

Stay hydrated on the job while maintaining workplace safety

















FEATURES & BENEFITS

- ▶ 20 x 8 inches (50.8 x 20.32 cm)
- ▶ Chest strap with side release buckle
- ▶ 4-inch (101.6 mm) wide fabric with 2-inch (50.8 mm) wide reflective tape (same as safety vest)
- ▶ 1-inch (25.4 mm) wide polypropylene webbing allows shoulder straps to adjust
- ▶ 1000D Cordura Nylon is bonded to the 1/4-inch (6.35 mm) back padding

- ▶ Neoprene sleeve surrounds the hydration tube
- ▶ Bladder size 2.5 liters (84.5 fl oz)
- ▶ When bladder is completely full the hydration pack is 5 inches (127 mm) thick
- ▶ Mod-U-Lox® keeps hydration tube secure on either strap, allowing access to the bite valve for either right or left handed use (one on each side)
- ▶ Weighs (with water) 6.70 lb (3.03 kg)
- ▶ Weighs (without water) 1.20 lb (0.54 kg)

APPLICATIONS

- ▶ Workplace Safety
- ► Construction environment



8125-60-FOR

8125-60-FOR — Hydration Backpack



Utility Bags and Miscellaneous Cases

- ▶ Features four exterior deepzippered pockets — two front and two side
- ▶ Two interior pockets 14 x 12 x 2 inches with hook-and-loop closures
- ▶ Heavy-duty nylon webbing carrying straps
- ▶ Measures 30 x 14 x 20 inches (76.2 x 35.6 x 50.8 cm)
- ▶ Weighs 3.78 lb (1.72 kg)



8106-10-ORG — Monster Gear Bag





- ▶ Secure your cell phone to any survey pole without slipping
- ▶ Inside dimensions: 5 x 2.5 x 1.5 inches (12.7 x 6.35 x 3.81 cm)



8143-22-FLY — GNSS Rod **Cell Phone Case**

product shipped from the US warehouse only













Designed to keep your field equipment and supplies safe and secure

- ▶ Excellent for carrying surveying accessories, clothing, and other miscellaneous gear
- ▶ Made of heavy-duty water resistant polyester
- ▶ Measures 27 x 11 x 11 inches (69 x 28 x 28 cm)
- ► Weighs 1.56 lb (0.71 kg)



Gear Bag with Rhinotek Bottom

- ▶ Fits most large controllers like the Ranger[™] series, Allegro, TSC3[™]
- ▶ Features a Velcro® flap closure, belt loop and shoulder strap
- ▶ Main compartment measures 10.25 x 5.25 x 2 inches (26 x 13.3 x 5 cm)
- ▶ Padded with 0.25 in (6.35 mm) 1000D Cordura material with khaki trim
- Outside pocket is 6 x 5 in (15 x 12.7 cm)
- ▶ Weighs 0.35 lb (0.16 kg)



8142-01-ORG — Large **Controllers Case**

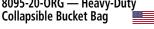


▶ Features include an outside pocket with a Velcro closure and 2 inch straps made with heavyduty webbing

- ▶ Also features a Rhinotek[™] and leather reinforced bottom
- ▶ Measures 10.25 x 15 inches (26 x 38 cm)
- ▶ Weighs 1.30 lb (0.59 kg)



8095-20-ORG — Heavy-Duty



- ▶ This case holds the Trimble® Pathfinder® ProXH[™] or the ProXT[™] GNSS unit securely
- ▶ Weighs 0.45 lb (0.20 kg)



8143-21-YEL — Trimble Pathfinder Series Pole Case

- ▶ Weighs 0.10 lb (0.45 kg)

- ▶ The MiFi Hotspot Case secures any MiFi unit to any GNSS survey pole or prism pole
- ▶ Easily attaches to a GNSS or prism pole with the metal clamp on case
- ▶ This pouch stays in place; it will not slip down the pole
- ▶ Features a window to clearly view the installed unit activity
- ▶ Works with all MiFi Hotspots and most smart phones on the market today
- ▶ A Velcro strap keeps unit safely inside clear pouch
- ▶ Inside dimensions 6 x 4.25 inches (15.24 x 10.8 cm)
- ▶ Constructed of heavy-duty Cordura®
- ▶ Comes in fluorescent yellow
- ▶ Weighs 0.35 lb (0.16 kg)





8143-40-FLY — MiFi Hotspot Case



Tool Pouches

Designed to keep your tools safe and organized











► Features include an 11 x 7 inch (28 x 18 cm) and 6 x 4 inch (15 x 10 cm) pouches

8046-20-ORG — Construction-Style Tool Pouch

- Has slots for markers, a loop for axes or hammers
- ▶ Weighs 0.40 lb (0.18 kg)



▶ Features a 9 x 2 x 11 inch (22.9 x 5.08 x 27.9 cm) pocket

▶ Large pocket is lined with two layers of 1000D Cordura

- ▶ Webbed belt adjusts to a 50 inch (127 cm) waist
- ▶ Includes a hammer loop and marker storage
- ▶ Weighs 1.05 lb (0.48 kg)



8046-30-ORG — Surveyor's Tool Pouch with Belt



GNSS Pole and Tripod Bags

Designed to keep your GNSS tripods and rods safe and secure







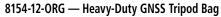






- ▶ This bag features heavy-duty Cordura® and reinforced Rhinotek™ material
- ▶ Shoulder strap is included
- ▶ Use with Heavy-Duty GNSS Antenna Tripods (5119-10)
- ▶ Measures: 8 inch ID x 56 inches (20.32 x 142.24 cm)
- ▶ Weighs 1.80 lb (0.82 kg)







- ▶ Use with our Collapsible GNSS Antenna Tripod (5119-00) or other conventional tripods
- ▶ Designed to carry the tripod without the point on the center pole to prevent damage to the pole
- ▶ Features a full length heavy-duty zipper
- ▶ Weighs 1.70 lb (0.77 kg)
- ▶ Inside Dimensions: 7"x 50"



8154-00-ORG — Collapsible GNSS Antenna Tripod Bag



- ▶ Designed to protect the rods during transportation or storage
- ▶ 5.5 ID x 41 inches long with a 10" flap
- ▶ Weighs 0.45 lb (0.20 kg)



8162-00-ORG — GPS Rover Rod Carrying Case



- ▶ Replacement carrying case for Radio Antenna Tripod
- Case comes included when you purchased the Radio Antenna Tripod (5300-11 & 5300-12)
- ▶ Outside Dimensions: 8 inches x 54 inches



8154-10-ORG — Radio Antenna Tripod Carrying Case



- ▶ Features a full-length zipper and shoulder strap
- ▶ Measures: 82 x 9 OD inches (208.28 x 22.86 OD cm)
- ▶ Weighs 1.88 lb (0.85 kg)



8153-10-ORG — Extra-Large Antenna Tripod Bag



- ▶ This bag holds a 2 meter Snap-Lock pole and bipod or tripod (connected)
- ► Constructed of tough Cordura material and Rhinotek ends
- ► Measures 56 inches long (1.42 m)
- ▶ Weighs 1.50 lb (0.68 kg)



8151-02-FLY — Heavy-Duty Snap-Lock 2-Meter Pole System Bag



Instrument Tripod Bags and Cases

Designed to keep your instrument tripods safe and secure





- ▶ The SECO Instrument Tripod Bag holds all major brands of aluminum and wooden tripods
- ► Made of heavy-duty nylon Cordura, with a Rhinotek bottom, and pull string ties at the top
- ▶ Measures: 52 x 8.75 OD inches (132 x 22.23 OD cm)
- ▶ 8150-20 weighs 1.85 lb (0.84 kg)



- ▶ Heavy-duty bag for carrying many different brands of tripods, including SECO and Tri-Max
- ▶ Features zipper closure
- ▶ Measures: 48 x 8 OD inches (121.9 x 20.3 OD cm)
- ▶ Weighs 1.80 lb (0.82 kg)



8154-11-ORG — Super-Duty Tripod Bag



8150-20-ORG — Heavy-Duty Tripod Bag with Rhinotek Bottom



BAGS AND CASES

Rover Rods and Prism Pole Tripod Cases

Designed to keep your Rover rod, Robotics pole and Prism pole tripods safe and clean

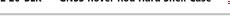




- ▶ Store your two-piece rover rod in this hard shell case and know it's protected
- ▶ Measures 4 ID x 41 in (10.16 ID x 104.14 cm)
- ▶ Weighs 3.20 lb (1.40 kg)



8162-20-BLK — GNSS Rover Rod Hard Shell Case



▶ External and internal side pockets hold extra gear

▶ Weighs 2.70 lb (1.23 kg)



▶ Designed to carry a prism pole with tripod attached

- ▶ Has a fold-over flap and shoulder strap
- ▶ Made from nylon Cordura and durable Rhinotek
- ▶ Measures: 7.5 ID x 60 inches (19.1 ID x 152 cm)
- ▶ Weighs 1.55 lb (0.70 kg)



Prism Pole Tripod Bag

- 8157-01-ORG Long Padded System Bag
- ▶ Protect your prism or range pole from dirt and moisture ▶ Measures: 61.5 x 6 in (156.21 x 15.24 cm)
- ▶ Weighs 0.68 lb (0.31 kg)



8160-00-ORG — Prism or Range Pole Protective Bag



- ▶ The heavy-duty material-covered tube holds one- or two-section poles or rods
- ▶ Measures: 65 inches (1.63 m) in length
- Use to protect and carry your pole or rod
- ▶ Weighs 5.50 lb (2.50 kg)



8160-20-BLK — Prism Pole Hard Shell Case





Assorted Rod **Carrying Cases**

Designed to keep your One Shot, DE rod, Range pole, LR-STD, LR-PRO and CR rod safe and clean

- ▶ This carrying case is made from the highest quality 1000-denier nylon
- ▶ Water-resistant
- ▶ Measures: 4.5 x 82 inches (11.4 x 208.3 cm)
- ▶ Weighs 0.45 lb (0.20 kg)

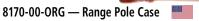
▶ Fits 13 ft (4 m), 16 ft (5 m) and 20 ft (6 m) rods

91402 — LR-STD/LR-PRO Carrying Case

- ▶ Made from 1000-denier nylon
- ▶ Water-resistant
- ▶ Measures: 4.25 x 65.5 inches (10.8 x 166.4 cm)
- ▶ Weighs 0.45 lb (0.20 kg)



- ▶ Measures 7.5 x 46 inches (19.05 x 116.84 cm)
- ▶ Weighs 0.48 lb (0.22 kg)



91411 — CR-13/16/20 ft / SVR-16/25 Carrying Case

▶ Textured heavy-duty poly



- ▶ Fits 8 ft (2.4 m) rods
- ▶ Made from 1000-denier nylon
- ▶ Water-resistant
- ▶ Measures: 3.5 x 56.5 inches (8.9 x 143.5 cm)
- ▶ Weighs 0.30 lb (0.14 kg)



91410 — CR-8 ft/2.4m Carrying Case



BACK BY POPULAR DEMAND!

This DE Rod Bag, previously discontinued, has been brought back through customer requests

- Extremely durable Cordura(R) bag with reinforced bottom
- Pocket for a sensor bracket
- Shoulder strap included
- 4 x 71 inch (10.16 x 180.34 cm)
- Weighs 0.5 lb (0.23 kg)



8166-01-ORG — Direct Elevation Rod Bag



CMR Measuring Ruler Cases

- ▶ Made from the highest-quality 1000-denier nylon.
- ▶ For use with our rugged fiberglass CMR Series Measuring Rulers 90180, 90181 and 90182, and for gopher pole 90520 on page 53.

PART NO.	SIZE	
91415	3.5 x 65 in (8.89 x 165.1 cm)	
91416	4.5 x 68 in (11.43 x 172.72 cm)	
91417	4.5 x 76 in (11.43 x 193.04 cm)	





Lath and Stake Bags

Designed to hold your lath and stakes secure







- ► Carries up to 50 lath or rebar
- ► Measures 9 x 38 inches (2.54 x 96.52 cm)
- ▶ Weighs 0.22 lb (0.10 kg)



8102-01-ORG — 38 inch Lath Carrier

- ▶ Carries up to 50 lath or rebar
- ▶ Measures 9 x 38 inches (2.54 x 96.52 cm)
- ▶ Weighs 0.22 lb (0.10 kg)



8102-00-ORG — 38 inch Lath Carrier

- ▶ Use to carry 21 inch (53 cm) or 30 inch (76 cm) flags
- ▶ 8093-00-ORG weighs 0.22 lb (0.10 kg)
- ▶ 8094-00-ORG weighs 0.28 lb (0.13 kg)



8093-00-ORG — Wire Stake Flag Bag for 21 in Flags 8094-00-ORG — Wire Stake Flag Bag for 30 in Flags



- ▶ Holds 24 inch (61 cm) wood lath
- ▶ Features a hand loop, shoulder strap, outside pocket
- ▶ 8 inch (20.3 cm) inside diameter
- ▶ Weighs 0.40 lb (0.18 kg)



▶ Heavy-duty lath carrier fits 36 or 48-inch lath

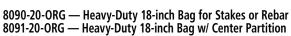
- Features space inside for any standard 12 inch, five-gallon bucket
- ▶ Weighs 1.50 lb (0.68 kg) without bucket and approx. 3.85 lb (1.75 kg) with bucket added



8104-20-ORG — Heavy-Duty Bucket Lath Carrier

8103-20-ORG — Heavy-Duty Rhinotek Lath Bag

- ▶ The main compartment of this bag is constructed of tough Rhinotek™ material and designed to hold 18 inch stakes or rebar
- ▶ Include hammer loop, adjustable strap and brass grommet drain holes — the 8091-20-ORG features a partition
- ▶ Standard bag weighs 1.55 lb (0.70 kg)
- ▶ Partitioned bag weighs 1.70 lb (0.77 kg)





- ▶ Heavy-Duty Lath Bag but with Rhinotek material on the bottom and six inches up the sides
- Designed in two sizes: 8 inches wide by 36 or 48 inches deep
- ▶ Both weigh approximately 1.50 lb (0.68 kg)



8100-20-ORG — 36 inch Heavy-Duty Lath or Rebar Bag 8101-20-ORG — 48 inch Heavy-Duty Lath or Rebar Bag



- ▶ This stake bag is the same as the 8090-20-ORG, but holds 24 inch stakes
- ▶ Features a Rhinotek bottom
- ► Standard bag weighs 1.70 lb (0.77 kg)
- ▶ Partitions bag weighs 1.60 lb (0.73 kg)



8092-20-ORG — Heavy-Duty 24-inch Bag for Stakes or Rebar 8096-20-ORG — Heavy-Duty 24-inch Bag w/ Center Partition



- ▶ Choose between a standard spray can holder or a holder with updated features like four pockets for pens/pencils and a heavy web strap
- ▶ Both weighs approximately. 1.00 lb (0.45 kg)



8098-00-ORG — Standard Spray Can Holder 8098-10-ORG — With Accessory Pockets (shown)



Front and Top Loading **Total Station Cases**

Heavy-duty cases for your Total Station





FEATURES & BENEFITS

- ▶ Features a Rhinotek[™] bottom and durable backpack straps
- ▶ Measures between the pads: 14 x 9 x 7 in (35.6 x 22.9 x 17.8 cm)

APPLICATIONS

▶ Keeps your total station safe and secure during transport



Part No. 8120-00-ORG

PART NO.	LOADING SPACE	FEATURES	WEIGHS	
8120-00-ORG	Front Loading	Cloth Frame	5.75 lb (2.61 kg)	
8121-00-ORG	Top Loading	Cloth Frame	5.75 lb (2.61 kg)	
8123-00-ORG	Top Loading	Aluminum Frame	7.50 lb (3.40 kg)	

BAGS AND CASES

Total Station, GIS and **GNSS Backpacks**

Designed to keep your Total Station, GIS and GNSS equipment safe and secure





- ▶ This pack includes a cam-lock antenna pole, adjustable straps, several interior pockets, belt loop straps, rain flap and much more
- Interior dimensions (measured between the pads): 15 x 9 x 4 in
- ▶ Pole extends from 16.5 to 36.5 inches (41.91 to 92.71 cm)
- ▶ Has 5/8 x 11 tip on antenna pole
- ▶ Weighs 2.00 lb (0.91 kg)



- ▶ The Total Station Backpack is similar in style to a commercially available lightweight day pack
- ▶ Main compartment has an innovative 'wrap' made of 3/8-inch high-density foam with hook and loop adjustment that securely cradles all total stations
- ▶ Features extra pockets and Rhinotek[™] bottom
- ▶ Weighs 2.40 lb (1.10 kg)



8125-50-ORG — Small GIS Backpack



8120-30-ORG — 400 mm Total Station Backpack (shown) 8120-40-ORG — 500 mm Total Station Backpack



- ▶ Features a double-zipped, top-loading station compartment lined with rigid foam padding, two side pockets for cables, and one front battery pocket
- ▶ Comfortable padded belt with lumbar back support system, shoulder straps with all-point adjustment features, and a rubberized carrying handle
- ▶ The free-standing aluminum frame keeps the pack upright even when fully loaded
- ▶ Has a top rain flap with closure and rain flaps on the side pockets
- ▶ Features a Rhinotek bottom
- ▶ Interior dimensions (measured between the pads): 17 x 10 x 10 in
- ▶ Exterior dimensions: 24.5 x 15 x 16 in
- ▶ Weighs 8.00 lb (3.62 kg)
- ▶ Holds 40 lb (18.14 kg)

8134-00-ORG — Robotics Backpack



- ▶ This pack, which includes cool mesh and foam back pad, offers a convenient and comfortable way to transport and manage GIS instrumentation
- ▶ Features include a built-in pocket for CamelBak® or other hydration systems
- ▶ Includes a protective rain flap
- ▶ Also features adjustable internal pockets; padded, adjustable shoulder straps, and waist belt
- ▶ Constructed of heavy-duty, high-vis polyester
- ▶ Interior dimensions: 20 x 9.5 x 4 in
- ▶ Includes a 5/8 x 11 tip
- ▶ Weighs 2.80 lb (1.27 kg)



8125-11-ORG — Large GIS Backpack with Cam-Lock Antenna Pole

Prism and Tribrach Bags make excellent tablet bags for

the field!

Prism and Tribrach Bags

Designed to keep prisms and tribrachs secure

- ▶ Heavily padded for single prisms
- Interior dimensions (measured between the pads): 5 x 7 x 2 inches
- ▶ Weighs 0.48 lb (0.22 kg)



- ▶ For triple prisms and prism targets or tribrachs
- ▶ Interior dimensions (measured between the pads): 10 x 9.5 x 3 inches
- ▶ Weighs 1.06 lb (0.48 kg)



- ▶ Heavily padded for triple prisms
- ▶ Interior dimensions (measured between the pads): 9 x 7 x 2 inches
- ▶ Weighs 0.75 lb (0.34 kg)



8080-00-ORG — Triple Prism Bag



8070-00-ORG — Single Prism Bag

- ▶ Easily holds a tribrach ▶ Interior dimensions (measured between the pads): 6 x 6 x 2 inches
- ▶ Weighs 0.40 lb (0.18 kg)



▶ Holds a tilting prism with tribrach and adapter

8081-00-ORG — Jumbo Triple Prism Bag

▶ Interior dimensions (measured between the pads): 12 x 12 x 3 inches

▶ Weighs 1.85 lb (0.84 kg)



▶ Designed for vertical triple prism assemblies

▶ Holds target with tribrach and adapter

▶ Interior dimensions (measured between the pads): 15 x 8 x 2 inches

▶ Available in Orange

▶ Weighs 1.45 lb (0.66 kg)







8130-00-ORG — Tall Triple Prism Bag



8071-00-ORG — Tribrach Case





8082-00-ORG — Super Jumbo Padded Bag



70

MAGNETIC NAILS AND HAND TOOLS



ChrisNik MagNails®, MagSpikes® and MagHubs®

Corrosion resistant and magnetized for easy detection





- Mag Nails have been coated with an environmentally friendly zinc and clear chromate to resist corrosion
- ► Stronger, more durable, higher quality, magnetic and longer lasting than other nails
- ▶ Mag Nails are larger and magnetic making them easier to locate using the naked eye or a locator
- ▶ Each box includes 100 Mag Nails

- ► Constructed of premium steel that produces the most durable survey marker in the industry
- ▶ Like the Mag Nail the Mag Spike is magnetized for easy detection
- ➤ Featuring a large center point and 1-inch (25.4 mm) diameter head makes it great for control points and property corners
- ▶ Made in the USA

- ► The Mag Hub is magnetized for easy detection and zinc plated to resist corrosion
- ► Featuring a large center point and looks like a standard survey marker
- ▶ Not made to be driven into asphalt or concrete
- ▶ Easy to carry and less expensive than stakes
- ▶ Mag Hubs come in a 30 lb (13.61 kg) box approximate quantities are below







## Chrisnik MagNails 24750-CS 3/4 x 1/8 inch 100 per box, 12 box per case 7 lb/case 241000-CS 1 x 5/32 inch 100 per box, 12 box per case 11 lb/case 241250-CS 1 1/4 x 3/16 inch 100 per box, 12 box per case 18 lb/case 241500-CS 1 1/2 x 1/4 inch 100 per box, 12 box per case 33 lb/case 242000-CS 1 1/2 x 1/4 inch 100 per box, 12 box per case 33 lb/case 242000-CS 2 x 1/4 inch 100 per box, 12 box per case 41 lb/case 242500-CS 2 1/2 x 1/4 inch 100 per box, 12 box per case 48 lb/case 242500-CS 2 1/2 x 1/4 inch 100 per box, 12 box per case 48 lb/case 242500-CS 2 1/2 x 1/4 inch 100 per box, 12 box per case 48 lb/case 242500-CS 2 1/2 x 1/4 inch 25 per box 2.5 lb (1.13 kg) 254MAGSPIKE 3/8 x 3 inch 25 per box 4.00 lb (1.18 kg) 254MAGSPIKE 3/8 x 4 1/2 inch 25 per box 4.00 lb (1.18 kg) 256MAGSPIKE 3/8 x 6 inch 20 per box 4.00 lb (1.18 kg) 258MAGSPIKE 3/8 x 8 inch 20 per box 5.00 lb (2.27 kg) 258MAGSPIKE 3/8 x 8 inch 20 per box 5.00 lb (2.27 kg) 243MAGHUBA 3/16 x 4 inch Approx885 30.00 lb (13.61 kg) 23MAGHUBA 3/16 x 4 inch Approx367 30.00 lb (13.61 kg) 23MAGHUBA 1/4 x 6 inch Approx367 30.00 lb (13.61 kg) 23MAGHUBA 1/4 x 8 inch Approx367 30.00 lb (13.61 kg) 23MAGHUBA 1/4 x 8 inch Approx367 30.00 lb (13.61 kg) 23MAGHUBA 1/4 x 8 inch Approx272 30.00 lb (13.61 kg) 23MAGHUBA 1/4 x 8 inch Approx272 30.00 lb (13.61 kg) 23MAGHUBA 1/4 x 8 inch Approx272 30.00 lb (13.61 kg) 23MAGHUBA 1/4 x 8 inch Approx272 30.00 lb (13.61 kg) 23MAGHUBA 1/4 x 8 inch Approx272 30.00 lb (13.61 kg) 23MAGHUBA 1/4 x 8 inch Approx272 30.00 lb (13.61 kg) 23MAGHUBA 1/4 x 8 inch Approx272 30.00 lb (13.61 kg) 23MAGHUBA 1/4 x 8 inch Approx272 30.00 lb (13.61 kg) 23MAGHUBA 1/4 x 8 inch Approx272 30.00 lb (13.61 kg) 23MAGHUBA 20 per box 20					
24750-CS 3/4 x 1/8 inch 100 per box, 12 box per case 7 lb/case 241000-CS 1 x 5/32 inch 100 per box, 12 box per case 11 lb/case 241250-CS 1 1/4 x 3/16 inch 100 per box, 12 box per case 18 lb/case 241500-CS 1 1/2 x 1/4 inch 100 per box, 12 box per case 33 lb/case 242000-CS 2 x 1/4 inch 100 per box, 12 box per case 41 lb/case 242500-CS 2 1/2 x 1/4 inch 100 per box, 12 box per case 48 lb/case Chrisnik MagSpikes 253MAGSPIKE 3/8 x 3 inch 25 per box 2.5 lb (1.13 kg) 254MAGSPIKE 3/8 x 4 1/2 inch 25 per box 4.00 lb (1.18 kg) 256MAGSPIKE 3/8 x 6 inch 20 per box 4.00 lb (1.18 kg) 258MAGSPIKE 3/8 x 8 inch 20 per box 5.00 lb (2.27 kg) Chrisnik MagHubs 23MAGHUB4 3/16 x 4 inch Approx885 30.00 lb (13.61 kg) 23MAGHUB6 1/4 x 6 inch Approx367 30.00 lb (13.61 kg)	PART NO.	SIZE	QUANTITY	WEIGHTS	
242000-CS 2 x 1/4 inch 100 per box, 12 box per case 41 lb/case Chrisnik MagSpikes 253MAGSPIKE 3/8 x 3 inch 25 per box 2.5 lb (1.13 kg) 254MAGSPIKE 3/8 x 4 1/2 inch 25 per box 4.00 lb (1.18 kg) 255MAGSPIKE 3/8 x 6 inch 20 per box 4.00 lb (1.18 kg) 258MAGSPIKE 3/8 x 8 inch 20 per box 5.00 lb (2.27 kg) Chrisnik MagHubs 23MAGHUB4 3/16 x 4 inch Approx885 30.00 lb (13.61 kg) 23MAGHUB6 1/4 x 6 inch Approx367 30.00 lb (13.61 kg)			Chrisnik MagNails		
242000-CS 2 x 1/4 inch 100 per box, 12 box per case 41 lb/case Chrisnik MagSpikes 253MAGSPIKE 3/8 x 3 inch 25 per box 2.5 lb (1.13 kg) 254MAGSPIKE 3/8 x 4 1/2 inch 25 per box 4.00 lb (1.18 kg) 255MAGSPIKE 3/8 x 6 inch 20 per box 4.00 lb (1.18 kg) 258MAGSPIKE 3/8 x 8 inch 20 per box 5.00 lb (2.27 kg) Chrisnik MagHubs 23MAGHUB4 3/16 x 4 inch Approx885 30.00 lb (13.61 kg) 23MAGHUB6 1/4 x 6 inch Approx367 30.00 lb (13.61 kg)	24750-CS	3/4 x 1/8 inch	100 per box, 12 box per case	7 lb/case	
242000-CS 2 x 1/4 inch 100 per box, 12 box per case 41 lb/case Chrisnik MagSpikes 253MAGSPIKE 3/8 x 3 inch 25 per box 2.5 lb (1.13 kg) 254MAGSPIKE 3/8 x 4 1/2 inch 25 per box 4.00 lb (1.18 kg) 255MAGSPIKE 3/8 x 6 inch 20 per box 4.00 lb (1.18 kg) 258MAGSPIKE 3/8 x 8 inch 20 per box 5.00 lb (2.27 kg) Chrisnik MagHubs 23MAGHUB4 3/16 x 4 inch Approx885 30.00 lb (13.61 kg) 23MAGHUB6 1/4 x 6 inch Approx367 30.00 lb (13.61 kg)	241000-CS	1 x 5/32 inch	100 per box, 12 box per case	11 lb/case	
242000-CS 2 x 1/4 inch 100 per box, 12 box per case 41 lb/case Chrisnik MagSpikes 253MAGSPIKE 3/8 x 3 inch 25 per box 2.5 lb (1.13 kg) 254MAGSPIKE 3/8 x 4 1/2 inch 25 per box 4.00 lb (1.18 kg) 255MAGSPIKE 3/8 x 6 inch 20 per box 4.00 lb (1.18 kg) 258MAGSPIKE 3/8 x 8 inch 20 per box 5.00 lb (2.27 kg) Chrisnik MagHubs 23MAGHUB4 3/16 x 4 inch Approx885 30.00 lb (13.61 kg) 23MAGHUB6 1/4 x 6 inch Approx367 30.00 lb (13.61 kg)	241250-CS	1 1/4 x 3/16 inch	100 per box, 12 box per case	18 lb/case	
242000-CS 2 x 1/4 inch 100 per box, 12 box per case 41 lb/case Chrisnik MagSpikes 253MAGSPIKE 3/8 x 3 inch 25 per box 2.5 lb (1.13 kg) 254MAGSPIKE 3/8 x 4 1/2 inch 25 per box 4.00 lb (1.18 kg) 255MAGSPIKE 3/8 x 6 inch 20 per box 4.00 lb (1.18 kg) 258MAGSPIKE 3/8 x 8 inch 20 per box 5.00 lb (2.27 kg) Chrisnik MagHubs 23MAGHUB4 3/16 x 4 inch Approx885 30.00 lb (13.61 kg) 23MAGHUB6 1/4 x 6 inch Approx367 30.00 lb (13.61 kg)	241500-CS	1 1/2 x 1/4 inch	100 per box, 12 box per case	33 lb/case	
Chrisnik MagSpikes 253MAGSPIKE 3/8 x 3 inch 25 per box 2.5 lb (1.13 kg) 3/8 x 4 1/2 inch 25 per box 4.00 lb (1.18 kg) 3/8 x 6 inch 25 per box 4.00 lb (1.18 kg) 3/8 x 6 inch 20 per box 4.00 lb (1.18 kg) 3/8 x 8 inch 5.00 lb (2.27 kg) 5/00 lb (2.27 kg)	242000-CS	2 x 1/4 inch	100 per box, 12 box per case	41 lb/case	
Chrisnik MagSpikes 253MAGSPIKE 3/8 x 3 inch 25 per box 2.5 lb (1.13 kg) 3/8 x 4 1/2 inch 25 per box 4.00 lb (1.18 kg) 3/8 x 6 inch 25 per box 4.00 lb (1.18 kg) 3/8 x 6 inch 20 per box 4.00 lb (1.18 kg) 3/8 x 8 inch 5.00 lb (2.27 kg) 5/00 lb (2.27 kg)	242500-CS	2 1/2 x 1/4 inch	100 per box, 12 box per case	48 lb/case	
254MAGSPIKE 3/8 x 4 1/2 inch 25 per box 4.00 lb (1.18 kg) 256MAGSPIKE 3/8 x 6 inch 20 per box 4.00 lb (1.18 kg) 258MAGSPIKE 3/8 x 8 inch 20 per box 5.00 lb (2.27 kg) Chrisnik MagHubs 23MAGHUB4 3/16 x 4 inch Approx885 30.00 lb (13.61 kg) 23MAGHUB6 1/4 x 6 inch Approx367 30.00 lb (13.61 kg)			Chrisnik MagSpikes		
256MAGSPIKE 3/8 x 6 inch 20 per box 4.00 lb (1.18 kg) 258MAGSPIKE 3/8 x 8 inch 20 per box 5.00 lb (2.27 kg) Chrisnik MagHubs 23MAGHUB4 3/16 x 4 inch Approx885 30.00 lb (13.61 kg) 23MAGHUB6 1/4 x 6 inch Approx367 30.00 lb (13.61 kg)	253MAGSPIKE	3/8 x 3 inch	25 per box	2.5 lb (1.13 kg)	
Chrisnik MagHubs 23MAGHUB4 3/16 x 4 inch Approx885 30.00 lb (13.61 kg) 23MAGHUB6 1/4 x 6 inch Approx367 30.00 lb (13.61 kg)	254MAGSPIKE	3/8 x 4 1/2 inch	25 per box	4.00 lb (1.18 kg)	
Chrisnik MagHubs 23MAGHUB4 3/16 x 4 inch Approx885 30.00 lb (13.61 kg) 23MAGHUB6 1/4 x 6 inch Approx367 30.00 lb (13.61 kg)	256MAGSPIKE	3/8 x 6 inch	20 per box	4.00 lb (1.18 kg)	
23MAGHUB4 3/16 x 4 inch Approx885 30.00 lb (13.61 kg) 23MAGHUB6 1/4 x 6 inch Approx367 30.00 lb (13.61 kg)	258MAGSPIKE	3/8 x 8 inch	20 per box	5.00 lb (2.27 kg)	
23MAGHUB6 1/4 x 6 inch Approx367 30.00 lb (13.61 kg)			Chrisnik MagHubs		
	23MAGHUB4	3/16 x 4 inch	Approx885	30.00 lb (13.61 kg)	
23MAGHUB8 1/4 x 8 inch Approx272 30.00 lb (13.61 kg)	23MAGHUB6	1/4 x 6 inch	Approx367	30.00 lb (13.61 kg)	
	23MAGHUB8	1/4 x 8 inch	Approx272	30.00 lb (13.61 kg)	

Flagging Dispenser and Marker







- ▶ Permanent marker are leak-proof with a seamless metal body
- ▶ Chisel tip marks are extremely durable on wood, metal, and more
- ▶ AP certified non-toxic
- ▶ Box of 12 weighs 3.75 lb (1.70 kg)



9060-14 — Dixon Redimark Marker - Black



- ▶ The steel Presco Roll Flagging Belt Dispenser is a convenient time-saver
- ▶ Weighs 1.30 lb (0.59 kg)



8025-00-ORG — Padded Flagging Dispenser



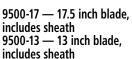


MISCELLANEOUS FIELD ACCESSORIES

Miscellaneous Accessories

▶ Choose between a 17.5 inch blade and a 13 inch blade for clearing that thick underbrush on the job site

▶ Weighs approx. 1.00 lb (0.45 kg)





▶ 9500-01 for knife and scissor sharpening

▶ 9500-02 for Axes or other edged tool sharpening

▶ 9500-01 weighs 0.05 lb (0.02 kg)

▶ 9500-02 weighs 0.20 lb (0.09 kg)



9500-01 — For knives and scissors 9500-02 — For hand tools



▶ Shot bags are great for holding down maps or blueprints in windy conditions

▶ Weighs 1.50 lb (0.68 kg)



8010-10-BLU — Cordura Shot Bag



- ▶ Lightweight aluminum center punches are great for marking a variety of materials or punching starter holes for nails or drill bits
- ▶ Durable removable-tip scribers are perfect for making quick and accurate marks on hard work pieces
- ▶ The scriber features a durable tungsten carbide point that is able to make precise marks to 1/100th of an inch
- ▶ The magnetic cap quickly cleans up stray metal shavings



9068-02 — Heavy-Duty Center Punch 9068-03 — Carbide Scriber



▶ Replacement caps and points fit all SECO plumb bobs



6000-001 — Plumb Bob Cap 6000-002 — Plumb Bob Point



▶ Pin cushion for holding stake tacks



25456855 — Stake Tacks 1 LB 2180-00 — Regular Tac Ball 2180-01 — Tac Ball with Clip



- ▶ The 3/16 inch spring steel, 14 inch pins are powder-painted red and white, alternating at each inch
- Quiver (8041-00-ORG) sold separately
- ▶ Weighs 1.54 lb (0.70 kg)



2183-00 — Marking Pins 11 count



▶ The 24 yard (22 m) refillable cord comes in many colors



6001-06 — Gammon Reel 7 ft (2 m) 6001-12 — Gammon Reel 12 ft (3.7 m)



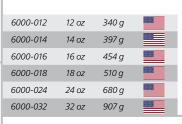
- ▶ 24 yard (22 m) bobbin of Gammon Reel refill cord
- Available in flo red, flo yellow and orange



6001-FR — Gammon Reel Refill - Flo Red 6001-OR — Gammon Reel Refill - Orange



▶ Each solid brass bob features a hardened steel point and a storage area for a spare point



▶ Heavy-duty sheath is double stitched top grain leather with a belt loop for SECO plumb bobs



6000-160 — Leather Sheath for 14-18 oz (397-454 g) 6000-240 — Leather Sheath for 24-32 oz (510-907 g)

6000-120 — Leather Sheath for 10-12 oz (283-340 g)

- ▶ 10 lb of Shiners with bag included
- **2181-10** approximate qty: 1,125
- **2182-10** approximate qty: 1,300
- ▶ Weighs 10.00 lb (4.53 kg)



2181-10 — Bulk Shiners - Flat 2182-10 — Bulk Shiners - Raised



- ▶ Raised Shiners are 1.94 in (49.3 mm) OD
- ▶ Features a raised 29 mm center
- ▶ Weighs 1.00 lb (0.45 kg)



2182-00 — Raised Shiners, 260 count

- ▶ Flat shiners are 2.25 in (57.2 mm) OD
- ▶ Featuring punched centers with crimped edges

▶ Weighs 2.60 lb (1.18 kg)



2181-00 — Flat Shiners, 250 count





BRASS SURVEY MARKERS AND RITE IN THE RAIN



Brass Survey Marker

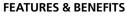
Permanent monument markers for survey control points.











- ▶ Both flat and dome top
- ▶ Pressure cast from solid brass
- ▶ Can be hand stamped in the
- ▶ 1 3/8" (34.925 mm) 2 1/2" (63.5 mm) diameter head
- ▶ Features a 2" (50.8 mm) ribbed cross section shank for staying power and prevents marker from turning or loosening
- ▶ 1/8" (3.5 mm) head thickness thick top with a matte finish

Install in fresh concrete or insert into drilled hole and secure with epoxy

ALSO AVAILABLE: 2183-10 Metal Stamp Kit: available to hand stamp your markers with necessary RCE (Registered Civil Engineer) #; LS (Land Surveyor) #; or other data information. 1/4 inch, customizable

PART NO.	DIAMETER	ТОР	WEIGHT(g)	WEIGHT(oz)	
2183-01	1 375 in	Flat	49.3 g	1.74 oz	
2183-02	2 in	Flat	83.0 g	2.93 oz	
2183-03	2.5 in	Flat	111.5 g	3.93 oz	
2183-05	2 in	Dome	110.2 g	3.89 oz	
2183-06	2.5 in	Dome	157.8 g	5.57 oz	
2183-04	3 in	Flat	139 g	4.93 oz	
2183-07	3 in	Dome	204 g	7.2 oz	

Rite in the Rain



- ▶ Rite in the Rain bound books ensure that your valuable data won't be lost
- ▶ These all-weather books have 160 pages (80 sheets), including a title and contents page
- ▶ This 4-¾ x 7-1/2 inch yellow field book also features a sewn binding
- ▶ Weighs 0.65 lb (0.29 kg)



Transit Pattern 8 vertical lines to the inch





310F — Level Pattern Bound Books



- ▶ Page Size: 4.625 x 7-inch (11.75 x 17.78 cm)
- ▶ Fits Yellow Binder (Part No. 200)
- ▶ Pattern: Field
- ▶ Sold in Packs of 100 sheets
- ▶ Weighs 0.55 lb (0.25 kg)



352 — Field pattern **Standard Loose Leaf Sheets**

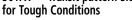


- ▶ Overall Size: 4.625 x 7 inches (11.75 x 17.78 cm)
- ▶ Cover Material: field flex
- ▶ Binding: side stapled
- ▶ Number of Pages: 48 (numbered)
- Number of Sheets: 24
- ▶ Sold in Packs of 3
- ▶ Weighs 0.56 lb (0.25 kg) (3-pack)



311FX — Level pattern Side-stapled Notebook for Tough Conditions

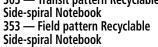
301FX — Transit pattern Side-stapled Notebook



- ▶ Overall Size: 4.625 x 7 inches (11.75 x 17.78 cm)
- ▶ Soft Cover Material: Polydura (recycled material)
- ▶ Binding: side-spiral
- ▶ Number of Pages: 64 (32 sheets)
- ▶ Weighs 0.20 lb (0.09 kg)













	· <u></u> -
<u> </u>	

74



<u> </u>



2019 INDEX BY PART NUMBER

PART NUMBER	PAGE	PART NUMBER	PAGE	PART NUMBER	PAGE
23MAGHUB4	71	2153-10-BLK	39	4811-32P3	56
23MAGHUB6	71	2154-02-BLK	38	4811-32P6	56
23MAGHUB8	71	2154-04-BLK	38	4852-14	57
253MAGSPIKE	71	2154-BATT	38	4852-15	61
254MAGSPIKE	71	2159-01-BLK	40	4852-16	61
256MAGSPIKE	71	2159-03-BLK	41	4852-17	60
258MAGSPIKE	71	2159-04-BLK	41	4852-18	61
300F	73	2159-050	40	4900-00	23
301FX	73	2159-06	40	5001-10	14
303	73	2159-07	40	5001-12	14
310F	73	2180-00	72	5001-20	14
311FX	73	2180-01	72	5010-00-FLY	18
352	73	2181-00	72	5010-00-RED	18
353	73	2181-10	72	5010-01	18
2001-00	39	2182-00	72	5070-051-40	14
2002-00	39	2182-10	72	5079-066	20
2010-00	39	2183-00	72	5081-052-40	14
2020-00	39	2183-01	73	5110-00-FLY	24
2070-00	39	2183-02	73	5110-01-FLY	24
2070-02	16	2183-03	73	5111-00	11
2071-00	39	2183-04	73	5111-00-SS	11
2072-050	5	2183-05	73	5111-04	11
2072-30	5	2183-06	73	5111-04-051	11
2072-31	5	2183-07	73	5113-012	11
2072-32	5	3003-06	52	5114-01	11
2072-33	5	3003-07	52	5114-02	11
2072-51	36	3003-08	52	5114-050	11
2072-52	36	3003-10	52		E386 - 486
2072-60	61	3003-14	52		
2080-00	23	3006-06	52		26.50
2080-SS	23	3006-07	52	Contract to the	- C
2090-00	23	3006-08	52		- Currel
2090-01	17	3006-10	52	第二十二十二十二十二十二十二十二十二十二十二十二十二十二十二十二十二十二十二十	1 T
2090-02	17	3006-11	52		and I
2090-04	17	3006-17	52		
2090-06	17 17	3006-18	52 36	SEA COLOR	in the
2090-07	17 20	4 520 800 4040-05	56 54		-075B
2090-10	20	4040-30	54	A STATE OF THE STA	
2090-11	20	4040-60	54		-
2090-12 2090-13	20	4050-01	54	A COLUMN	S. P.
2090-13	20	4200-00	54		
2090-14	20	4300-00	54		1000
2090-15	20	4769-00	52	STATE OF MINES	- ALC: (1)
2090-17	20	4769-00	52	5114-051	11
2090-19	20	4769-01	52	5114-051	11
2090-21	20	4769-02	52	5114-10	12
2120-00	11	4769-03	52	5114-20	12
2130-00	11	4769-04	52	5114-21	12
2131-00	23	4769-06	52	5114-40-01	12
2131-00	23	4770-00	53	5119-00-FLY	5
2132-01	11	4770-00	53	5119-00-FOR	5
2132-01	9	4811-24	56	5119-00-YEL	5
2133-05	9	4811-24P1	56	5119-10-FLY	5
2133-05	47	4811-24P2	56	5119-10-YEL	5
2152-04-BLK	39	4811-24P3	56	5125-00-YEL	9
2152-04-BLK 2152-05-BLK	39	4811-24P4	56	5125-00-1EL	9
2152-05-BLK 2152-06-BLK	39	4811-24P5	56	5125-050	11
2152-06-BLK 2152-07-BLK	38	4811-24P6	56	5125-056	11
2152-07-BLK 2153-02-BLK	38 39	4811-24P7	56	5125-050 5125-057-FLY	11
2153-02-BLK 2153-04-BLK	39 39	4811-24P8	56	5125-058	24
2153-04-BLK 2153-05-BLK	39 39	4811-32	56	5125-056 5125-06-YEL	9
2153-06-BLK	38	4811-32P1	56	5125-20-FLY	10

PART NUMBER	PAGE	PART NUMBER	PAGE
4811-32P3	56	5125-22-FLY	10
4811-32P6	56	5126-10	11
4852-14	57	5128-00	9
4852-15	61	5128-052	11
4852-16	61	5128-08	9
4852-17	60	5128-20	10
4852-18	61	5128-22	10
4900-00	23	5128-24	10
5001-10	14	5129-50	10
5001-12	14	5129-51	10
5001-20	14	5129-52	18
5010-00-FLY	18	5129-53	18
5010-00-RED	18	5129-54	18
5010-01	18	5129-70	10
5070-051-40	14	5129-71	10
5079-066	20	5129-72	19
5081-052-40	14	5129-73	19
5110-00-FLY	24	5130-00-FLY	24
5110-01-FLY	24	5130-01-FLY	24
5111-00	11	5130-10	24
5111-00-SS	11	5131-00-YEL	24
5111-04	11	5131-01-FLY	24
5111-04-051	11	5132-00-ACL	24
5113-012	11	5139-02-FLY	47
5114-01	11	5140-02-WOR	24
5114-02	11	5143-00-FLY	24
5114-050	11	5143-02	24



2				
	5114-051	11	5144-00-FLY	24
	5114-10	11	5144-02	24
	5114-20	12	5145-00-FLY	24
	5114-21	12	5145-02	24
	5114-40-01	12	5145-03	24
	5114-40-02	12	5145-04	24
	5119-00-FLY	5	5150-02-WOR	24
	5119-00-FOR	5	5160-02-WOR	24
	5119-00-YEL	5	5180-00	23
	5119-10-FLY	5	5181-00	23
	5119-10-YEL	5	5182-001	24
	5125-00-YEL	9	5187-00	11
	5125-01-YEL	9	5187-00-SS	11
	5125-050	11	5190-00	23
	5125-056	11	5191-00	23
	5125-057-FLY	11	5192-00	23
	5125-058	24	5192-02	23
	5125-06-YEL	9	5193-04	23
	5125-20-FLY	10	5194-00	23
	5125-20-YEL	10	5194-003	23

5194-03	23
5194-04	23
5194-05	23
5194-07	23
5194-10	23
5194-10-002	23
5195-01	23
5196-02	9
5196-07	9
5196-13	9
5196-13-005	9
5196-17	9
5196-18	9
5196-19	9
5196-20	9
5198-052	8
5198-052	8
5198-054	
	8
5198-056	8
5198-059	8
5198-073	8
5198-081	8
5198-086	8
5198-152	8
5198-153	8
5198-157	22
5198-163	22
5199-050	8
5199-051	8
5199-052	8
5199-054	8
5200-050	7
5200-058	7
5200-059	7
5200-062	7
5200-064	7
5200-065	7
5200-069	7
5200-070	7
5200-072	7
5200-073	7
5200-074	7
5200-075	7
5200-076	7
5200-077	7
5200-150	8
5200-151	8
5200-152	8
5200-154	8
5200-155	8
5200-16-050	6
5200-160	8
5200-164	8
5200-165	8
5200-166	8
5200-17-050	6
	-

5200-201

5200-29-050

5200-29-051 5200-30

5200-30-051 5200-31

5200-31-051

8

6 7

6 7

6

PART NUMBER

5194-01

PAGE

23

2019 INDEX BY PART NUMBER



PART NUMBER PAGE 5200-32 6 5200-33 6 5200-35 6 5200-35-051 7 5200-38-051 7 5200-38-051 7 5200-39-051 7 5200-40-051 7 5200-41 7 5200-42 6 5200-42 6 5200-95 7 5200-96 7 5214-00 26 5214-01 24 5216-00 32 5217-04-FLY 25 5217-04-FLY 25 5217-04-FLY 25 5217-04-RED 25 5217-04-FLY 26 5217-05-FL 26 5217-05-FL 26 5217-05-FL 26 5217-05-FL 26 5217-05-FL 26 5217-07-T 25 5217-15-ABK 17 5217-20-FLY 28 5217-20-FLY 25 <th></th> <th></th>		
5200-33 6 5200-35 6 5200-35 6 5200-35-051 7 5200-37-051 7 5200-38-051 7 5200-39-051 7 5200-40-051 7 5200-41 7 5200-41 7 5200-42 6 5200-42-051 7 5200-95 7 5200-96 7 5214-00 26 5214-01 24 5216-00 32 5217-04-FLY 25 5217-04-FLY 25 5217-04-FLD 25 5217-05-FLO 26 5217-05-FLO 26 5217-05-FLO 26 5217-05-FLV 26 5217-15-ABK 17 5217-20-FLV 48 5217-20-FLV 25 5217-40-FLV 25 5217-40-FLV 25 5217-40-FLV 25 5217-40-FLV 25 5217-40-FLV 26 5218-02-FLV 26 5218	PART NUMBER	PAGE
5200-33 6 5200-35 6 5200-35 6 5200-35-051 7 5200-37-051 7 5200-38-051 7 5200-39-051 7 5200-40-051 7 5200-41 7 5200-41 7 5200-42 6 5200-42-051 7 5200-95 7 5200-96 7 5214-00 26 5214-01 24 5216-00 32 5217-04-FLY 25 5217-04-FLY 25 5217-04-FLD 25 5217-05-FLO 26 5217-05-FLO 26 5217-05-FLO 26 5217-05-FLV 26 5217-15-ABK 17 5217-20-FLV 48 5217-20-FLV 25 5217-40-FLV 25 5217-40-FLV 25 5217-40-FLV 25 5217-40-FLV 25 5217-40-FLV 26 5218-02-FLV 26 5218	5200-32	6
5200-35-051 7 5200-37-051 7 5200-38-051 7 5200-39-051 7 5200-40-051 7 5200-41 7 5200-42 6 5200-42-051 7 5200-95 7 5200-96 7 5214-00 26 5214-01 24 5216-00 32 5217-04-FLY 25 5217-04-FD 25 5217-04-FLY 25 5217-04-FL 25 5217-04-FL 25 5217-05-FL 26 5217-07-72 25 5217-15-ABK 17 5217-20-FLY 48 5217-21-FOR 48 5217-20-FLY 25 5217-40-FLY 25 5217-40-FLY		
5200-37-051 7 5200-38-051 7 5200-39-051 7 5200-40-051 7 5200-41 7 5200-41 7 5200-42 6 5200-42-051 7 5200-95 7 5200-96 7 5214-00 26 5214-01 24 5216-00 32 5217-04-FLY 25 5217-04-FD 25 5217-04-FLY 25 5217-04-FL 25 5217-04-FL 25 5217-05-FL 26 5217-05-FLY 26 5217-05-FLY 26 5217-05-FLY 26 5217-05-FLY 26 5217-05-FLY 26 5217-07-72 25 5217-15-ABK 17 5217-20-FLY 48 5217-21-FOR 48 5217-20-FLY 25 5217-40-FLY 25 5217-40-FLY 25 5217-40-FLY 25 5217-40-FLY <td>5200-35</td> <td>6</td>	5200-35	6
5200-38-051 7 5200-39-051 7 5200-40-051 7 5200-41 7 5200-42 6 5200-42-051 7 5200-95 7 5200-96 7 5214-00 26 5214-01 24 5216-00 32 5217-04-FLY 25 5217-04-FOR 25 5217-04-FLY 25 5217-04-FL 25 5217-05-FLO 26 5217-05-FLY 28 5217-05-FLY 28 5217-05-FLY 28 5217-05-FLY 28 5217-05-FLY 28 5217-15-ABK 17 5217-20-FLY 28 5217-21-FOR 48 5217-21-FOR 48 5217-30-SLY 25 5217	5200-35-051	7
5200-39-051 7 5200-40-051 7 5200-41 7 5200-41 7 5200-42 6 5200-95 7 5200-96 7 5214-00 26 5214-01 24 5216-00 32 5217-04-FLY 25 5217-04-FLY 25 5217-04-FL 25 5217-04-FL 25 5217-05-FL 26 5217-05-FL 28 5217-05-FL 28 5217-05-FL 28 5217-15-ABK 17 5217-20-FLY 28 5217-21-FOR 48 5217-21-FOR 48 5217-240-FL 25 5217-40-FLY	5200-37-051	7
5200-40-051 7 5200-41 7 5200-41-051 7 5200-42 6 5200-95 7 5200-96 7 5214-00 26 5214-01 24 5216-00 32 5217-04-FLY 25 5217-04-FOR 25 5217-04-FLY 25 5217-04-FLD 26 5217-05-FLO 26 5217-05-FLY 28 5217-05-FLY 28 5217-05-FLY 28 5217-20-FLY 28 5217-21-FOR 48 5217-20-FLY 25 5217-40-FLY 25 5217-40-FLY 25 5217-40-FLY 25 5217-50-XXX 25 5218-02-FLY 26 5218-02-FLY 26 5	5200-38-051	
5200-41 7 5200-42-051 7 5200-42-051 7 5200-95 7 5200-96 7 5214-00 26 5214-01 24 5216-00 32 5217-04-FLY 25 5217-04-FQ 25 5217-04-FQ 25 5217-04-FQ 25 5217-04-YEL 25 5217-05-FLO 26 5217-05-FLY 26 5217-05-FLY 26 5217-05-FLY 26 5217-05-FLY 26 5217-05-FLY 26 5217-05-FLY 28 5217-05-FLY 48 5217-20-FLY 48 5217-21-FOR 48 5217-30-SELY 25 5217-40-FLY 25 5217-40-FLY 26 <t< td=""><td></td><td></td></t<>		
5200-41-051 7 5200-42 6 5200-42-051 7 5200-95 7 5200-96 7 5214-00 26 5214-01 24 5216-00 32 5217-04-FLY 25 5217-04-FLY 25 5217-04-FL 25 5217-04-YEL 25 5217-05-FLO 26 5217-05-FLY 26 5217-05-FLY 26 5217-05-FL 26 5217-05-FLY 26 5217-05-FLY 26 5217-05-FLY 26 5217-05-YEL 26 5217-20-FLY 48 5217-20-FLY 48 5217-21-FOR 48 5217-20-FLY <td></td> <td></td>		
5200-42 6 5200-42-051 7 5200-95 7 5200-96 7 5214-00 26 5214-01 24 5216-00 32 5217-04-FLY 25 5217-04-FQ 25 5217-04-FQ 25 5217-04-FQ 25 5217-04-YEL 25 5217-05-FLO 26 5217-05-FLY 26 5217-05-FLY 26 5217-05-YEL 26 5217-05-YEL 26 5217-05-YEL 26 5217-07-YEL 26 5217-07-YEL 26 5217-20-FLY 48 5217-20-FLY 28 5217-21-FOR 48 5217-21-FOR 48 5217-21-FOR 48 5217-21-FOR 48 5217-21-FOR 48 5217-21-FOR 48 5217-30-FLY 25 5217-40-FLY 25 5217-40-FLY <td></td> <td></td>		
5200-42-051 7 5200-95 7 5200-96 7 5214-00 26 5214-01 24 5216-00 32 5217-04-FLY 25 5217-04-FOR 25 5217-04-FD 25 5217-04-FL 25 5217-05-FLO 26 5217-05-FLY 26 5217-05-FLY 26 5217-05-FLY 26 5217-05-YEL 26 5217-05-FLY 28 5217-07-YE 25 5217-15-ABK 17 5217-20-FLY 48 5217-21-FOR 48 5217-20-FLY 25 5217-40-FLY 25 5217-40-FLY 25 5217-40-FLY 25 5217-40-YEL 25 5217-50-XXX 25 5218-02-FLY 26 5218-02-FLY 26 5218-02-FDR 26 5218-02-FDR 26 5218-02-Y		
5200-95 7 5200-96 7 5214-00 26 5214-01 24 5216-00 32 5217-04-FLY 25 5217-04-FU 25 5217-04-FU 25 5217-04-YEL 25 5217-05-FLO 26 5217-05-FLY 26 5217-05-YEL 26 5217-05-YEL 26 5217-05-YEL 26 5217-05-YEL 26 5217-05-YEL 26 5217-07-YEL 26 5217-15-ABK 17 5217-20-FLY 48 5217-21-FOR 48 5217-20-FLY 25 5217-40-FLY 25 5217-40-FLY 25 5217-40-YEL 25 5217-50-XXX 25 5218-02-FLY 26 5218-02-FLY 26 5218-02-FRD 26 5218-02-YEL 26 5218-02-YEL 26 5218-40		
5200-96 7 5214-00 26 5214-01 24 5216-00 32 5217-04-FLY 25 5217-04-FOR 25 5217-04-FD 25 5217-04-YEL 25 5217-05-FLO 26 5217-05-FLY 26 5217-05-FLY 26 5217-05-YEL 26 5217-05-YEL 26 5217-072 25 5217-07-YEL 26 5217-20-FLY 48 5217-21-FOR 48 5217-20-FLY 28 5217-30-SC 48 5217-40-FLY 25 5217-40-FLY 25 5217-40-FLY 25 5217-40-YEL 25 5217-50-XXX 25 5218-02-FLY 26 5218-02-FLY 26 5218-02-FDR 26 5218-02-FDR 26 5218-02-YEL 26 5218-40-FLY 26 5218-		
5214-01 24 5216-00 32 5217-04-FLY 25 5217-04-FOR 25 5217-04-RED 25 5217-04-YEL 25 5217-05-FLO 26 5217-05-FLY 26 5217-05-YEL 26 5217-05-YEL 26 5217-072 25 5217-15-ABK 17 5217-20-FLY 48 5217-21-FOR 48 5217-21-FOR 48 5217-20-FLY 26 5217-40-RED 25 5217-40-FLY 25 5217-40-PL 25 5217-40-PL 25 5217-40-PL 26 5218-02-FLY 26 5218-02-FLY 26 5218-02-FR 26 5218-02-PEL 26 5218-02-PEL 26 5218-40-FLY 26 5218-40-FLY 26 5218-40-FLY 26 5218-40-PL 26 <td< td=""><td></td><td></td></td<>		
5216-00 32 5217-04-FLY 25 5217-04-FOR 25 5217-04-FD 25 5217-04-YEL 25 5217-05-FLO 26 5217-05-FLY 26 5217-05-YEL 26 5217-072 25 5217-15-ABK 17 5217-20-FLY 48 5217-21-FOR 48 5217-21-FOR 48 5217-20-FLY 26 5217-40-FLY 25 5217-40-FLY 25 5217-40-YEL 25 5217-40-YEL 25 5217-40-YEL 26 5218-02-FLY 26 5218-02-FLY 26 5218-02-FLY 26 5218-02-FB 26 5218-02-YEL 26 5218-02-YEL 26 5218-40-FLY 26 5218-40-FLY 26 5218-40-FLY 26 5218-40-FLY 26 5218-40-FLY 26 5219-03 25 5220-13-BLK 45	5214-00	26
5217-04-FLY 25 5217-04-FOR 25 5217-04-RED 25 5217-04-YEL 25 5217-05-FLO 26 5217-05-FLY 26 5217-05-RED 26 5217-072 25 5217-15-ABK 17 5217-20-FLY 48 5217-21-FOR 48 5217-21-FOR 48 5217-40-FLY 25 5217-40-FLY 25 5217-40-YEL 25 5217-40-YEL 25 5217-40-YEL 25 5217-40-YEL 26 5218-02-FLY 26 5218-02-FLY 26 5218-02-FED 26 5218-02-YEL 26 5218-02-YEL 26 5218-02-YEL 26 5218-40-FLY 26 5218-40-FLY 26 5218-40-FLY 26 5218-40-FLY 26 5218-40-FLY 26 5218-40-FLY 26 <tr< td=""><td>5214-01</td><td>24</td></tr<>	5214-01	24
5217-04-FOR 25 5217-04-RED 25 5217-04-YEL 25 5217-05-FLO 26 5217-05-FLY 26 5217-05-YEL 26 5217-072 25 5217-15-ABK 17 5217-20-FLY 48 5217-21-FOR 48 5217-21-FOR 48 5217-40-FLY 25 5217-40-FLY 25 5217-40-YEL 25 5217-40-YEL 25 5217-40-YEL 26 5218-02-FLY 26 5218-02-FLY 26 5218-02-FDR 26 5218-02-FDR 26 5218-02-FD 26 5218-02-FD 26 5218-02-FD 26 5218-02-FD 26 5218-40-FLY 26 5218-40-FLY 26 5218-40-FLY 26 5218-40-FL 26 5219-03 25 5219-03 25 <td< td=""><td>5216-00</td><td>32</td></td<>	5216-00	32
5217-04-RED 25 5217-04-YEL 25 5217-05-FLO 26 5217-05-FLY 26 5217-05-RED 26 5217-05-YEL 26 5217-072 25 5217-15-ABK 17 5217-20-FLY 48 5217-21-FOR 48 5217-30 26 5217-40-FLY 25 5217-40-FLY 25 5217-40-YEL 25 5217-40-YEL 25 5217-40-YEL 26 5218-02-FLY 26 5218-02-FLY 26 5218-02-FDR 26 5218-02-FDR 26 5218-02-YEL 26 5218-02-YEL 26 5218-40-YEL 26 5218-40-FLY 26 5218-40-FLY 26 5218-40-FL 26 5218-40-FL 26 5218-40-FL 26 5218-40-FL 26 5218-40-FL 26	5217-04-FLY	
5217-04-YEL 25 5217-05-FLO 26 5217-05-FLY 26 5217-05-FLY 26 5217-05-YEL 26 5217-072 25 5217-15-ABK 17 5217-20-FLY 48 5217-20-FLY 48 5217-30 26 5217-40-FLY 25 5217-40-FLY 25 5217-40-FLY 25 5217-40-FLY 25 5217-40-FLY 25 5218-02-FLY 26 5218-02-FLY 26 5218-02-FLY 26 5218-02-FLY 26 5218-02-FL 26 5218-02-YEL 26 5218-15-ABK 26 5218-40-FLY 26 5218-40-FLY 26 5218-40-FLY 26 5218-40-FLY 26 5218-40-FLY 26 5218-15-ABK 45 5219-05 25 5219-05 25 5220-13-BLK 45 5300-11 47 5300-12 47 5301-21-BLK 46 5301-21-BLK 46 5301-21-BLK 46 5301-21-BLK 46 5301-31-BLK 45 5301-31-BLK 45 5302-13-BLK 44 5302-13-BLK 44 5302-13-BLK 45 5321-17-ORG 44 5401-21-BLK 46 5402-13-BLK 46		
5217-05-FLO 26 5217-05-FLY 26 5217-05-RED 26 5217-05-YEL 26 5217-072 25 5217-15-ABK 17 5217-20-FLY 48 5217-21-FOR 48 5217-21-FOR 48 5217-40-FLY 25 5217-40-FLY 25 5217-50-XXX 25 5218-02-FLY 26 5218-02-FL 26 5218-02-FL 26 5218-02-FL 26 5218-40-FLY 26 5218-40-FLY 26 5218-40-FLY 26 5218-40-FLY 26 5218-40-FLY 26 5218-40-FLY 26		
5217-05-FLY 26 5217-05-RED 26 5217-05-YEL 26 5217-072 25 5217-15-ABK 17 5217-20-FLY 48 5217-21-FOR 48 5217-21-FOR 48 5217-40-FLY 25 5217-40-FLY 25 5217-40-YEL 25 5217-50-XXX 25 5218-02-FLY 26 5218-02-FD 26 5218-40-FLY 26 5218-40-FLY 26 5218-40-FLY 26 5218-40-FLY 26 5218-40-FLY 26 5219-03 25 5220-13-BLK 45 <		
5217-05-RED 26 5217-05-YEL 26 5217-072 25 5217-15-ABK 17 5217-20-FLY 48 5217-21-FOR 48 5217-30 26 5217-40-FLY 25 5217-40-FL 25 5217-40-YEL 25 5217-50-XXX 25 5218-02-FLY 26 5218-02-FLY 26 5218-02-FLY 26 5218-02-FL 26 5218-40-FLY 26		
5217-05-YEL 26 5217-072 25 5217-15-ABK 17 5217-20-FLY 48 5217-21-FOR 48 5217-30 26 5217-40-FLY 25 5217-40-FLY 25 5217-50-XXX 25 5218-02-FLY 26 5218-02-FLY 26 5218-02-FLY 26 5218-02-FLY 26 5218-02-FLY 26 5218-02-FLY 26 5218-02-FL 26 5218-02-FL 26 5218-02-FL 26 5218-02-FL 26 5218-02-FL 26 5218-40-FLY 26 5218-40-FLY 26 5218-40-FL 26 5219-03 25 5220-1		
5217-072 25 5217-15-ABK 17 5217-20-FLY 48 5217-21-FOR 48 5217-30 26 5217-40-FLY 25 5217-40-FL 25 5217-40-YEL 25 5217-50-XXX 25 5218-02-FLY 26 5218-02-FDR 26 5218-02-FLY 26 5218-02-FED 26		
5217-20-FLY 48 5217-21-FOR 48 5217-30 26 5217-40-FLY 25 5217-40-YEL 25 5217-50-XXX 25 5218-02-FLY 26 5218-02-FOR 26 5218-02-RED 26 5218-02-YEL 26 5218-02-YEL 26 5218-40-RED 26 5218-40-FLY 26 5218-40-FLY 26 5218-40-FL 26 5220-13-BLK 45 5300-11 47 5300-12 47		
5217-21-FOR 48 5217-30 26 5217-40-FLY 25 5217-40-YEL 25 5217-40-YEL 25 5217-50-XXX 25 5218-02-FLY 26 5218-02-FOR 26 5218-02-FED 26 5218-02-FED 26 5218-02-YEL 26 5218-02-YEL 26 5218-15-ABK 26 5218-40-FLY 26 5218-40-FL 26 5220-13-BLK 45 5300-11 47 5301-21-BLK 46 5301-21-BLK 46 5301-22-BLK 46 <tr< td=""><td>5217-15-ABK</td><td></td></tr<>	5217-15-ABK	
5217-30 26 5217-40-FLY 25 5217-40-RED 25 5217-40-YEL 25 5217-50-XXX 25 5218-02-FLY 26 5218-02-FOR 26 5218-02-RED 26 5218-02-YEL 26 5218-02-YEL 26 5218-40-FLY 26 5218-40-FLY 26 5218-40-YEL 26 5220-13-0RG 45 5301-21-BLK 46 5301-21-BLK 46	5217-20-FLY	48
5217-40-FLY 25 5217-40-RED 25 5217-40-YEL 25 5217-50-XXX 25 5218-02-FLY 26 5218-02-FOR 26 5218-02-RED 26 5218-02-YEL 26 5218-02-YEL 26 5218-40-FLY 26 5218-40-FLY 26 5218-40-YEL 26 5218-40-YEL 26 5219-03 25 5219-03 25 5220-13-BLK 45 5220-13-BLK 45 5300-11 47 5300-12 47 5301-21-BLK 46 5301-21-BLK 46 5301-25-BLK 46 5301-31-BLK 45 5302-13-BLK 44 5302-13-BLK 44 5321-16-BLK 45 5321-17-ORG 44 5401-21-BLK 46 5401-21-BLK 46 5321-17-ORG 44 5401-21-BLK 46		
5217-40-RED 25 5217-40-YEL 25 5217-50-XXX 25 5218-02-FLY 26 5218-02-FOR 26 5218-02-RED 26 5218-02-YEL 26 5218-02-YEL 26 5218-40-FLY 26 5218-40-FLY 26 5218-40-YEL 26 5218-40-YEL 26 5219-03 25 5220-13-BLK 45 5220-13-BLK 45 5300-11 47 5301-21-BLK 46 5301-21-BLK 46 5301-24-BLK 46 5301-31-BLK 45 5301-31-BLK 45 5302-13-BLK 44 5302-13-BLK 44 5321-16-BLK 45 5321-17-ORG 44 5401-21-BLK 46 5401-21-BLK 46		
5217-40-YEL 25 5217-50-XXX 25 5218-02-FLY 26 5218-02-FOR 26 5218-02-RED 26 5218-02-YEL 26 5218-02-YEL 26 5218-40-FLY 26 5218-40-FLY 26 5218-40-YEL 26 5220-13-BLK 45 5301-13-BLK 46 5301-21-BLK 46 5301-21-BLK 44 5301-21-BLK 44 5302-13-BLK 44 5321-16-BLK 45 </td <td></td> <td></td>		
5217-50-XXX 25 5218-02-FLY 26 5218-02-FOR 26 5218-02-RED 26 5218-02-YEL 26 5218-15-ABK 26 5218-40-FLY 26 5218-40-FL 26 5218-40-YEL 26 5219-03 25 5219-05 25 5220-13-BLK 45 5220-13-ORG 45 5300-11 47 5301-21-BLK 46 5301-21-BLK 46 5301-24-BLK 46 5301-31-BLK 45 5302-13-BLK 44 5302-13-BLK 44 5311-21-ORG 46 5321-16-BLK 45 5321-17-ORG 44 5401-21-BLK 46 5401-21-BLK 46		
5218-02-FLY 26 5218-02-FOR 26 5218-02-RED 26 5218-02-YEL 26 5218-15-ABK 26 5218-40-FLY 26 5218-40-YEL 26 5218-40-YEL 26 5219-03 25 5219-05 25 5220-13-BLK 45 5220-13-ORG 45 5300-11 47 5301-21-BLK 46 5301-21-BLK 46 5301-24-BLK 46 5301-31-BLK 45 5301-31-ORG 45 5302-13-BLK 44 5302-13-BLK 44 5321-16-BLK 45 5321-17-ORG 44 5401-21-BLK 46 5401-21-BLK 46		
5218-02-FOR 26 5218-02-RED 26 5218-02-YEL 26 5218-15-ABK 26 5218-40-FLY 26 5218-40-YEL 26 5218-40-YEL 26 5219-03 25 5219-05 25 5220-13-BLK 45 5220-13-ORG 45 5300-11 47 5301-21-BLK 46 5301-21-BLK 46 5301-24-BLK 46 5301-31-BLK 45 5302-13-BLK 44 5302-13-BLK 44 5311-21-ORG 46 5321-16-BLK 45 5321-17-ORG 44 5401-21-BLK 46 5401-21-BLK 46		
5218-02-YEL 26 5218-15-ABK 26 5218-40-FLY 26 5218-40-RED 26 5218-40-YEL 26 5219-03 25 5219-05 25 5220-13-BLK 45 5220-13-ORG 45 5300-11 47 5301-21-BLK 46 5301-21-ORG 46 5301-25-BLK 46 5301-31-BLK 45 5302-13-BLK 44 5302-13-ORG 44 5311-21-ORG 46 5321-16-BLK 45 5321-17-ORG 44 5401-21-BLK 46 5401-21-BLK 46		
5218-15-ABK 26 5218-40-FLY 26 5218-40-RED 26 5218-40-YEL 26 5219-03 25 5219-05 25 5220-13-BLK 45 5220-13-ORG 45 5300-11 47 5301-21-BLK 46 5301-21-BLK 46 5301-24-BLK 46 5301-25-BLK 46 5301-31-BLK 45 5302-13-BLK 44 5302-13-ORG 44 5311-21-ORG 46 5321-16-BLK 45 5321-17-ORG 44 5401-21-BLK 46 5401-21-BLK 46	5218-02-RED	26
5218-40-FLY 26 5218-40-RED 26 5218-40-YEL 26 5219-03 25 5219-05 25 5220-13-BLK 45 5220-13-ORG 45 5300-11 47 5301-21-BLK 46 5301-21-ORG 46 5301-24-BLK 46 5301-25-BLK 45 5301-31-BLK 45 5302-13-BLK 44 5302-13-ORG 44 5311-21-ORG 46 5321-16-BLK 45 5321-17-ORG 44 5401-21-BLK 46 5402-13-BLK 44	5218-02-YEL	26
5218-40-RED 26 5218-40-YEL 26 5219-03 25 5219-05 25 5220-13-BLK 45 5220-13-ORG 45 5300-11 47 5301-21-BLK 46 5301-21-ORG 46 5301-24-BLK 46 5301-25-BLK 46 5301-31-BLK 45 5302-13-BLK 44 5302-13-ORG 44 5311-21-ORG 46 5321-16-BLK 45 5321-17-ORG 44 5401-21-BLK 46 5402-13-BLK 44	5218-15-ABK	26
5218-40-YEL 26 5219-03 25 5219-05 25 5220-13-BLK 45 5220-13-ORG 45 5300-11 47 5301-21-BLK 46 5301-21-ORG 46 5301-24-BLK 46 5301-25-BLK 46 5301-31-BLK 45 5302-13-BLK 44 5302-13-ORG 44 5311-21-ORG 46 5321-16-BLK 45 5321-17-ORG 44 5401-21-BLK 46 5402-13-BLK 44		26
5219-03 25 5219-05 25 5220-13-BLK 45 5220-13-ORG 45 5300-11 47 5301-21-BLK 46 5301-21-ORG 46 5301-24-BLK 46 5301-25-BLK 46 5301-31-BLK 45 5302-13-BLK 44 5302-13-ORG 44 5311-21-ORG 46 5321-16-BLK 45 5321-17-ORG 44 5401-21-BLK 46 5402-13-BLK 44		
5219-05 25 5220-13-BLK 45 5220-13-ORG 45 5300-11 47 5300-12 47 5301-21-BLK 46 5301-21-ORG 46 5301-24-BLK 46 5301-25-BLK 46 5301-31-BLK 45 5302-13-BLK 44 5302-13-ORG 45 5311-21-ORG 46 5321-16-BLK 45 5321-17-ORG 46 5321-17-ORG 44 5401-21-BLK 46 5402-13-BLK 44		
5220-13-BLK 45 5220-13-ORG 45 5300-11 47 5301-21-BLK 46 5301-21-ORG 46 5301-24-BLK 46 5301-25-BLK 46 5301-31-BLK 45 5302-13-BLK 44 5302-13-ORG 44 5311-21-ORG 46 5321-16-BLK 45 5321-17-ORG 44 5401-21-BLK 46 5402-13-BLK 44		
5220-13-ORG 45 5300-11 47 5300-12 47 5301-21-BLK 46 5301-24-BLK 46 5301-25-BLK 46 5301-31-BLK 45 5302-13-BLK 44 5302-13-ORG 44 5311-21-ORG 46 5321-16-BLK 45 5321-17-ORG 44 5401-21-BLK 46 5402-13-BLK 44		
5300-11 47 5300-12 47 5301-21-BLK 46 5301-24-BLK 46 5301-25-BLK 46 5301-31-BLK 45 5302-13-BLK 44 5302-13-ORG 44 5311-21-ORG 46 5321-16-BLK 45 5321-17-ORG 44 5401-21-BLK 46 5402-13-BLK 44		
5300-12 47 5301-21-BLK 46 5301-21-ORG 46 5301-24-BLK 46 5301-25-BLK 46 5301-31-BLK 45 5302-13-BLK 44 5302-13-ORG 44 5311-21-ORG 46 5321-16-BLK 45 5321-17-ORG 44 5401-21-BLK 46 5402-13-BLK 44		
5301-21-ORG 46 5301-24-BLK 46 5301-25-BLK 46 5301-31-BLK 45 5301-31-ORG 45 5302-13-BLK 44 5302-13-ORG 44 5311-21-ORG 46 5321-16-BLK 45 5321-17-ORG 44 5401-21-BLK 46 5402-13-BLK 44		47
5301-24-BLK 46 5301-25-BLK 46 5301-31-BLK 45 5302-13-BLK 44 5302-13-ORG 44 5311-21-ORG 46 5321-16-BLK 45 5321-17-ORG 44 5401-21-BLK 46 5402-13-BLK 44	5301-21-BLK	46
5301-25-BLK 46 5301-31-BLK 45 5301-31-ORG 45 5302-13-BLK 44 5302-13-ORG 44 5311-21-ORG 46 5321-16-BLK 45 5321-17-ORG 44 5401-21-BLK 46 5402-13-BLK 44	5301-21-ORG	46
5301-31-BLK 45 5301-31-ORG 45 5302-13-BLK 44 5302-13-ORG 44 5311-21-ORG 46 5321-16-BLK 45 5321-17-ORG 44 5401-21-BLK 46 5402-13-BLK 44		
5301-31-ORG 45 5302-13-BLK 44 5302-13-ORG 44 5311-21-ORG 46 5321-16-BLK 45 5321-17-ORG 44 5401-21-BLK 46 5402-13-BLK 44		
5302-13-BLK 44 5302-13-ORG 44 5311-21-ORG 46 5321-16-BLK 45 5321-17-ORG 44 5401-21-BLK 46 5402-13-BLK 44		
5302-13-ORG 44 5311-21-ORG 46 5321-16-BLK 45 5321-17-ORG 44 5401-21-BLK 46 5402-13-BLK 44		
5311-21-ORG 46 5321-16-BLK 45 5321-17-ORG 44 5401-21-BLK 46 5402-13-BLK 44		
5321-16-BLK 45 5321-17-ORG 44 5401-21-BLK 46 5402-13-BLK 44		
5401-21-BLK 46 5402-13-BLK 44		
5402-13-BLK 44	5321-17-ORG	44
	5402-13-BLK	44 44

PART NUMBER	PAGE	PART NUMBER	PAGE
	PART.		
The state of the s		011	
When the same		* //	九二
SHOW THE RESERVE THE		May 1	
+ 6	Q	W.E.	
	A Second		34
Carlo San		1 to at	1
ID-10-SOLD	100		

acil in		1 The late	1
FF00 064 40	4.4	F700 24	10
5500-064-40	14	5700-21	18
5501-11	20	5720-10	19 14
5500-21	20 19	5801-052-40 5801-10	21
5500-23 5500-30	20	5802-10	18
5500-50	20	5802-10	18
5503-30	19	5813-10	21
5512-11	19	5901-00-FLY	24
5512-11 5512-13-FLY-GM	10	5902-00-FLY	24
5512-14-FOR-GT	10	5910-01-ARD	33
5520-11	19	5910-02-ARD	33
5520-21	19	5910-05	34
5520-30	19	5910-06	34
5521-11	19	5910-10	34
5523-30	20	5910-24	33
5527-10	20	6000-001	72
5527-11	20	6000-002	72
5527-13	20	6000-012	72
5527-15	20	6000-014	72
5527-16	20	6000-016	72
5527-17	20	6000-018	72
5527-20	20	6000-024	72
5527-22	20	6000-032	72
5527-30	20	6000-120	72
5530-10	22	6000-160	72
5530-20	22	6000-240	72
5530-30	22	6001-06	72
5531-10	22	6001-12	72
5531-20	22	6001-FR	72
5531-30	22	6001-OR	72
5540-10	21	6020-01	36
5540-20	21	6020-02	36
5540-30	21	6200-10-FOR	32
5541-10	21	6200-11-FOR	32
5541-20	21	6341-00	31
5541-30	21	6341-11	31
5561-20	47	6400-00	31
5600-10	21	6400-10	31
5610-00	47	6401-00-YEL	17
5610-01	47	6402-02-FLB	28
5610-11	47	6402-02-FOB	28
5610-12	47	6402-02-YLB	28
5610-15	46	6402-03-FLB	28
5631-10	22	6402-03-FOB	28
5631-20	22	6402-03-YLB	28
5631-30	22	6402-05-FOB	29
5700-10	19	6402-05-YLB	29

6402-06-FLB

PART NUMBER	PAGE	PART NUMBER	PAGE
6402-06-FOB	29	6704-001	15
6402-06-YLB	29	6704-002	15
6402-10-FLB	29	6704-003	15
6402-10-FOB	29	6704-004	15
6402-10-YLB	29	6704-10	15
6402-20-FLB	28	6705-10	17
6402-20-FOB	28	6705-20	17
6402-20-YLB	28	7301-30	49
6405-01-FLY	32	7301-40	49
6405-01-FOR	32	7301-50	49
6405-10-FOR	32	7304-01 7321-050	48 48
6405-11-FLY 6405-11-FOR	32 32	7321-030	40 49
6405-12-FOR	32	7321-40	49
6405-13-FLY	32	7321-50	49
6406-00	30	7341-40	49
6410-00	31	7341-41	49
6410-018	31	7341-45	49
6411-00	36	7341-51	49
6411-02-BLK	36	7341-52	49
6411-03-BLK	36	7341-55	49
6411-04-BLK	36	7341-56	49
6416-00	36	8010-10-BLU	72
6422-02-FOB	28	8025-00-ORG	71
6422-02-YLB	28	8030-00-CABLU	54
6422-20-YLB	28	8046-10-BLU	12
6440-00-FOR 6450-00-BLK	30 33	8046-20-ORG 8046-30-ORG	67 67
6455-00	31	8063-42-FLY	65
6600-01	35	8063-42-FOR	65
6600-02	35	8063-46-FLY	65
6600-03	35	8063-46-FOR	65
6600-04	35	8063-50-FLY	65
6600-05	35	8063-50-FOR	65
6600-10	34	8063-54-FLY	65
6601-01	36	8063-54-FOR	65
6601-02	36	8063-58-FLY	65
6601-03	36	8063-58-FOR	65
6601-04	36	8063-62-FLY	65 65
6602-01	36	8063-62-FOR 8063-66-FLY	65 65
6602-02 6602-03	36 36	8063-66-FOR	65
6603-00	35	8068-42-FLY	64
6603-00-005-TMB	35	8068-42-FOR	64
6603-00-050	35	8068-46-FLY	64
6603-01	35	8068-46-FOR	64
6603-01-051	35	8068-50-FLY	64
6603-03	36	8068-50-FOR	64
6603-05	35	8068-54-FLY	64
6603-06	35	8068-54-FOR	64
6703-001	15	8068-58-FLY	64
6703-002	16	8068-58-FOR	64
6703-003	16	8068-62-FLY	64
6703-005	16	8068-62-FOR	64
6703-007	16 16	8068-66-FLY 8068-66-FOR	64 64
6703-008 6703-011	16 15	8069-42-FLY	65
6703-011	16	8069-42-FOR	65
6703-013	16	8069-46-FLY	65
6703-014	16	8069-46-FOR	65
6703-015	15	8069-50-FLY	65
6703-10	16	8069-50-FOR	65
6703-11	16	8069-54-FLY	65
6703-20	16	8069-54-FOR	65
		1	

5402-13-ORG 5420-13-BLK

5420-13-ORG

44

45

45

5700-20



2019 INDEX BY PART NUMBER

PART NUMBER	PAGE
8069-58-FLY	65
8069-58-FOR	65
8069-62-FLY	65
8069-62-FOR	65
8069-66-FLY	65
8069-66-FOR	65
8070-00-ORG	70
8071-00-ORG	70
8080-00-ORG	70
8081-00-ORG	70
8082-00-ORG	70
8082-01-ORG	16
8090-20-ORG 8091-20-ORG	69 69
8092-20-ORG	69
8093-00-ORG	69
8094-00-ORG	69
8095-20-ORG	66
8096-20-ORG	69
8098-00-ORG	69
8098-10-ORG	69
8100-20-ORG	69
8101-20-ORG	69
8102-00-ORG	69
8102-01-ORG	69
8103-20-ORG	69
8104-20-ORG	69
8106-10-ORG	66
8106-20-ORG	66
8120-00-ORG	69
8120-30-ORG 8120-40-ORG	70 70
8121-00-ORG	69
8123-00-ORG	69
8125-11-ORG	70
8125-50-ORG	70
8125-60-FOR	66
8130-00-ORG	70
8134-00-ORG	70
8142-01-ORG	66
8143-21-YEL	66
8143-22-FLY	66
8143-40-FLY	66
8150-20-ORG	67
8151-02-FLY	67
8153-10-ORG	67
8154-00-ORG 8154-10-ORG	67
8154-10-0KG 8154-11-0RG	67 67
8154-11-0RG 8154-12-0RG	67
8157-01-ORG	68
8160-00-ORG	68
8160-20-BLK	68
8162-00-ORG	67
8162-20-BLK	68
8166-01-ORG	68
8170-00-ORG	68
8180-20-ORG	68
8260-46-FLY	63
8260-46-FOR	63
8260-50-FLY	63
8260-50-FOR	63
8260-54-FLY	63
8260-54-FOR	63

PART NUMBER	PAGE	PART NUMBER	PAGE
8260-58-FLY	63	8365-46-FOR	62
8260-58-FOR	63	8365-50-FLY	62
8260-62-FLY	63	8365-50-FOR	62
8260-62-FOR	63	8365-54-FLY	62
8260-66-FLY	63	8365-54-FOR	62
8260-66-FOR	63	8365-58-FLY	62
8261-J-FLY	63	8365-58-FOR	62
8261-J-FOR	63	8365-62-FLY	62
8261-L-FLY	63	8365-62-FOR	62
8261-L-FOR	63	8365-66-FLY	62
8261-M-FLY	63	8365-66-FOR	62
8261-M-FOR	63	9006-00	52
8261-S-FLY	63	9006-01	52
8261-S-FOR	63	9060-14	71
8261-XL-FLY	63	9068-02	72
8261-XL-FOR	63	9068-03	72
8261-XS-FLY	63	9500-01	72
8261-XS-FOR	63	9500-02	72
8261-XXL-FLY	63	9500-13	72
8261-XXL-FOR	63	9500-17	72
8261-XXXL-FLY	63	24750-CS	71
8261-XXXL-FOR	63	70014-6	48
8265-42-FLY	62	70014-7	48
8265-42-FOR	62	90004	50
8265-46-FLY	62	90009	50
8265-46-FOR	62	90014	50
8265-50-FLY	62	90022	50
8265-50-FOR	62	90024	50
8265-54-FLY	62	90026	50
8265-54-FOR	62	90180	53
8265-58-FLY	62	90181	53
8265-58-FOR	62	90182	53
8265-62-FLY	62	90520	53
8265-62-FOR	62	90550	42
8265-66-FLY	62	90550-S	43
8265-66-FOR	62	90551	42
8290-50-FLY	64	90553	42
8290-50-FOR	64	90557-050	42
8290-54-FLY	64	90558	42
8290-54-FOR	64	90558-050	42
8290-58-FLY	64	90558-052	42
8290-58-FOR	64	90560	42



8290-62-FLY	64	90582	44
8290-62-FOR	64	91014	48
8365-42-FLY	62	91100	49
8365-42-FOR	62	91133	48
8365-46-FLY	62	91162	49

PART NUMBER	PAGE
91163	
91255	49 48
91253	48
91256	48
91275	48
91402	68
91402	
91410	68 68
91415	53
91415	68
91416	68
91417	68
91535	48
91601	23
91605	23
91641	23
92001	51
92002	51
92021	51
92022	51
92026	51
92027	51
92031	51
92032	51
92041	51
92042	51
92043	51
92046	51
92047	51
92048	51
98010	50
98011	50
98012	50
98013	50
98014	50
98015	50
98016	50
98017	50
98020	50
98021	50
98023	50
98024	50
98025	50
98026	50
99000	55
99001 99002	55 55
99002	55
99003	55 55
99004	55 55
99043	55 55
99051	55
99052	55
99053	55
99060	54
99061	54
99062	54
99063	54
99064	54
99065	54
99066	54
99067	54
99068	54
99069	54
	- •

99070	54
99071	55
99072	55
99079	55
99080	55
99081	55
241000-CS	71
241250-CS	71
241500-CS	71
242000-CS	71
242500-CS	71
25456855	72
A452	37
A455	37
A456	37
A458	37
AL24A	56
AL24M	56
AL24M-2	56
AL32A	56
ATI010972-50	60
ATI010983	60
ATI010987-25	60
ATI991320-02	59
ATI991320-09	59
ATI991326-02	59
ATI991326-09	59
ATI991340-02	59
ATI991340-09	59
ATI991346-02	59
ATI991346-09	59
ATI991360-02	60
ATI991364-02	60
ATI991370-02	59
ATI991370-02 ATI991370-09	59
ATI991376-02	59
ATI991376-02 ATI991376-09	59
ATI991604	60
AT1993600-02	58
ATI993600-02 ATI993600-09	58
ATI993640-09	58
ATI994000-02	58
ATI994000-02 ATI994000-09	58
D11145	23
DE-50	57
DET-2	57
FPT144-BLK	37
FPT146-BLK	37
FPT247-BLK GEOPRISM	37
ML-1	30 51
ML-1-050	
	51
ML-1M	51
RT481W-BLK	37
RT481WON-BLK	37
RT482W-BLK	37
RT482WON-BLK	37
RT484W-BLK	37
RT484WON-BLK	37

PART NUMBER

PAGE





www.surveying.com



Scan with your smart device to view the mobile version of this catalog